### **REPORT NO. 111-KAR-10-004**

### SAFETY COMPLIANCE TESTING FOR FMVSS 111

REARVIEW MIRRORS (Other Than School Buses)

2010 HONDA ODYSSEY LX

5-DOOR MPV

NHTSA NO: CA5305

PREPARED BY:
KARCO ENGINEERING LLC.
9270 HOLLY ROAD
ADELANTO, CALIFORNIA 92301



**JULY 14, 2010** 

**FINAL REPORT** 

PREPARED FOR:
U.S. DEPARTMENT OF TRANSPORTATION
NATIONAL HIGHWAY TRAFFIC SAFETY ADMINISTRATION
ENFORCEMENT
OFFICE OF VEHICLE SAFETY COMPLIANCE
MAIL CODE: NVS-221
1200 NEW JERSY AVE SE, ROOM W43-498
WASHINGTON, D.C. 20590

This final test report was prepared for the U.S. Department of Transportation, National Highway Traffic Safety Administration, under Contract DTNH22-06-C-00034.

This publication is distributed by the U.S. Department of Transportation, National Highway Traffic Safety Administration in the interest of information exchange. The opinions, findings and conclusions expressed in this publication are those of the author(s) and not necessarily those of the Department of Transportation or the National Highway Traffic Safety Administration. The United States Government assumes no liability for its contents or use thereof. If trade or manufacturers' names or products are mentioned, it is only because they are considered essential to the object of the publication and should not be construed as an endorsement. The United States Government does not endorse products or manufacturers.

Prepared by:	Mr. Jonathan F. Williams, Test Engineer KARCO Engineering, LLC.	Date:	AUGUST 03, 2010
Reviewed by:	Ms. Angie Valenzuela, Quality Assurance Manage KARCO Engineering, LLC.	Date:	AUGUST 03, 2010
Reviewed by:	Mr. Michael L. Dunlap, Director of Operations KARCO Engineering, LLC.	Date:	AUGUST 03, 2010
Approved by:	Mr. Frank D. Richardson, Program Manager KARCO Engineering, LLC.	Date:	AUGUST 03, 2010
FINAL REPORT	ACCEPTED BY:		
Accepted By:	Jan		
Acceptance Date:	8/9/10		

16	echnicai Report Documentatio	on Page		
1. Report No. 111-KAR-10-004	2. Government Accession No.	3. Recipient's Catal	og No.	
Title and Subtitle     Final Report of FMVSS 111 Complia     Testing of 2010 Honda Odyssey LX	5. Report Date AUGUST 03, 2010			
NHTSA NO: CA5305	. o 200. iiii v	6. Performing Organi KAR	zation Code	
7. Author(s) Mr. Jonathan F. Williams Mr. Frank D. Richardson	, Test Engineer, KARCO , Program Manager, KARCO	8. Performing Organi P30011-03	zation Report No.	
Performing Organization Name and Addre     KARCO Engineering LLC.	ess	10. Work unit No.		
9270 Holly Road Adelanto, California 92301		11. Contract or Grad DTNH22-06-C-		
12. Sponsoring Agency Name and Address U.S. Department of Transportation	injetration	13. Type of report ar Final Report-	nd Period Covered	
National Highway Traffic Safety Administration Enforcement Office of Vehicle Safety Compliance Mail Code: NVS-221 1200 New Jersey Ave SE, Room W43-410 Washington, DC 20590		14. Sponsoring Agency Code NVS 221		
15. Supplementary Notes				
16. Abstract				
Compliance tests were conducted on t 2010 in accordance with the specificat the determination of FMVSS 111 compl	ions of the Office of Vehicle Safety Co	ompliance Test Proc		
17. Key Words		18. Distribution State	ement rt are available from:	
Compliance Testing	National Highway Traffic Safety Admin.			
Safety Engineering	Technical Information Services (TIS) Mail Code: NVS-221			
FMVSS 111		1200 New Jersey Ave SE, Room W43-410 Washington, DC 20590		
19. Security Classification (of this report)	20. Security Classification (of this page)	21. No. of Pages	22. Price	

Form DOT F1700.7 (8-72)

66

### TABLE OF CONTENTS

Section	<u>1</u>	<u>Page</u>
1	Purpose of Compliance Test	1
2	Compliance Test Procedure and Data Summary	2
3	Test Data	5
Appen	dix	
A	— Photographs	А
В	Data Plots	В
С	Test Equipment List and Calibration Information	C
_		
D	Eyelipse Locations Supplied by Manufacturer	D
	LIST OF PHOTOGRAPHS	
<u>Figure</u>		<u>Page</u>
1	Left Front ¾ View	A-1
2	Left Side View	A-2
3	Right Rear ¾ View	A-3
4	Right Side View	A-4
5	Manufacturer's Label	A-5
6	Tire Placard	A-6
7	Driver Side Rearview Mirror and Mounting	A-7
8	Passenger Side Rearview Mirror and Mounting	A-8
9	Inside Rearview Mirror and Mounting	A-9
10	Test Set-up	A-10
11	Camera Set-up for Photographing Reference Board	A-11
12	Overall Set-up and Instrumentation for Mirror Break-Away Test	A-12
13	Close-Up of Mirror Break-Away Test	A-13
14	Reflection Test Set-up	A-14
15	Mirror Set-up for Area Measurement	A-15
16	Left Eye Field of View Test (Inside Mirror)	A-16
17	Reference Board for Inside Mirror, Left Eye (From Rear of Vehicle)	A-17
18	Right Eye Field of View Test (Inside Mirror)	A-18
19	Reference Board for Inside Mirror, Right Eye (From Rear of Vehicle)	A-19
20	Left Eye Field of View Test (Driver Side Mirror)	A-20
21	Right Eye Field of View Test (Driver Side Mirror)	A-21
22	Reference Board for Driver Side Mirror (From Rear of Vehicle)	A-22

### LIST OF DATA PLOTS

<u>Plot</u>		<u>Page</u>
1	Test No. 1 - Force vs. Displacement 0°/90	B-1
2	Test No. 1 - Displacement vs. Time 0°/90°	B-1
3	Test No. 2 - Force vs. Displacement 45°/90	B-2
4	Test No. 2 - Displacement vs. Time 45°/90°	B-2
5	Test No. 3 - Force vs. Displacement -45°/90°	B-3
6	Test No. 3 - Displacement vs. Time -45°/90°	B-3
7	Test No. 4 - Force vs. Displacement -45°/45°	B-4
8	Test No. 4 - Displacement vs. Time -45°/45°	B-4
9	Test No. 5 - Force vs. Displacement 45°/45°	B-5
10	Test No. 5 - Displacement vs. Time 45°/45°	B-5
11	Test No. 6 - Force vs. Displacement 45°/-45°	B-6
12	Test No. 6 - Displacement vs. Time 45°/-45°	B-6
13	Test No. 7 - Force vs. Displacement -45°/-45°	B-7
14	Test No. 7 - Displacement vs. Time -45°/-45°	B-7

### 1. PURPOSE OF COMPLIANCE TEST

Tests were conducted on a 2010 Honda Odyssey LX 5-Door MPV, manufactured by Honda Mfg. of Alabama, L.L.C., to determine compliance with FMVSS 111, "Rearview Mirrors (Other than School Buses)". The purpose of this standard is to reduce the number of deaths and injuries that occur when the driver of a motor vehicle does not have a clear and reasonably unobstructed view to the rear.

All tests were conducted based on the current National Highway Traffic Safety Administration (NHTSA), Office of Vehicle Safety Compliance (OVSC) Laboratory Procedures, TP111V-00, dated October 28, 1999, and corresponding KARCO Engineering test procedure KTP-111, dated April 18, 2001. Detailed procedures for receiving, inspecting, testing and reporting of test results are described in the test procedures and are not repeated in this report.

This report is organized in sections containing pertinent test information and data tables as follows:

Section 1 Purpose of Compliance Test

Section 2 Compliance Test Procedure and Data Summary

Section 3 Test Results

Appendix A Photographs

Appendix B Data Plots

Appendix C Test Equipment List and Calibration Information

Appendix D Eylipsipe Location Supplied By Manufacturer

#### 2. COMPLIANCE TEST PROCEDURE AND DATA SUMMARY

A 2010 Honda Odyssey LX 5-Door MPV was subjected to FMVSS 111 compliance testing. The tests were conducted at KARCO Engineering LLC. in Adelanto, California on July 8, 2010 through July 14, 2010. Summary data is shown on page 24, Data Sheet No. 8. The following tests were performed:

- Inspection
- Mounting Adequacy Test
- Field-of-View Test, Inside Rearview Mirror
- Field-of-View Test, Driver's Side Outside Mirror
- Reflectance Test
- Breakaway Test
- Unit Magnification and Convex Mirror Tests

The tests were conducted per the FMVSS 111 test procedure. The significant aspects of the test procedure are described in the following paragraphs.

### A. INSPECTION

Inspect the installation of the inside and outside rearview mirrors.

#### B. MOUNTING ADEQUACY TEST – ALL REARVIEW MIRRORS

### B.1 INSIDE MIRROR (S5.1.2)

Determine that the mirror is securely mounted and determine the positive and negative angles of adjustment for both the vertical and horizontal directions.

### **B.2 OUTSIDE MIRROR(S) (\$5.2.2 and \$5.3)**

Determine that the mirror(s) is (are) securely mounted. Determine that the driver's side mirror can be tilted in both horizontal and vertical directions from the driver's seated position. Determine that the passenger's side mirror is capable of adjustment by tilting in both the horizontal and vertical directions. Determine the positive and negative angles of adjustment for both horizontal and vertical directions for all outside mirrors. Determine that all outside mirrors are free of sharp points or edges that could contribute to pedestrian injury.

### C. FIELD-OF-VIEW TEST – INSIDE REARVIEW MIRROR

### C.1 REQUIREMENTS (S5.1.1)

The mirror shall provide a field of view with an included horizontal angle measured from the projected eye point of at least 20 degrees, and sufficient vertical angle to provide a view of a level road surface extending to the horizon beginning at a point not greater than 61m (200 feet) to the rear of the vehicle when the vehicle is occupied by the driver and four passengers or the designated occupant capacity, if less. The line of sight may be partially obscured by seated occupants or by head restraints.

Each car whose inside mirror does not meet the field of view requirements of S5.1.1 shall have an outside mirror of unit magnification or a convex mirror installed on the passenger's side. (S5.3)

### D. FIELD-OF-VIEW TEST, DRIVER'S SIDE OUTSIDE REARVIEW MIRROR

### D.1 REQUIREMENTS (S5.2)

Each passenger car shall have an outside mirror of unit magnification. The mirror shall provide the driver a view of a level road surface extending to the horizon from a line, perpendicular to a longitudinal plane tangent to the driver's side of the vehicle at the widest point, extending 2.4 meters (8 feet) out from the tangent plane 10.7 meters (35 feet) behind the driver's eyes, with the seat in the rearmost position. The line of sight may be partially obscured by rear body or fender contours. (\$5.2.1)

Neither the mirror nor the mounting shall protrude farther than the widest part of the vehicle body except to the extent necessary to produce a field of view meeting or exceeding the requirements of S5.2.1. The mirror shall not be obscured by the un-wiped portion of the windshield. (S5.2.2)

#### E. REFLECTANCE TEST – ALL MIRRORS

### E.1 REQUIREMENT (S11)

All single reflectance mirrors shall have an average reflectance of at least 35 percent. If a mirror is capable of multiple reflectance levels, the minimum reflectance level in the day mode shall be at least 35 percent and the minimum reflectance level in the night mode shall be at least 4 percent. The average reflectance of any mirror required by this standard shall be determined in accordance with SAE Recommended Practice J964, OCT 84.

#### F. BREAKAWAY TEST – INSIDE REARVIEW MIRROR

### F.1 REQUIREMENTS (S5.1.2)

If the mirror is in the head impact area, the mounting shall deflect, collapse, or break away without leaving sharp edges when the reflective surface of the mirror is subjected to a force of 400 N (90 lb) in any forward direction that is not more than 45 degrees from the longitudinal direction.

### G. UNIT MAGNIFICATION AND CONVEX MIRROR TESTS

### G.1 REQUIREMENTS FOR PASSENGER CARS (S5.3 and S5.4)

The driver's side rearview mirror and the inside rearview mirror shall be unit magnification. If the field-of-view requirements are not met with the inside rearview mirror then the passenger's side rearview mirror is required. It can be either unit magnification or convex.

If the passenger's side mirror is convex, the average radius of curvature shall be not less than 889 mm (35 inches) and not more than 1651 millimeters (65 inches) and shall not deviate from the average by more than plus or minus 12.5 percent. The convex mirror shall have permanently and indelibly marked at the lower edge of the mirror's reflective surface in letters not less than 4.8 mm (3/16 inch) nor more than 6.4 mm (0.25 inch) high the words, "Objects in Mirror Are Closer Than They Appear."

### 3. TEST DATA

The results of FMVSS 111 compliance tests that were conducted on the 2010 Honda Odyssey LX 5-Door MPV on July 8, 2010 through July 14, 2010 to determine compliance with FMVSS 111, "Rearview Mirrors (other than School Buses)" are presented in this section.

## DATA SHEET NO. 1 VEHICLE INSPECTION AND IDENTIFICATION

### TEST VEHICLE INFORMATION AND OPTIONS

NHTSA No.	CA5305
Make	Honda
Model	Odyssey LX
Body Style	5 Door MPV
Vin No.	5FNRL3H21AB039382
Color	Silver
Delivery Date	6/25/2010
Odometer (Miles)	263
Dealer	Cleo Bay Honda
Transmission	Auto
Final Drive	Front
Type/No. Cyl.	V6
Engine Disp. (L)	3.5
Engine Placement	Transverse
Tire Press./ Max (Front)	300 kPa
Tire Press./ Max (Rear)	300 kPa
Recommended Tire Size	P235/65R16
Tire Size on vehicle	P235/65R16
Air Conditioning	Yes
Disc Brakes (Front)	Yes
Disc Brakes (Rear)	Yes

Anti-Lock Brakes	Yes
All Wheel Drive	No
Power Steering	Yes
Driver Front Airbag	Yes
Driver Side Airbag	Yes
Driver Head Airbag	No
Driver Curtain Airbag	Yes
Pass. Airbag	Yes
Pass. Side Airbag	Yes
Pass. Head Airbag	No
Pass. Curtain Airbag	Yes
Pre-Tensioners	Yes
Load Limiters	Yes
Bucket Seats	Yes
Cold Tire Press. (Front)	230 kPa
Cold Tire Press. (Rear)	240 kPa
Tilt Steering	Yes
Automatic Door Locks	Yes
Power Windows	Yes
Power Seats	No
Other	NA

### **DATA FROM MANUFACTURER**

Manufactured By	Honda Mfg. of Alabama			
Date of Manufacture	Dec-09			

GVWR (kg)	2695
GAWR Front (kg)	1320
GAWR Rear (kg)	1450

### **TEST VEHICLE ATTITUDES (mm)**

ATTITUDE	LF	RF	LR	RR
As Delivered	730	740	748	754
As Tested	721	727	703	704
Rearview Mirror	Rearview Mirror 1450			

6

Vehicle Information						
Year	2010	Make	Honda			
Model	Odyssey LX	Body Style	5-Door MPV			
NHTSA No.	CA5305	VIN	5FNRL3H21AB039382			
Test Date	7-08-10	Temperature	86			

LEGEND: LE = Left Eye; RE = Right Eye; P = Neck Pivot Point, SRP = Seating Reference Point

### **COORDINATE SYSTEM:**

X = Longitudinal Dimension

Y = Lateral Dimension

Z = Vertical Dimension

### Positive Values are as follows:

X = Forward of Reference Point

Y = Outboard of Reference Point (to driver's side)

Z = Above Reference Point

Provide Reference Point or Body Fiduciary Point that dimensions below are measured from. (Point should be usable by laboratory personnel, i.e., center of an anchorage bolt, door jam latch, etc.).

COORDIN- ATES		LEFT SIDE MIRROR		INSIDE MIRROR		RIGHT SIDE MIRROR			SRP	
	P1	LE1	RE1	P2	LE2	RE2	P3	LE3	RE3	
X		391	390		391	390		391	390	
Υ		175	239		175	239		175	239	
Z		996	996		996	996		996	996	
Mirror Mfr., Model And Part No.	VA	Honda Loc NN,LX <us 250-SHJ-<i>F</i></us 	A>	Donnely/Murakami LX,EX,EX-RES <usa,canada> VAN<usa> DX<canada> 76400-SEA-024</canada></usa></usa,canada>		Honda Lock VAN,LX <usa> 76200-SHJ-A13</usa>				
SRP Travel and Eye- Ilipse										

Reference Point – Driver's Seat Front Outboard Seat Adjuster Anchorage.

Date of Inspection/Identification	7-08-10		
Types of Rearview Mirrors			
Inside Rearview	Unit Magnification		
Driver' Side Outside	Unit Magnification		
Passenger's Side Outside	Convex		
Location and Description of Fiducial Marks	See previous page		
Maximum Number of Occupants	7		

### **RESULTS OR RECEIVING INSPECTION:**

TEST STATUS: PASSED —	Х	FAILED —	
-----------------------	---	----------	--

**CONDITIONS**:

**DISPOSITION/ACTION:** 

**REMARKS**:

RECORDED BY: Mr. Jonathan F. Williams DATE: 7-08-10

APPROVED BY: Mr. Michael L. Dunlap DATE: 8-03-10

## DATA SHEET NO. 2 MOUNTING AND TILTING ADEQUACY TEST

Vehicle Information					
Year	2010	Make	Honda		
Model	Odyssey LX	Body Style	5-Door MPV		
NHTSA No.	CA5305	VIN	5FNRL3H21AB039382		
Test Date	6-03-10	Temperature	86		

MIRROR MOUNTING PROVIDES A STABLE SUPPORT	PASS	FAIL	CONDITIONAL
INSIDE REARVIEW MIRROR	Х		
DRIVER SIDE OUTSIDE MIRROR	Х		
PASSENGER SIDE OUTSIDE MIRROR	Χ		

OUTSIDE MIRRORS FREE OF SHARP POINTS OR EDGES	PASS	FAIL
DRIVER SIDE OUTSIDE MIRROR	х	
PASSENGER SIDE OUTSIDE MIRROR	Х	

MIRROR IS ADJUSTABLE VERTICALLY & HORIZONTALLY	PASS	FAIL	CONDITIONAL
INSIDE REARVIEW MIRROR	Х		
DRIVER SIDE OUTSIDE MIRROR	Х		
PASSENGER SIDE OUTSIDE MIRROR	Х		

DRIVER'S OUTSIDE MIRROR ADJUSTABLE FROM THE DRIVER'S SEATED POSITION	PASS	FAIL
DRIVER SIDE OUTSIDE MIRROR	X	

MIRROR ADJUSTMENT ANGLE	V+	V-	H+	H-
INSIDE REARVIEW MIRROR	23.3	-39	29	-29
DRIVER SIDE OUTSIDE MIRROR	17.1	3.5	-10	-30
PASSENGER SIDE OUTSIDE MIRROR	15.5	-4	43	21

### THIS SECTION IS RESERVED FOR MPVs, TRUCKS AND BUSES, OTHER THAN SCHOOL BUSES, $\underline{\text{NOT}}$ CONFORMING TO PASSENGER CAR REQUIREMENTS

MIRROR PROVIDES A VIEW TO THE REAR ALONG BOTH SIDES OF THE VEHICLE	PASS	FAIL	CONDITIONAL
DRIVER SIDE OUTSIDE MIRROR	X		
PASSENGER SIDE OUTSIDE MIRROR	Х		

TEST STATUS	PASSED —	X	FAILED —	
RECORDED BY:	Mr. Jonathan F. Willi	iams	DATE:	7-08-10
APPROVED BY:	Mr. Michael L. Dunla	ар	DATE:	8-03-10

9

## DATA SHEET NO. 3 FIELD OF VIEW TEST - INSIDE REARVIEW MIRROR

Vehicle Information					
Year	2010	Make	Honda		
Model	Odyssey LX	Body Style	5-Door MPV		
NHTSA No.	CA5305	VIN	5FNRL3H21AB039382		
Test Date	7-08-10	Temperature	86		

Е	Distance from center of mirror to projected eye point location =	705 mm
Α	Distance from rear of vehicle to projected eye point location =	4073 mm
X1	Distance from rear of vehicle to field of view grid =	7867 mm
Z1	Vertical distance to lowest point of field of view at distance X1	535 mm
Z2	Height of center of mirror =	1450 mm
X2	Distance from rear of vehicle where the road surface is first visible $X2 = [(Z2 \times X1) + (Z1 \times A)]/(Z2 - Z1) = (S111 REQUIREMENT = 61m maximum)$	14.843 m

EYE LOCATION	MONOCULAR DATA (ALR & ARL ARE ANGLES)				
	YL (mm)	YR (mm)	ALR (°)	ARL (°)	
LEFT EYE POINT	YLL =1461	YRL =1903		9.06	
RIGHT EYE POINT	YLR =1868	YRR =1608	8.89		

### CALCULATED HORIZONTAL AMBINOCULAR VIEW ANGLE (AB)

ANGLE AB = ANGLE ALR + ANGLE ARL

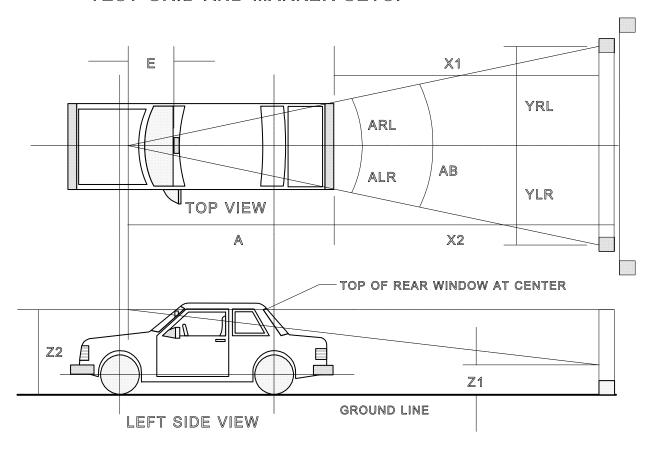
 $ALR = TAN - [1YLR/(X1 + A)] \qquad \qquad ARL = TAN - [1YRL/(X1 + A)]$ 

ANGLE AB = 17.95° (S111 REQUIREMENT = 20 degrees minimum)

Note: Has a passenger side mirror (S5.3)

TEST STATUS PASSED —	X	FAILED —	
----------------------	---	----------	--

## INSIDE REARVIEW MIRROR FIELD OF VIEW TEST GRID AND MARKER SETUP

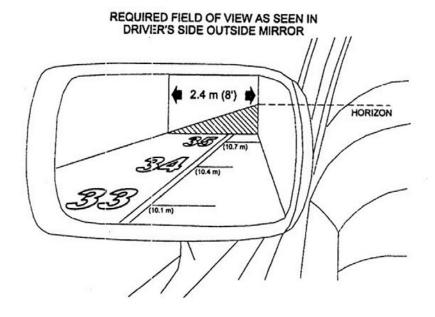


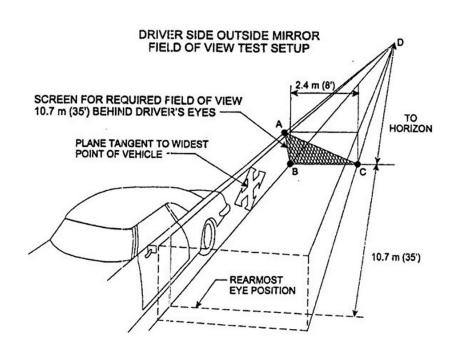
DRIVER SIDE MIRROR (S5.2) YES NO X MIRROR OBSCURED BY UNWIPED PORTION OF WINDSHIELD HEIGHT OF TARGET DISC ON MIRROR 1196 mm DISTANCE OF TARGET DISC ON MIRROR FROM VEHICLE TANGENT PLANE 10 mm TARGET DISC LOCATION RELATIVE TO VEHICLE TANGENT PLANE Inboard (Inboard or Outboard) ENTIRE TRIANGULAR TEST TARGET AREA ON SCREEN VISIBLE YES X NO YES X NO \_\_\_\_ MIRROR PROTRUDES BEYOND VEHICLE TANGENT PLANE PROTRUSION REQUIRED TO MEET FIELD OF VIEW REQUIREMENT YES X NO \_\_\_\_\_ PASSED — TEST STATUS X FAILED — PASSENGER SIDE MIRROR (S5.3 or MFG. OPTION) REQUIRED PER S5.3. INSIDE REARVIEW MIRROR HORIZONTAL ANGLE LESS THAN 20 DEGREES. PASSENGER SIDE MIRROR TYPE (convex or unit magnification) Convex **REMARKS:** VEHICLE ATTITUDE AND GROUND LEVEL WERE RAISED 4" (101.6) TO PERFORM THE TEST.

RECORDED BY: Mr. Jonathan F. Williams

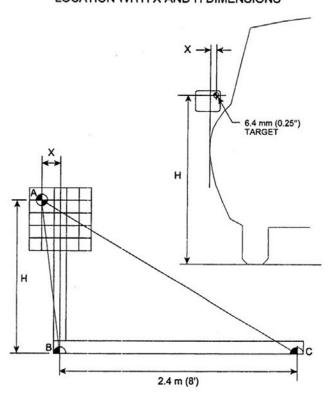
7-08-10

DATE:

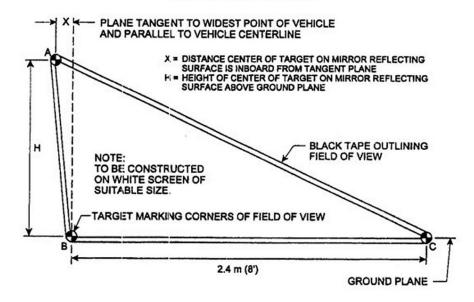




### DRIVER SIDE OUTSIDE MIRROR TARGET DISC LOCATION WITH X AND H DIMENSIONS



### DRIVER SIDE OUTSIDE MIRROR REQUIRED FIELD OF VIEW TRIANGLE



## DATA SHEET NO. 4 REFLECTANCE TEST

Vehicle Information			
Year	2010	Make	Honda
Model	Odyssey LX	Body Style	5-Door MPV
NHTSA No.	CA5305	VIN	5FNRL3H21AB039382
Test Date	7-12-10	Temperature	75

DESCRIPTION OF TEST APPARATUS: THE APPARATUS CONSISTS OF AN INCANDESCENT TUNGSTEN FILAMENT LAMP OPERATING AT A NOMINAL COLOR TEMPERATURE OF 2,856 K, COLLIMATING OPTICS, A SAMPLE HOLDER POSITIONED AT 25°, A SILICON PHOTOCELL, AND A FLUKE 45 DUAL DISPLAY MULTIMETER (CALIBRATION DUE DATE 3-26-08). REFLECTANCE TESTS ARE CONDUCTED IN A 4'X6' WOODEN CABINET PAINTED FLAT BLACK. FOR CONVEX MIRROR A 6" INTEGRATING SPHERE WAS INCORPORATED INTO THE RECEIVER.

MIRROR DESCRIPTION: INTERIOR DAY/NIGHT REARVIEW MIRROR

VOLTAGE READING FROM LIGHT REFLECTED BY DAY MIDDOR (Average Value):

267

VOLTAGE READING FROM LIGHT REFLECTED BY DAY MIRROR (Average Value): 253.6

REFLECTOMETER VOLTAGE READINGS				
	DAY MIRROR NIGHT MIRROR			
TEST NO. 1	253	177		
TEST NO. 2	254	177		
TEST NO. 3	254	177		
TEST NO. 4	253	177		
TEST NO. 5	254	177		

REFLECTANCE (Day) = Voltage (Refl)/Voltage (Cal) = \_\_\_\_\_\_ x 100 = \_\_\_\_\_ y 100 = \_\_\_\_\_ percent (Min. Required = 35%)

VOLTAGE READING FROM CALIBRATION (Average Value) = 267

VOLTAGE READING FROM LIGHT REFLECTED BY NIGHT MIRROR (Average Value): 177

REFLECTANCE (Night) = Voltage (Refl)/Voltage (Cal) = \_\_\_\_6367 x 100 = \_\_\_63.7 percent (Min. Required = 4%)

NOTE: If meter reading directly in percent is used, record only percent

MIRROR DESCRIPTION: DRIVER SIDE OUTSIDE MIRROR.

VOLTAGE READING FROM CALIBRATION (Average Value): <u>267</u>

VOLTAGE READING FROM LIGHT REFLECTED BY DAY MIRROR (Average Value): 242.4

REFLECTOMETER VOLTAGE READINGS		
TEST NO. 1	243	
TEST NO. 2	243	
TEST NO. 3	242	
TEST NO. 4	242	
TEST NO. 5	242	

REFLECTANCE (Day) = Voltage (Refl)/Voltage (Cal) = <u>0.9079</u> x 100 = <u>90.8</u> percent (Min. Required = 35%)

NOTE: If meter reading directly in percent is used, record only percent

MIRROR DESCRIPTION: PASSENGER SIDE OUTSIDE MIRROR.

VOLTAGE READING FROM CALIBRATION (Average Value):

333

VOLTAGE READING FROM LIGHT REFLECTED BY DAY MIRROR (Average Value): 333

REFLECTOMETER VOLTAGE READINGS		
TEST NO. 1	333	
TEST NO. 2	333	
TEST NO. 3	333	
TEST NO. 4	333	
TEST NO. 5	333	

REFLECTANCE (Day) = Voltage (Refl)/Voltage (Cal) = 1.0000 x 100 = 100.0 percent

REFERANCE MIRROR VALUE 93.4 X 100.0 (reflectance value) = 93.4 % (Min. Required = 35%)

NOTE: If meter reading directly in percent is used, record only percent

TEST STATUS	PASSED —	X	FAILED —	
-------------	----------	---	----------	--

RECORDED BY: Mr. Jonathan F. Williams DATE: 7-12-10

APPROVED BY: Mr. Michael L. Dunlap DATE: 8-03-10

DATA SHEET NO. 5
BREAKAWAY TEST - INSIDE REARVIEW MIRROR

Vehicle Information			
Year	2010	Make	Honda
Model	Odyssey LX	Body Style	5-Door MPV
NHTSA No.	CA5305	VIN	5FNRL3H21AB039382
Test Date	7-14-10	Temperature	82

MOUNTING OF MIRROR (INSIDE) DESCRIPTION: **TAB GLUED TO WINDSHIELD. MIRROR BASE SLIPS OVER BASE AND HELD IN PLACE WITH SPRING CLIP.** 

(Requirement: the mirror shall deflect, collapse or break away when it is subjected to a force of 400 N or less)

TEST	LOAD DIRECTION	MAXIMUM	DISPLACEMENT	PASS	FAIL
NO.	VERTICAL/HORIZONTAL	FORCE (N)	(MM)		
1	0-90 DEGREES	154.0	11.4	X	
2	+45/90 DEGREES	130.5	32.7	X	
3	-45/90 DEGREES	289.3	26.3	X	
4	-45/+45 DEGREES	160.3	77.1	X	
5	+45/+45 DEGREES	86.8	48.0	X	
6	+45/-45 DEGREES	118.6	46.5	Х	
7	-45/-45 DEGREES	250.5	48.6	Х	

**REMARKS**:

## DATA SHEET NO. 5... (Continued) BREAKAWAY TEST - INSIDE REARVIEW MIRROR FAILURE TYPE – DESCRIPTION

BREAKAWAY TEST - INSIDE REARVIEW MIRROR FAILURE TYPE – DESCRIPTION:					
FAILURE TYPE – D		ONE			
TEST STATUS	PASSED —	V		FAILED —	
TEST STATUS	PASSED —	X		FAILED —	
REMARKS:					

APPROVED BY: Mr. Michael L. Dunlap DATE: 7-14-10

APPROVED BY: Mr. Michael L. Dunlap DATE: 8-03-10

19

## DATA SHEET NO. 6 UNIT MAGNIFICATION AND CONVEX MIRROR TESTS

Vehicle Information			
Year	2010	Make	Honda
Model	Odyssey LX	Body Style	5-Door MPV
NHTSA No.	CA5305	VIN	5FNRL3H21AB039382
Test Date	7-13-10	Temperature	70

### DRIVER'S SIDE & INSIDE REARVIEW MIRRORS:

DRIVER SIDE MIRROR		
TEST POSITION	DIAL READINGS	
1	0	
2	0	
3	0	
4	0	
5	0	
6	0	
7	0	
8	0	
9	0	
10	0	

INSIDE I	MIRROR
TEST POSITION	DIAL READINGS
1	0
2	0
3	0
4	0
5	0
6	0
7	0
8	0
9	0
10	0

All dial indicator readings for unit magnification mirrors must be zero.

## DATA SHEET NO. 6... (Continued) UNIT MAGNIFICATION AND CONVEX MIRROR TESTS

### PASSENGER SIDE REARVIEW MIRROR:

### CONVERSION TABLE FROM SPHEROMETER DIAL READING TO RADIUS OF CURVATURE

TEST POSITION	DIAL READINGS (inches) Passenger	RADIUS OF CURVATURE (mm)	DEVIATION BETWEEN THE AVERAGE RADIUS OF CURVATURE AND THE TEST POSITION RADIUS OF CURVATURE (mm)	PERCENT DEVIATION FROM THE AVERAGE RADIUS OF CURVATURE
1	.0052	1374.2	12.4	0.9
2	.0055	1299.5	62.3	4.6
3	.0052	1374.2	12.4	0.9
4	.0052	1374.2	12.4	0.9
5	.0051	1400.1	38.3	2.8
6	.0052	1374.2	12.4	0.9
7	.0055	1299.5	62.3	4.6
8	.0051	1400.1	38.3	2.8
9	.0052	1374.2	12.4	0.9
10	.0053	1347.9	13.9	1.0
Average Ra	dius of Curvature	1361.8	Greatest Percent Deviation	4.6

**REMARKS**:

## DATA SHEET NO. 6... (Continued) UNIT MAGNIFICATION AND CONVEX MIRROR TESTS

PASSENGER'S SIDE REARVIEW MIRROR

IF CONVEX, ARE THERE ANY DISCONTINUITIES IN THE SLOPE OF THE MIRROR SURFACE	YES.	1	NO <u>X</u>
IF CONVEX, ARE THE WORDS, "OBJECTS IN THE MIRROR ARE CLOSER THAN THEY APPEAR" PRESENT	YES_	<u> </u>	NO
IF CONVEX, MEASURE LETTER HEIGHT OF WORDS		5	mm
IF CONVEX, LETTERS ARE NOT < 4.8 mm OR > 6.4 mm HIGH	YES	Х	NO
IF CONVEX, RADIUS OF CURVATURE NOT < 889 mm OR > 1651 mm	YES	Х	NO
IF CONVEX, THE GREATEST PERCENT DEVIATION FROM AVERAGE RADIUS OF CURVATURE IS ± 12.5 %	YES_	Х	_NO
IF UNIT MAGNIFICATION, ALL DIAL READINGS ARE ZERO $\pm$ 0.	YES	N/A	NO
NOTE: PASSENGER MIRROR REQUIRED PER S5.3.			

TEST STATUS PASSED —	Х	FAILED —	
----------------------	---	----------	--

RECORDED BY:	Mr. Jonathan F. Williams	DATE:	7-13-10
APPROVED BY:	Mr. Michael L. Dunlap	DATE:	8-03-10

## DATA SHEET NO. 7 MIRROR REFLECTIVE SURFACE AREA TEST

Vehicle Information					
Year 2010 Make Honda					
Model	Odyssey LX	Body Style	5-Door MPV		
NHTSA No.	CA5305	VIN	5FNRL3H21AB039382		
Test Date	7-13-10	Temperature	70		

### MPVs, TRUCKS & BUSES (OTHER THAN SCHOOL BUSES)

PASSED —

TEST STATUS

### DATA TABLE FOR SURFACE AREA

MIRRORS	AREA (cm <sup>2</sup> )	REQUIREMENT			JLTS
		GVWR <u>&lt;</u> 4536 kg	GVWR ≥ 4536 kg	PASS	FAIL
Outside Driver's Side	197	126 cm <sup>2</sup>	323cm <sup>2</sup>	Х	
Outside Passenger Side	202	126 cm <sup>2</sup>	323 cm <sup>2</sup>	x	

MIRRORS LOCATED SO AS TO PROVIDE DRIVER A VIEW TO THE REAR:					
LEFT	SIDE YES_	Χ	_ NO		
RIGHT	T SIDE YES _	Х	_ NO		

Χ

FAILED —

REMARKS: For informational purpose only. There is no surface area requirement for passenge	∍r
cars	

RECORDED BY:	Mr. Jonathan F. Williams	DATE:	7-13-10
APPROVED BY:	Mr. Michael L. Dunlap	DATE:	8-03-10

## DATA SHEET NO. 8 TEST SUMMARY-FMVSS 111-REARVIEW MIRRORS

Vehicle Information					
Year 2010 Make Honda					
Model	Odyssey LX	Body Style	5-Door MPV		
NHTSA No.	CA5305	VIN	5FNRL3H21AB039382		
Test Date	7-14-10	Temperature	N/A		

### PASSENGER VEHICLE TESTING:

OUTSIDE DRIVER SIDE MIRROR	PASS	FAIL	COMMENTS
STABLE SUPPORT	Х		
DOES NOT PROTRUDE BEYOND VEHICLE BODY	х		
NOT OBSCURED BY UNWIPED PORTION OF WINDSHIELD	X		
ADJUSTABLE BY TILTING	X		
ADJUSTABLE FROM DRIVER SEAT	X		
FREE OF SHARP EDGES	Х		
FIELD-OF-VIEW	Х		
REFLECTANCE	Х		
UNIT MAGNIFICATION	Х		

INSIDE REARVIEW MIRROR	PASS	FAIL	COMMENTS
STABLE SUPPORT	X		
ADJUSTABLE BY TILTING	Х		
FIELD-OF-VIEW	Х		Must Meet S5.3
REFLECTANCE	Х		
BREAK AWAY	Х		
UNIT MAGNIFICATION	Х		

OUTSIDE PASSENGER MIRROR *	PASS	FAIL	COMMENTS
STABLE SUPPORT	Х		
ADJUSTABLE BY TILTING	Х		
FREE OF SHARP EDGES	Х		
UNIT OR CONVEX			Convex
LABELING	Х		
REFLECTANCE	Х		

<sup>\*</sup> MIRROR REQUIRED

# APPENDIX A PHOTOGRAPHS



2010 HONDA ODYSSEY LX NHTSA NO. CA5305 FMVSS NO. 111

FIGURE 1: LEFT FRONT ¾ VIEW



2010 HONDA ODYSSEY LX NHTSA NO. CA5305 FMVSS NO. 111

FIGURE 2: LEFT SIDE VIEW



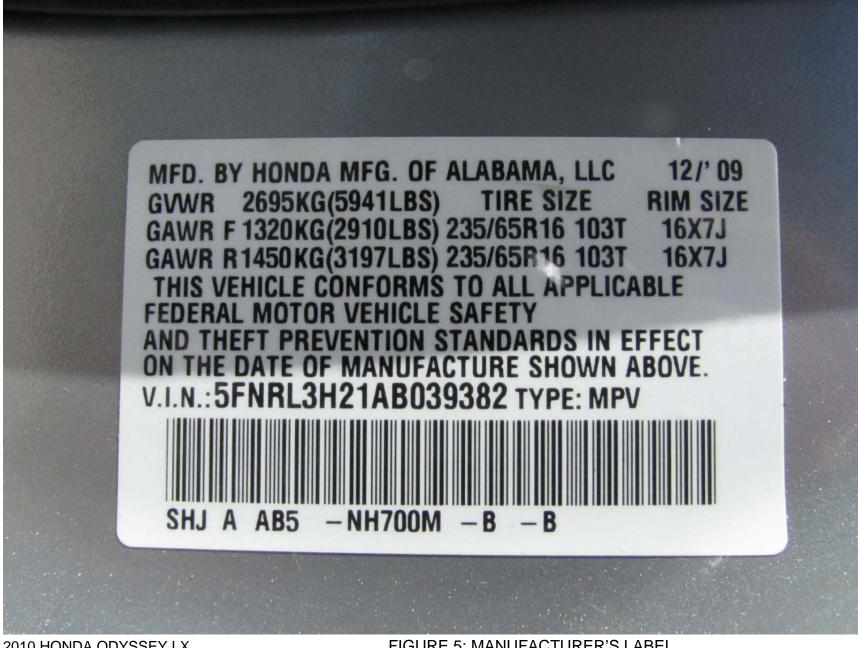
2010 HONDA ODYSSEY LX NHTSA NO. CA5305 FMVSS NO. 111

FIGURE 3: RIGHT REAR ¾ VIEW



2010 HONDA ODYSSEY LX NHTSA NO. CA5305 FMVSS NO. 111

FIGURE 4: RIGHT SIDE VIEW





2010 HONDA ODYSSEY LX NHTSA NO. CA5305 FMVSS NO. 111

FIGURE 6:TIRE PLACARD



2010 HONDA ODYSSEY LX NHTSA NO. CA5305 FMVSS NO. 111

FIGURE 7: DRIVER SIDE REARVIEW MIRROR AND MOUNTING




2010 HONDA ODYSSEY LX NHTSA NO. CA5305 FMVSS NO. 111

FIGURE 8: PASSENGER SIDE REARVIEW MIRROR AND MOUNTING



2010 HONDA ODYSSEY LX NHTSA NO. CA5305 FMVSS NO. 111

FIGURE 9: INSIDE REARVIEW MIRROR AND MOUNTING



2010 HONDA ODYSSEY LX NHTSA NO. CA5305 FMVSS NO. 111

FIGURE 10:TEST SET-UP



2010 HONDA ODYSSEY LX NHTSA NO. CA5305 FMVSS NO. 111

FIGURE 11:CAMERA SET-UP FOR PHOTOGRAPHING REFERENCE BOARD



2010 HONDA ODYSSEY LX FIGURE 12: OVERALL SET-UP AND INSTRUMENTATION FOR MIRROR BREAK- AWAY TEST NHTSA NO. CA5305 FMVSS NO. 111



2010 HONDA ODYSSEY LX NHTSA NO. CA5305 FMVSS NO. 111

FIGURE 13:CLOSE-UP OF MIRROR BREAK- AWAY TEST



2010 HONDA ODYSSEY LX NHTSA NO. CA5305 FMVSS NO. 111

FIGURE 14:REFLECTION TEST SET-UP



2010 HONDA ODYSSEY LX NHTSA NO. CA5305 FMVSS NO. 111

FIGURE 15: MIRROR SET-UP FOR AREA MEASUREMENT




2010 HONDA ODYSSEY LX NHTSA NO. CA5305 FMVSS NO. 111

FIGURE 16:LEFT EYE FIELD OF VIEW TEST (INSIDE MIRROR)



2010 HONDA ODYSSEY LX NHTSA NO. CA5305 FMVSS NO. 111

FIGURE 17:REFERENCE BOARD FOR INSIDE MIRROR, LEFT EYE




2010 HONDA ODYSSEY LX NHTSA NO. CA5305 FMVSS NO. 111

FIGURE 18:RIGHT EYE FIELD OF VIEW TEST (INSIDE MIRROR)




2010 HONDA ODYSSEY LX NHTSA NO. CA5305 FMVSS NO. 111

FIGURE 19:REFERENCE BOARD FOR INSIDE MIRROR, RIGHT EYE



2010 HONDA ODYSSEY LX NHTSA NO. CA5305 FMVSS NO. 111

FIGURE 20:LEFT EYE FIELD OF VIEW TEST (DRIVER SIDE MIRROR)



2010 HONDA ODYSSEY LX NHTSA NO. CA5305 FMVSS NO. 111

FIGURE 21:RIGHT EYE FIELD OF VIEW TEST (DRIVER SIDE MIRROR)

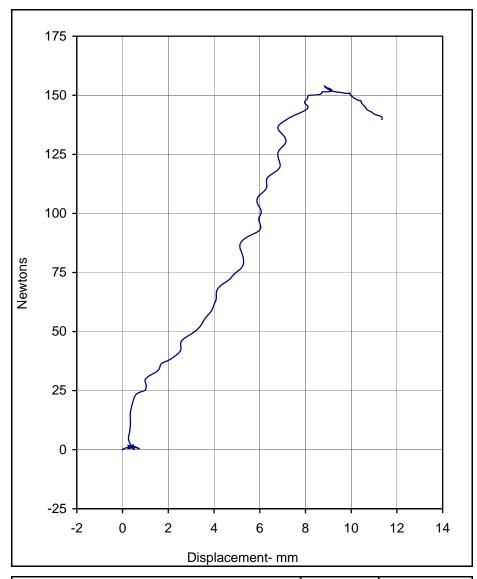


2010 HONDA ODYSSEY LX NHTSA NO. CA5305 FMVSS NO. 111

FIGURE 22:REFERENCE BOARD FOR DRIVER SIDE MIRROR

APPENDIX B

DATA PLOTS



	14 -						
	12 -					<i>r</i>	
	10 -						
	8 -				~~~		
MM	6 -			$\sim$ $\sim$			
Σ	4 -			$\int_{\gamma}$			
	2 -						
	0 -	/~~^					
	-2 -	) O 5	5 1	0 1	 5 2	0 25	<b>5</b>
			Time - Se				

Curve Description	CURNO	Type
Force vs. Displacement	001	FIL

Units	Peak Force	Displacement	Filter (Hz)
Newtons	154.0	8.8	1

Curve Description	CURNO	Type
Displacement vs. Time	002	FIL

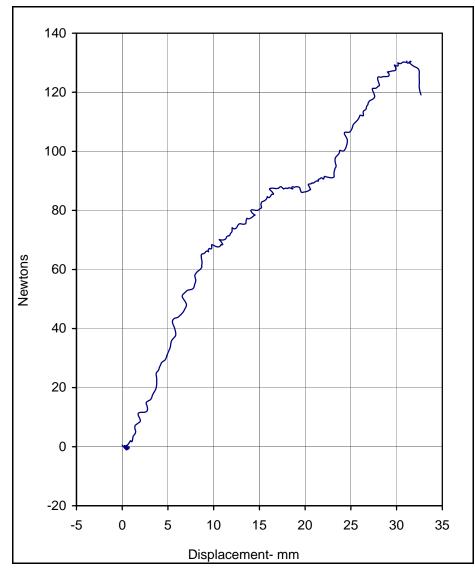
Units	Max	Time	Displ. Rate (mm/min.)	Filter (Hz)
MM	11.4	20.3	32.4	1

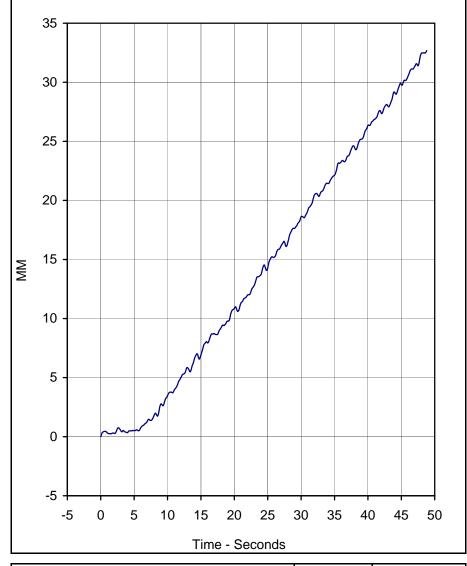
Test Program: 2010 FMVSS 111 Rearview Mirrors Test No.: 1
Test Vehicle: 2010 Honda Odyssey LX 5-Dr MPV No.: CA5305

 Load Direction:
 0 / 90

 Test Date:
 7/14/10







Curve Description	CURNO	Type
Force vs. Displacement	001	FIL

Units	Peak Force	Displacement	Filter (Hz)
Newtons	130.5	31.1	1

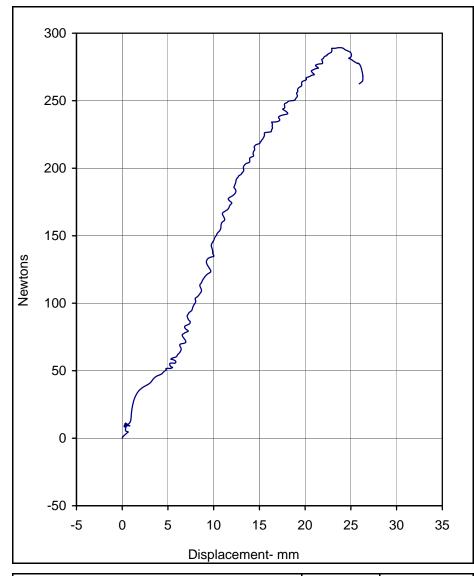
Curve Description	CURNO	Type
Displacement vs. Time	002	FIL

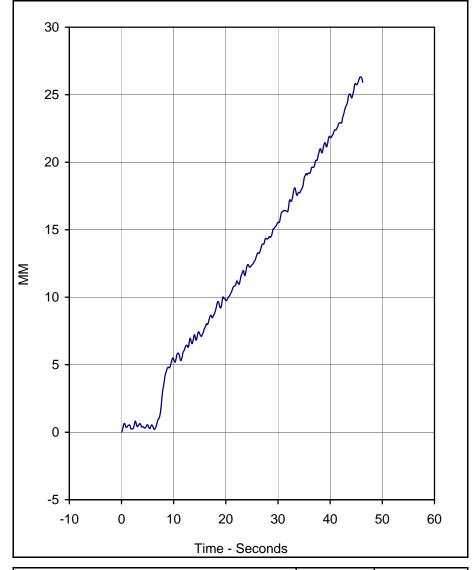
Units	Max	Time	Displ. Rate (mm/min.)	Filter (Hz)
MM	32.7	48.8	40.2	1

Test Program: 2010 FMVSS 111 Rearview Mirrors Test No.: 2
Test Vehicle: 2010 Honda Odyssey LX 5-Dr MPV No.: CA5305

Load Direction: +45 / 90
Test Date: 7/14/10







Curve Description	CURNO	Type
Force vs. Displacement	001	FIL

Units	Peak Force	Displacement	Filter (Hz)
Newtons	289.3	23.7	1

Curve Description	CURNO	Type
Displacement vs. Time	002	FIL

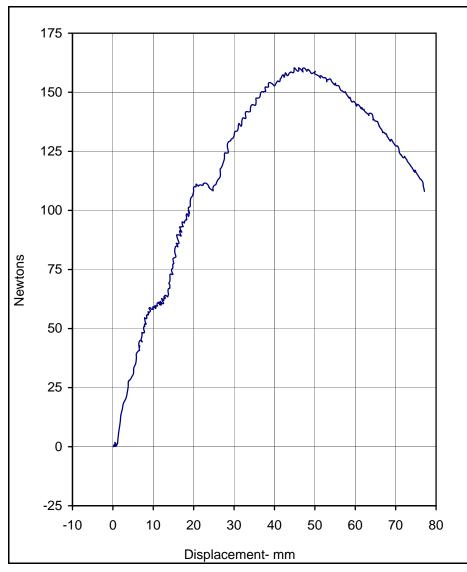
Units	Max	Time	Displ. Rate (mm/min.)	Filter (Hz)
MM	26.3	45.8	34.4	1

Test Program: 2010 FMVSS 111 Rearview Mirrors Test No.: 3

Test Vehicle: 2010 Honda Odyssey LX 5-Dr MPV No.: CA5305

Load Direction: -45 / 90
Test Date: 7/14/10





	80 T					<i>f</i>	
	70 -						
	60 <del>-</del>					/	
	50 -						
	40 -						
MM	30 -						
	20 -						
	10 -		The second second				
	0 -						
	-10 <del> </del> -2	0 2	0 4	0 6	0 8	0 10	0
			Time - Se	conds			

Curve Description	CURNO	Type
Force vs. Displacement	001	FIL

Units	Peak Force	Displacement	Filter (Hz)
Newtons	160.3	45.0	1

Curve Description	CURNO	Type
Displacement vs. Time	002	FIL

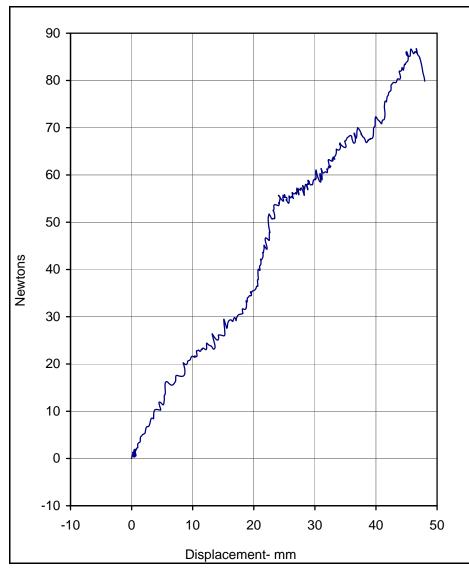
Units	Max	Time	Displ. Rate (mm/min.)	Filter (Hz)
MM	77.1	92.6	49.9	1

Test Program: 2010 FMVSS 111 Rearview Mirrors Test No.: 4

Test Vehicle: 2010 Honda Odyssey LX 5-Dr MPV No.: CA5305

Load Direction: -45 / +45
Test Date: 7/14/10





	0
	5
	0
	5
	0
	5
MM	0
	5
	0
	5 -
	0
	-10 0 10 20 30 40 50 60 70 80
	Time - Seconds

Curve Description	CURNO	Type
Force vs. Displacement	001	FIL

Units	Peak Force	Displacement	Filter (Hz)
Newtons	86.8	46.6	1

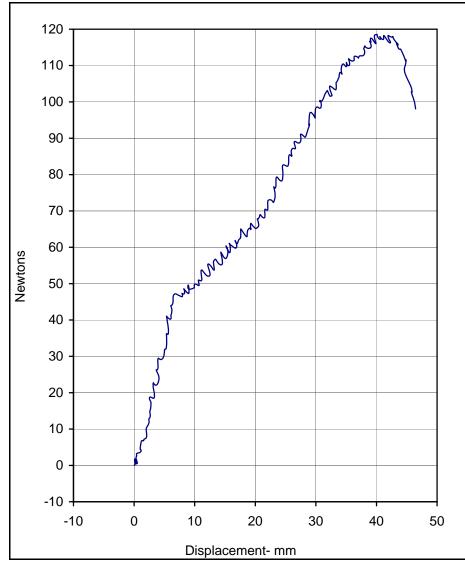
Curve Description	CURNO	Type
Displacement vs. Time	002	FIL

Units	Max	Time	Displ. Rate (mm/min.)	Filter (Hz)
MM	48.0	77.4	36.9	1

Test Program: 2010 FMVSS 111 Rearview Mirrors Test No.: 5
Test Vehicle: 2010 Honda Odyssey LX 5-Dr MPV No.: CA5305

Load Direction: +45/+45Test Date: 7/14/10





	50
	45
	40
	35
	30
	25
M	20
	15
	10
	5
	0
	-5 -10 0 10 20 30 40 50 60 70 80
	Time - Seconds

Curve Description	CURNO	Type
Force vs. Displacement	001	FIL

Units	Peak Force	Displacement	Filter (Hz)	
Newtons	118.6	40.1	1	

Curve Description	CURNO	Type
Displacement vs. Time	002	FIL

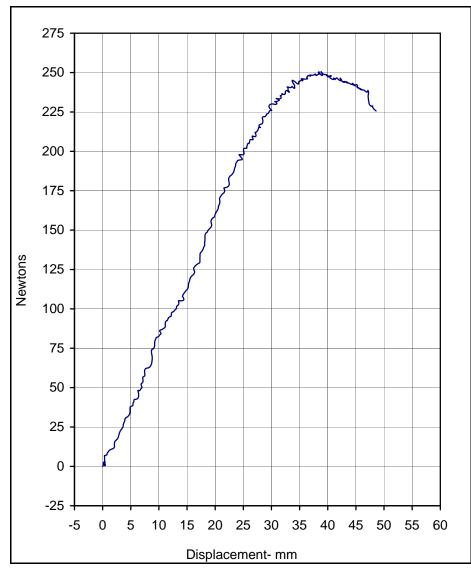
Units	Max	Time	Displ. Rate (mm/min.)	Filter (Hz)
MM	46.5	65.4	42.5	1

Test Program: 2010 FMVSS 111 Rearview Mirrors Test No.: 6

Test Vehicle: 2010 Honda Odyssey LX 5-Dr MPV No.: CA5305

Load Direction: +45 / -45
Test Date: 7/14/10





	50
	45
	40 -
	35 -
	30 -
	25 -
M	20
	15
	10 -
	5
	0 -
	-10 0 10 20 30 40 50 60 70 80
	Time - Seconds

Curve Description	CURNO	Type
Force vs. Displacement	001	FIL

Units	Peak Force	Displacement	Filter (Hz)	
Newtons	250.5	38.8	1	

Curve Description	CURNO	Type
Displacement vs. Time	002	FIL

Units	Max	Time	Displ. Rate (mm/min.)	Filter (Hz)
MM	48.6	74.0	39.1	1

Test Program: 2010 FMVSS 111 Rearview Mirrors Test No.: 7
Test Vehicle: 2010 Honda Odyssey LX 5-Dr MPV No.: CA5305

Load Direction: -45 / -45
Test Date: 7/14/10



## APPENDIX C TEST EQUIPMENT LIST AND CALIBRATION INFORMATION

#### -C

# 111-KAR-10-004

## 2010 FMVSS 111 Rearview Mirrors Test Equipment List 7/14/10

#### 2010 Honda Odyssey LX 5-Dr MPV

Description	Manufacturer	Model No.	Serial No.	Limit	Accuracy	Cal. Date	Due Cal.
Hydraulic Pump	Lincoln	T-3825-C	2460952	8 gpm @ 2700 psi	N/A	N/A	N/A
Computer	Panasonic	CF-71	8IMAA01852	N/A	N/A	N/A	N/A
TDAS	DTS	TDAS	DM0100	N/A	SAE J211	11/25/09	11/25/10
Load Cell	Interface	1500ASK-300	230965A	1334 N	± 1.0%	5/12/10	5/12/11
Displacement Xdcr.	Celesco	PTX101-0030	J0654652	76 CM	± 1.0%	5/10/10	5/10/11



## APPENDIX D EYELIPSE LOCATIONS SUPPLIED BY MANUFACTURER

## 2010 Honda Odyssey

FMVSS 111 Form – 111

#### **FMVSS 111 EYE POINT LOCATIONS**

	Make: Honda	Model: Odyssey	Year: 2010M
--	-------------	----------------	-------------

Coordinate System:

X = Longitudinal Dimension

Y = Lateral Dimension

Z = Vertical Dimension

Positive Values are as follows:

X = Forward of Reference Point

Y = Outboard of Reference Point (to driver's side)

Z = Above Reference Point

Provide Reference/Body Fiducial Point that dimensions below are measured from. **Point** must be easily accessible and usable by test laboratory personnel, i.e. seat track mounting bolt, seat belt anchorage bolt, door latch AB@ pillar striker. (Provide sketch of reference point if necessary.)

COORDINATES	LEFT SIDE MIRROR		INSIDE MIRROR		RIGHT SIDE MIRROR	
	LE1 (left eye)	RE1 (right eye)	LE2 RE2		LE3	RE3
Х	391mm	390mm	391mm	390mm	391mm	390mm
Y	175mm	239mm	175mm	239mm	175mm	239mm
Z	996mm	996mm	996mm	996mm	996mm	996mm
Mirror Mfr.,	HONDA LO	OCK	DONNELY/M	Iurakami	HONDA LOCK	
	VAN,LX <u (76250-SHJ</u 		LX,EX,EX-RI NADA> VAN <usa></usa>	ES <usa,ca< td=""><td colspan="2">VAN,LX <usa> (76200-SHJ-A13)</usa></td></usa,ca<>	VAN,LX <usa> (76200-SHJ-A13)</usa>	
NA - del	EX,EX-RES	EX,EX-RES,EXL DX <canada></canada>		EX,EX-R	RES,EXL	
Model ( Part No).	<usa,can< td=""><td>IADA&gt;</td><td colspan="2">(76400-SEA-024)</td><td colspan="2"><usa,canada></usa,canada></td></usa,can<>	IADA>	(76400-SEA-024)		<usa,canada></usa,canada>	
,	(76250-SHJ-A43)  TRG-P,TRG <usa>  TRG<canada>  TI</canada></usa>				(76200-SHJ-A43)	
			EXL,TRG,TR		TRG-P,TRG <usa></usa>	
			TRG <canai< td=""><td></td><td colspan="2">TRG<canada></canada></td></canai<>		TRG <canada></canada>	
	(76250-SHJ-A51)		(76400-SHJ-A61)		(76200-SHJ-A51)	
	· ·	,LX <canada></canada>				CANADA>
	(76250-SHJ	(-C43)	EXL <usa,cana (76400-SHJ-A81)</usa,cana 		(76200-S	HJ-C43)

#### EYE POINT FOR FMVSS 111

- Coordinates from Reference Point -

