REPORT NO. 111-KAR-10-003

SAFETY COMPLIANCE TESTING FOR FMVSS 111

REARVIEW MIRRORS (Other Than School Buses)

2010 TOYOTA VENZA

5-DOOR MPV

NHTSA NO: CA5105

PREPARED BY: KARCO ENGINEERING LLC. 9270 HOLLY ROAD ADELANTO, CALIFORNIA 92301



JUNE 11, 2010

FINAL REPORT

PREPARED FOR: U.S. DEPARTMENT OF TRANSPORTATION NATIONAL HIGHWAY TRAFFIC SAFETY ADMINISTRATION ENFORCEMENT OFFICE OF VEHICLE SAFETY COMPLIANCE MAIL CODE: NVS-221 1200 NEW JERSY AVE SE, ROOM W43-498 WASHINGTON, D.C. 20590

This final test report was prepared for the U.S. Department of Transportation, National Highway Traffic Safety Administration, under Contract DTNH22-06-C-00034.

This publication is distributed by the U.S. Department of Transportation, National Highway Traffic Safety Administration in the interest of information exchange. The opinions, findings and conclusions expressed in this publication are those of the author(s) and not necessarily those of the Department of Transportation or the National Highway Traffic Safety Administration. The United States Government assumes no liability for its contents or use thereof. If trade or manufacturers' names or products are mentioned, it is only because they are considered essential to the object of the publication and should not be construed as an endorsement. The United States Government does not endorse products or manufacturers.

Prepared by:

Mr. Jonathan F. Williams, Test Engineer KARCO Engineering, LLC.

Reviewed by:

Ms. Angie Valenzuela, Quality Assurance Manager KARCO Engineering, LLC.

July 09, 2010

July 09, 2010

Date:

Date:

KARCO Engineering, LLC.

KARCO Engineering, LLC.

Date: July 09, 2010

Approved by:

Reviewed by:

Mr. Michael L. Dunlap, Director of Operations

Mr. Frank D. Richardson, Program Manager

Date: July 09, 2010

FINAL REPORT ACCEPTED BY:

Accepted By:

Acceptance Date:

Technical Report Documentation Page

1. Report No. 111-KAR-10-003	2. Government Accession No.	3. Recipient's Catal	og No.
4. <i>Title and Subtitle</i> Final Report of FMVSS 111 Compl Testing of 2010 Toyota Venza 5-D	5. <i>Report Date</i> July 09, 2010		
NHTSA NO: CA5105	6. Performing Organization Code KAR		
7. <i>Author(s)</i> Mr. Jonathan F. William Mr. Frank D. Richardso	8. Performing Organization Report No. P30011-03		
9. Performing Organization Name and Ada KARCO Engineering LLC.	10. Work unit No.		
9270 Holly Road Adelanto, California 92301	11. Contract or Grad DTNH22-06-C-		
12. Sponsoring Agency Name and Address U.S. Department of Transportation National Highway Traffic Safety Add		13. <i>Type of report ar</i> Final Report-	nd Period Covered
Enforcement Office of Vehicle Safety Compliance Mail Code: NVS-221 1200 New Jersey Ave SE, Room W Washington, DC 20590	14. Sponsoring Agency Code NVS 221		
15. Supplementary Notes			
in accordance with the specifications	the subject 2010 Toyota Venza 5-Doo of the Office of Vehicle Safety Comp nce. There were no apparent test failure	liance Test Procedur	
17. Key Words			rt are available from:
Compliance Testing Safety Engineering	National Highway Traffic Safety Admin. Technical Information Services (TIS) Mail Code: NVS-221 1200 New Jersey Ave SE, Room W43-410 Washington, DC 20590		
FMVSS 111			
19. Security Classification (of this report) UNCLASSIFIED			22. Price
Form DOT F1700.7 (8-72)			

111-KAR-10-003

TABLE OF CONTENTS

Section		Page
1	Purpose of Compliance Test	1
2	Compliance Test Procedure and Data Summary	2
3	Test Data	5
<u>Appendi</u>	<u>×</u>	
А	Photographs	A
В	Data Plots	В
С	Test Equipment List and Calibration Information	C
D	Eyelipse Locations Supplied by Manufacturer	D

LIST OF PHOTOGRAPHS

<u>Figure</u>		<u>Page</u>
1	Left Front ¾ View	A-1
2	Left Side View	A-2
3	Right Rear ¾ View	A-3
4	Right Side View	A-4
5	Manufacturer's Label	A-5
6	Tire Placard	A-6
7	Driver Side Rearview Mirror and Mounting	A-7
8	Passenger Side Rearview Mirror and Mounting	A-8
9	Inside Rearview Mirror and Mounting	A-9
10	Test Set-up	A-10
11	Camera Set-up for Photographing Reference Board	A-11
12	Overall Set-up and Instrumentation for Mirror Break-Away Test	A-12
13	Close-Up of Mirror Break-Away Test	A-13
14	Reflection Test Set-up	A-14
15	Mirror Set-up for Area Measurement	A-15
16	Left Eye Field of View Test (Inside Mirror)	A-16
17	Reference Board for Inside Mirror, Left Eye (From Rear of Vehicle)	A-17
18	Right Eye Field of View Test (Inside Mirror)	A-18
19	Reference Board for Inside Mirror, Right Eye (From Rear of Vehicle)	A-19
20	Left Eye Field of View Test (Driver Side Mirror)	A-20
21	Right Eye Field of View Test (Driver Side Mirror)	A-21
22	Reference Board for Driver Side Mirror (From Rear of Vehicle)	A-22

LIST OF DATA PLOTS

<u>Plot</u>	LIST OF DATA FLOTS	Page
1	Test No. 1 - Force vs. Displacement 0°/90	B-1
2	Test No. 1 - Displacement vs. Time 0°/90°	B-1
3	Test No. 2 - Force vs. Displacement 45°/90	B-2
4	Test No. 2 - Displacement vs. Time 45°/90°	B-2
5	Test No. 3 - Force vs. Displacement -45°/90°	B-3
6	Test No. 3 - Displacement vs. Time -45°/90°	B-3
7	Test No. 4 - Force vs. Displacement -45°/45°	B-4
8	Test No. 4 - Displacement vs. Time -45°/45°	B-4
9	Test No. 5 - Force vs. Displacement 45°/45°	B-5
10	Test No. 5 - Displacement vs. Time 45°/45°	B-5
11	Test No. 6 - Force vs. Displacement 45°/-45°	B-6
12	Test No. 6 - Displacement vs. Time 45°/-45°	B-6
13	Test No. 7 - Force vs. Displacement -45°/-45°	B-7
14	Test No. 7 - Displacement vs. Time -45°/-45°	B-7

1. PURPOSE OF COMPLIANCE TEST

Tests were conducted on a 2010 Toyota Venza 5-Door MPV, manufactured by General Motors of Canada LTD., to determine compliance with FMVSS 111, "Rearview Mirrors (Other than School Buses)". The purpose of this standard is to reduce the number of deaths and injuries that occur when the driver of a motor vehicle does not have a clear and reasonably unobstructed view to the rear.

All tests were conducted based on the current National Highway Traffic Safety Administration (NHTSA), Office of Vehicle Safety Compliance (OVSC) Laboratory Procedures, TP111V-00, dated October 28, 1999, and corresponding KARCO Engineering test procedure KTP-111, dated April 18, 2001. Detailed procedures for receiving, inspecting, testing and reporting of test results are described in the test procedures and are not repeated in this report.

This report is organized in sections containing pertinent test information and data tables as follows:

Section 1	Purpose of Compliance Test
Section 2	Compliance Test Procedure and Data Summary
Section 3	Test Results
Appendix A	Photographs
Appendix B	Data Plots
Appendix C	Test Equipment List and Calibration Information
Appendix D	Eylipsipe Location Supplied By Manufacturer

2. COMPLIANCE TEST PROCEDURE AND DATA SUMMARY

A 2010 Toyota Venza 5-Door MPV was subjected to FMVSS 111 compliance testing. The tests were conducted at KARCO Engineering LLC. in Adelanto, California on June 3, 2010 through June 11, 2010. Summary data is shown on page 24, Data Sheet No. 8. The following tests were performed:

- Inspection
- Mounting Adequacy Test
- Field-of-View Test, Inside Rearview Mirror
- Field-of-View Test, Driver's Side Outside Mirror
- Reflectance Test
- Breakaway Test
- Unit Magnification and Convex Mirror Tests

The tests were conducted per the FMVSS 111 test procedure. The significant aspects of the test procedure are described in the following paragraphs.

A. INSPECTION

Inspect the installation of the inside and outside rearview mirrors.

B. MOUNTING ADEQUACY TEST – ALL REARVIEW MIRRORS

B.1 INSIDE MIRROR (S5.1.2)

Determine that the mirror is securely mounted and determine the positive and negative angles of adjustment for both the vertical and horizontal directions.

B.2 OUTSIDE MIRROR(S) (S5.2.2 and S5.3)

Determine that the mirror(s) is (are) securely mounted. Determine that the driver's side mirror can be tilted in both horizontal and vertical directions from the driver's seated position. Determine that the passenger's side mirror is capable of adjustment by tilting in both the horizontal and vertical directions. Determine the positive and negative angles of adjustment for both horizontal and vertical directions for all outside mirrors. Determine that all outside mirrors are free of sharp points or edges that could contribute to pedestrian injury.

C. FIELD-OF-VIEW TEST – INSIDE REARVIEW MIRROR

C.1 REQUIREMENTS (S5.1.1)

The mirror shall provide a field of view with an included horizontal angle measured from the projected eye point of at least 20 degrees, and sufficient vertical angle to provide a view of a level road surface extending to the horizon beginning at a point not greater than 61m (200 feet) to the rear of the vehicle when the vehicle is occupied by the driver and four passengers or the designated occupant capacity, if less. The line of sight may be partially obscured by seated occupants or by head restraints.

Each car whose inside mirror does not meet the field of view requirements of S5.1.1 shall have an outside mirror of unit magnification or a convex mirror installed on the passenger's side. (S5.3)

D. FIELD-OF-VIEW TEST, DRIVER'S SIDE OUTSIDE REARVIEW MIRROR

D.1 REQUIREMENTS (S5.2)

Each passenger car shall have an outside mirror of unit magnification. The mirror shall provide the driver a view of a level road surface extending to the horizon from a line, perpendicular to a longitudinal plane tangent to the driver's side of the vehicle at the widest point, extending 2.4 meters (8 feet) out from the tangent plane 10.7 meters (35 feet) behind the driver's eyes, with the seat in the rearmost position. The line of sight may be partially obscured by rear body or fender contours. (S5.2.1)

Neither the mirror nor the mounting shall protrude farther than the widest part of the vehicle body except to the extent necessary to produce a field of view meeting or exceeding the requirements of S5.2.1. The mirror shall not be obscured by the un-wiped portion of the windshield. (S5.2.2)

E. REFLECTANCE TEST – ALL MIRRORS

E.1 REQUIREMENT (S11)

All single reflectance mirrors shall have an average reflectance of at least 35 percent. If a mirror is capable of multiple reflectance levels, the minimum reflectance level in the day mode shall be at least 35 percent and the minimum reflectance level in the night mode shall be at least 4 percent. The average reflectance of any mirror required by this standard shall be determined in accordance with SAE Recommended Practice J964, OCT 84.

F. BREAKAWAY TEST – INSIDE REARVIEW MIRROR

F.1 REQUIREMENTS (S5.1.2)

If the mirror is in the head impact area, the mounting shall deflect, collapse, or break away without leaving sharp edges when the reflective surface of the mirror is subjected to a force of 400 N (90 lb) in any forward direction that is not more than 45 degrees from the longitudinal direction.

3

G. UNIT MAGNIFICATION AND CONVEX MIRROR TESTS

G.1 REQUIREMENTS FOR PASSENGER CARS (S5.3 and S5.4)

The driver's side rearview mirror and the inside rearview mirror shall be unit magnification. If the field-of-view requirements are not met with the inside rearview mirror then the passenger's side rearview mirror is required. It can be either unit magnification or convex.

If the passenger's side mirror is convex, the average radius of curvature shall be not less than 889 mm (35 inches) and not more than 1651 millimeters (65 inches) and shall not deviate from the average by more than plus or minus 12.5 percent. The convex mirror shall have permanently and indelibly marked at the lower edge of the mirror's reflective surface in letters not less than 4.8 mm (3/16 inch) nor more than 6.4 mm (0.25 inch) high the words, "**Objects in Mirror Are Closer Than They Appear**."

3. TEST DATA

The results of FMVSS 111 compliance tests that were conducted on the 2010 Toyota Venza 5-Door MPV on June 3, 2010 through June 11, 2010 to determine compliance with FMVSS 111, "Rearview Mirrors (other than School Buses)" are presented in this section.

VEHICLE INSPECTION AND IDENTIFICATION

TEST VEHICLE INFORMATION AND OPTIONS

NHTSA No.	CA5105	Anti-Lock Brakes
Make	Toyota	All Wheel Drive
Model	Venza	Power Steering
Body Style	5 Door MPV	Driver Front Airbag
Vin No.	4T3ZA3BB2AV021370	Driver Side Airbag
Color	Black	Driver Head Airbag
Delivery Date	5/18/2010	Driver Curtain Airbag
Odometer (Miles)	352	Pass. Airbag
Dealer	Gene Messer Toyota	Pass. Side Airbag
Transmission	Auto	Pass. Head Airbag
Final Drive	Front	Pass. Curtain Airbag
Type/No. Cyl.	4	Pre-Tensioners
Engine Disp. (L)	2.7	Load Limiters
Engine Placement	Transverse	Bucket Seats
Tire Press./ Max (Front)	270 kPa	Cold Tire Press. (Front)
Tire Press./ Max (Rear)	270 kPa	Cold Tire Press. (Rear)
Recommended Tire Size	P245/55R19	Tilt Steering
Tire Size on vehicle	P245/55R19	Automatic Door Locks
Air Conditioning	Yes	Power Windows
Disc Brakes (Front)	Yes	Power Seats
Disc Brakes (Rear)	Yes	Other

DATA FROM MANUFACTURER

Manufactured By	Toyota Motor Manufacturing	GVWR (kg)	2245
Ivanulaciuleu by	Kentucky, Inc.	GAWR Front (kg)	1400
Date of Manufacture	Nov-09	GAWR Rear (kg)	1230

TEST VEHICLE ATTITUDES (mm)

ATTITUDE	LF	RF	LR	RR				
As Delivered	835	838	846	845				
As Tested	819	822	815	812				
Rearview Mirror	1338							

Yes No Yes Yes Yes No Yes Yes Yes No Yes Yes Yes Yes 220 kPa 220 kPa Yes Yes Yes Yes N/A

DATA SHEET NO. 1... (Continued)

Vehicle Information							
Year	2010	Make	Toyota				
Model	Venza	Body Style	5 Door MPV				
NHTSA No.	CA5105	VIN	4T3ZA3BB2AU021370				
Test Date	6-03-10	Temperature	84				

LEGEND: LE = Left Eye; RE = Right Eye; P = Neck Pivot Point, SRP = Seating Reference Point

COORDINATE SYSTEM:

- X = Longitudinal Dimension
- Y = Lateral Dimension
- Z = Vertical Dimension

Positive Values are as follows:

- X = Forward of Reference Point
- Y = Outboard of Reference Point (to driver's side)
- Z = Above Reference Point

Provide Reference Point or Body Fiduciary Point that dimensions below are measured from. (Point should be usable by laboratory personnel, i.e., center of an anchorage bolt, door jam latch, etc.).

COORDIN- ATES	LEFT SIDE MIRROR			INSIDE MIRROR			RIGHT SIDE MIRROR		SRP	
	P1	LE1	RE1	P2	LE2	RE2	P3	LE3	RE3	
X		145.3	165.4		158.3	129.2		177.8	138.5	
Y		-419.4	-481.1		-449.6	-507.8		-451.1	-502.8	
Z		404.6	404.6		404.4	404.4		402.5	402.5	
Mirror Mfr., Model And Part No.	8 Mirror 87940	ed Manuf Assembl Assy, Ou View, LH 0-0T010, 8 0, 87940-(y ter RR 37940-	Mirror 87	ex Corpor Assy, Inn View 7810-0T02 7810-0703	er RR 20	Integrated Manufacturing & Assembly Mirror Assy, Outer RR View, LH 87910-0T010, 87910- 0T020, 87910-0T021		y ter RR 37910-	
SRP Travel and Eye- Ilipse										

Reference Point – Center of the driver's side front door upper striker bolt.

DATA SHEET NO. 1... (Continued)

Date of Inspection/Identification	6-03-10
Types of Rearview Mirrors	
Inside Rearview	Unit Magnification
Driver' Side Outside	Unit Magnification
Passenger's Side Outside	Convex
Location and Description of Fiducial Marks	See previous page
Maximum Number of Occupants	5

RESULTS OR RECEIVING INSPECTION:

TEST STATUS: PASSED —	Х	FAILED —	
-----------------------	---	----------	--

CONDITIONS:

DISPOSITION/ACTION:

REMARKS:

Mr. Jonathan F. Williams	DATE:	6-03-10
Mr. Michael L. Dunlap	DATE:	7-09-10

MOUNTING AND TILTING ADEQUACY TEST

Vehicle Information				
Year 2010 Make Toyota				
Model	Venza	Body Style	5 Door MPV	
NHTSA No.	CA5105	VIN	4T3ZA3BB2AU021370	
Test Date	6-03-10	Temperature	84	

MIRROR MOUNTING PROVIDES A STABLE SUPPORT	PASS	FAIL	CONDITIONAL
INSIDE REARVIEW MIRROR	Х		
DRIVER SIDE OUTSIDE MIRROR	Х		
PASSENGER SIDE OUTSIDE MIRROR	Х		

OUTSIDE MIRRORS FREE OF SHARP POINTS OR EDGES	PASS	FAIL
DRIVER SIDE OUTSIDE MIRROR	X	
PASSENGER SIDE OUTSIDE MIRROR	Х	

MIRROR IS ADJUSTABLE VERTICALLY & HORIZONTALLY	PASS	FAIL	CONDITIONAL
INSIDE REARVIEW MIRROR	Х		
DRIVER SIDE OUTSIDE MIRROR	Х		
PASSENGER SIDE OUTSIDE MIRROR	Х		

DRIVER'S OUTSIDE MIRROR ADJUSTABLE FROM THE DRIVER'S SEATED POSITION	PASS	FAIL
DRIVER SIDE OUTSIDE MIRROR	Х	

MIRROR ADJUSTMENT ANGLE	V+	V-	H+	H-
INSIDE REARVIEW MIRROR	18	-50	63	-63
DRIVER SIDE OUTSIDE MIRROR	14.5	-10.8	-6	-30
PASSENGER SIDE OUTSIDE MIRROR	13.5	-11.5	48	18

THIS SECTION IS RESERVED FOR MPVs, TRUCKS AND BUSES, OTHER THAN SCHOOL BUSES, <u>NOT</u> CONFORMING TO PASSENGER CAR REQUIREMENTS

A VIEW TO THE REAR PASS FAIL CONDITIONAL
DE MIRROR N/A
UTSIDE MIRROR N/A

TEST STATUS	PASSED —	Х	FAILED —	
RECORDED BY:	Mr. Jonathan F. Willi	iams	DATE:	6-03-10
APPROVED BY:	Mr. Michael L. Dunla	p	DATE:	7-09-10

DATA SHEET NO. 3 FIELD OF VIEW TEST - INSIDE REARVIEW MIRROR

Vehicle Information					
Year 2010 Make Toyota					
Model	Venza	Body Style	5 Door MPV		
NHTSA No.	IHTSA No. CA5105 VIN		4T3ZA3BB2AU021370		
Test Date	6-03-10	Temperature	84		

Е	Distance from center of mirror to projected eye point location =	660mm
А	Distance from rear of vehicle to projected eye point location =	<u>3747mm</u>
X1	Distance from rear of vehicle to field of view grid =	8212mm
Z1	Vertical distance to lowest point of field of view at distance X1	<u>673mm</u>
Z2	Height of center of mirror =	1338mm

X2 Distance from rear of vehicle where the road surface is first visible $X2 = [(Z2 \times X1) + (Z1 \times A)]/(Z2 - Z1) =$ (S111 REQUIREMENT = 61m maximum) 20.315m

EYE LOCATION	MONOCULAR DATA (ALR & ARL ARE ANGLES)				
	YL (mm)	ALR (°)	ARL (°)		
LEFT EYE POINT	YLL =1351	YRL =2291		10.8	
RIGHT EYE POINT	YLR =2070	YRR =1961	9.8		

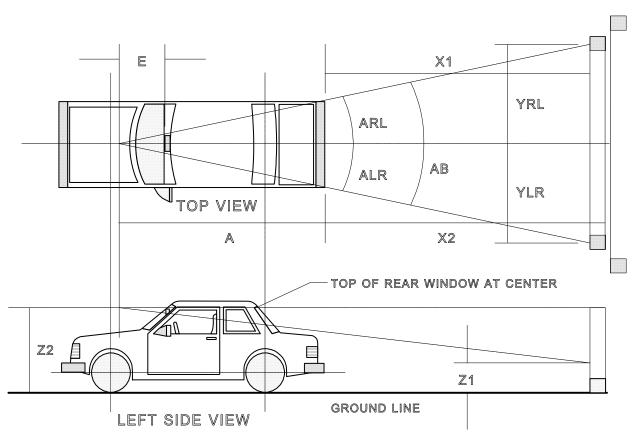
CALCULATED HORIZONTAL AMBINOCULAR VIEW ANGLE (AB)

ANGLE AB = ANGLE ALR + ANGLE ARL

ALR = TAN - [1YLR/(X1 + A)] ARL = TAN - [1YRL/(X1 + A)]

ANGLE AB = **20.6**° (S111 REQUIREMENT = 20 degrees minimum)

TEST STATUS PASSED —	X	FAILED —	
----------------------	---	----------	--



INSIDE REARVIEW MIRROR FIELD OF VIEW TEST GRID AND MARKER SETUP

DATA SHEET NO. 3... (Continued)

DRIVER SIDE MIRROR (S5.2)

MIRROR OBSCURED BY UNWIPED PORTION OF WINDSHIELD	YES NO _X
HEIGHT OF TARGET DISC ON MIRROR	<u>1179mm</u>
DISTANCE OF TARGET DISC ON MIRROR FROM VEHICLE TANGENT PLANE	18mm
TARGET DISC LOCATION RELATIVE TO VEHICLE TANGENT PLANE	Inboard (Inboard or Outboard)
ENTIRE TRIANGULAR TEST TARGET AREA ON SCREEN VISIBLE	YES X NO
MIRROR PROTRUDES BEYOND VEHICLE TANGENT PLANE	YES <u>X</u> NO
PROTRUSION REQUIRED TO MEET FIELD OF VIEW REQUIREMENT	YES <u>X</u> NO

TEST STATUS	PASSED —	X	FAILED —	

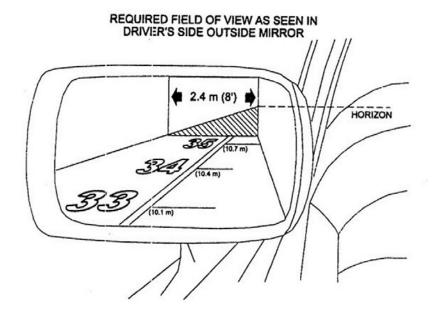
PASSENGER SIDE MIRROR (S5.3 or MFG. OPTION)

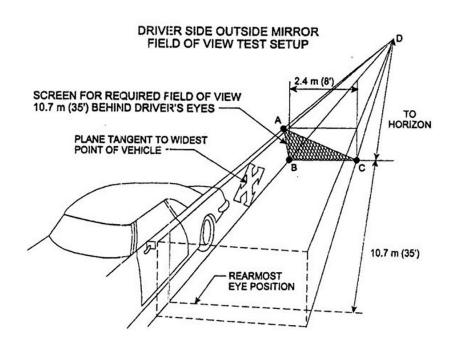
PASSENGER SIDE MIRROR TYPE (convex or unit magnification) Convex

REMARKS:

VEHICLE ATTITUDE AND GROUND LEVEL WERE RAISED 4" (101.6) TO PERFORM THE TEST.

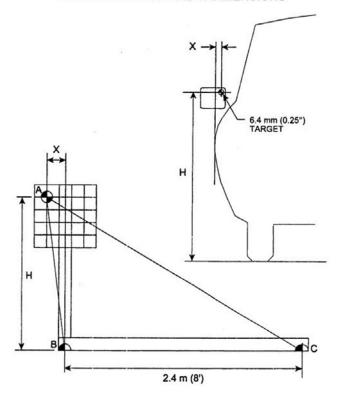
RECORDED BY:	Mr. Jonathan F. Williams	DATE:	6-03-10
APPROVED BY:	Mr. Michael L. Dunlap	DATE:	7-09-10

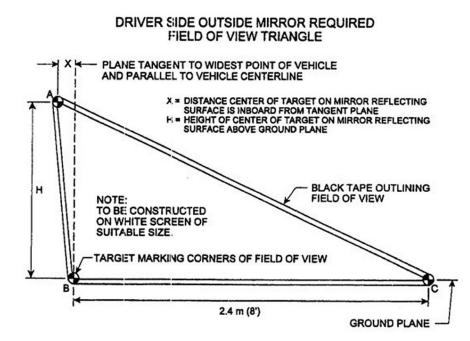




DATA SHEET NO. 3... (Continued)

DRIVER SIDE OUTSIDE MIRROR TARGET DISC LOCATION WITH X AND H DIMENSIONS





REFLECTANCE TEST

Vehicle Information				
Year	2010	Make	Toyota	
Model	Venza	Body Style	5 Door MPV	
NHTSA No.	CA5105	VIN	4T3ZA3BB2AU021370	
Test Date	6-07-10	Temperature	70	

DESCRIPTION OF TEST APPARATUS: THE APPARATUS CONSISTS OF AN INCANDESCENT TUNGSTEN FILAMENT LAMP OPERATING AT A NOMINAL COLOR TEMPERATURE OF 2,856 K, COLLIMATING OPTICS, A SAMPLE HOLDER POSITIONED AT 25°, A SILICON PHOTOCELL, AND A FLUKE 45 DUAL DISPLAY MULTIMETER (CALIBRATION DUE DATE 3-26-08). REFLECTANCE TESTS ARE CONDUCTED IN A 4'X6' WOODEN CABINET PAINTED FLAT BLACK. FOR CONVEX MIRROR A 6" INTEGRATING SPHERE WAS INCORPORATED INTO THE RECEIVER.

MIRROR DESCRIPTION: INTERIOR DAY/NIGHT REARVIEW MIRROR

VOLTAGE READING FROM CALIBRATION (Average Value):

270mV

270

VOLTAGE READING FROM LIGHT REFLECTED BY DAY MIRROR (Average Value): <u>260mV</u>

REFLECTOMETER VOLTAGE READINGS				
	DAY MIRROR	NIGHT MIRROR		
TEST NO. 1	260	248		
TEST NO. 2	260	248		
TEST NO. 3	260	248		
TEST NO. 4	260	248		
TEST NO. 5	260	248		

REFLECTANCE (Day) = Voltage (Refl)/Voltage (Cal) = ______ x 100 = ______ yercent (Min. Required = 35%)

VOLTAGE READING FROM CALIBRATION (Average Value) =

VOLTAGE READING FROM LIGHT REFLECTED BY NIGHT MIRROR (Average Value): 248

REFLECTANCE (Night) = Voltage (Refl)/Voltage (Cal) = ____9185 x 100 = ___91.9 percent (Min. Required = 4%)

NOTE: If meter reading directly in percent is used, record only percent

DATA SHEET NO. 4... (Continued)

MIRROR DESCRIPTION: DRIVER SIDE OUTSIDE MIRROR.

VOLTAGE READING FROM CALIBRATION (Average Value): 270

VOLTAGE READING FROM LIGHT REFLECTED BY DAY MIRROR (Average Value): <u>256</u>

REFLECTOMETER VOLTAGE READINGS		
TEST NO. 1	256	
TEST NO. 2	256	
TEST NO. 3	256	
TEST NO. 4	256	
TEST NO. 5	256	

REFLECTANCE (Day) = Voltage (Refl)/Voltage (Cal) = <u>0.9481</u> x 100 = <u>94.8</u> percent (Min. Required = 35%)

NOTE: If meter reading directly in percent is used, record only percent

DATA SHEET NO. 4... (Continued)

MIRROR DESCRIPTION: PASSENGER SIDE OUTSIDE MIRROR.

VOLTAGE READING FROM CALIBRATION (Average Value): <u>345</u>

VOLTAGE READING FROM LIGHT REFLECTED BY DAY MIRROR (Average Value): <u>350</u>

REFLECTOMETER VOLTAGE READINGS		
TEST NO. 1	352	
TEST NO. 2	352	
TEST NO. 3	352	
TEST NO. 4	352	
TEST NO. 5	352	

 $\begin{array}{l} \text{REFLECTANCE (Day) = Voltage (Refl)/Voltage (Cal) = \underline{1.0233} \\ \text{REFERANCE MIRROR VALUE } \underline{93.4} \\ \text{X} \underline{102.3} \\ \text{(reflectance value) = } \underline{95.5} \\ \text{(Min. Required = 35\%)} \end{array}$

NOTE: If meter reading directly in percent is used, record only percent

TEST STATUS PASSED —	X	FAILED —	
----------------------	---	----------	--

RECORDED BY:	Mr. Jonathan F. Williams	DATE:	6-07-10
APPROVED BY:	Mr. Michael L. Dunlap	DATE:	7-09-10

BREAKAWAY TEST - INSIDE REARVIEW MIRROR

Vehicle Information				
Year	2010	Make	Toyota	
Model	Venza	Body Style	5 Door MPV	
NHTSA No.	CA5105	VIN	4T3ZA3BB2AU021370	
Test Date	6-11-10	Temperature	75	

MOUNTING OF MIRROR (INSIDE) DESCRIPTION: TAB GLUED TO WINDSHIELD. MIRROR BASE SLIPS OVER BASE AND HELD IN PLACE WITH SPRING CLIP.

(Requirement: the mirror shall deflect, collapse or break away when it is subjected to a force of 400 N or less)

TEST	LOAD DIRECTION	MAXIMUM	DISPLACEMENT	PASS	FAIL
NO.	VERTICAL/HORIZONTAL	FORCE (N)	(MM)		
1	0-90 DEGREES	244.0	6.4	Х	
2	+45/90 DEGREES	97.0	23.0	Х	
3	-45/90 DEGREES	338.9	8.7	Х	
4	-45/+45 DEGREES	48.5	22.6	Х	
5	+45/+45 DEGREES	123.5	32.6	Х	
6	+45/-45 DEGREES	56.3	42.6	Х	
7	-45/-45 DEGREES	92.5	20.3	Х	

REMARKS:

DATA SHEET NO. 5... (Continued) BREAKAWAY TEST - INSIDE REARVIEW MIRROR FAILURE TYPE – DESCRIPTION:

FAILURE TYPE – DESCRIPTION:

NONE

TEST STATUS PASSED — X FAILED —

REMARKS:

RECORDED BY:	Mr. Jonathan F. Williams	DATE:	6-11-10
APPROVED BY:	Mr. Michael L. Dunlap	DATE:	7-09-10

UNIT MAGNIFICATION AND CONVEX MIRROR TESTS

Vehicle Information				
Year	2010	Make	Toyota	
Model	Venza	Body Style	5 Door MPV	
NHTSA No.	CA5105	VIN	4T3ZA3BB2AU021370	
Test Date	6-08-10	Temperature	70	

DRIVER'S SIDE & INSIDE REARVIEW MIRRORS:

DRIVER SIDE MIRROR				
TEST POSITION	DIAL READINGS			
1	0			
2	0			
3	0			
4	0			
5	0			
6	0			
7	0			
8	0			
9	0			
10	0			

INSIDE MIRROR				
TEST POSITION	DIAL READINGS			
1	0			
2	0			
3	0			
4	0			
5	0			
6	0			
7	0			
8	0			
9	0			
10	0			

All dial indicator readings for unit magnification mirrors must be zero.

DATA SHEET NO. 6... (Continued) UNIT MAGNIFICATION AND CONVEX MIRROR TESTS

PASSENGER SIDE REARVIEW MIRROR:

TEST POSITION	DIAL READINGS (inches) Passenger	RADIUS OF CURVATURE (mm)	DEVIATION BETWEEN THE AVERAGE RADIUS OF CURVATURE AND THE TEST POSITION RADIUS OF CURVATURE (mm)	PERCENT DEVIATION FROM THE AVERAGE RADIUS OF CURVATURE
1	.0054	1320.0	32.4	2.5
2	.0060	1190.6	97	7.5
3	.0054	1320.0	32.4	2.5
4	.0057	1253.7	33.9	2.6
5	.0054	1320.0	32.4	2.5
6	.0056	1272.4	15.2	1.2
7	.0054	1320.0	32.4	2.5
8	.0055	1299.5	11.9	0.9
9	.0053	1347.9	60.3	4.7
10	.0058	1231.9	55.7	4.3
Average Ra	dius of Curvature	1287.6	Greatest Percent Deviation	7.5

CONVERSION TABLE FROM SPHEROMETER DIAL READING TO RADIUS OF CURVATURE

REMARKS:

DATA SHEET NO. 6... (Continued)

UNIT MAGNIFICATION AND CONVEX MIRROR TESTS

PASSENGER'S SIDE REARVIEW MIRROR

IF CONVEX, ARE THERE ANY DISCONTINUITIES IN THE SLOPE OF THE MIRROR SURFACE	YES_	N	NO <u>X</u> OV
IF CONVEX, ARE THE WORDS, "OBJECTS IN THE MIRROR ARE CLOSER THAN THEY APPEAR " PRESENT	YES_	<u>x</u>	NO
IF CONVEX, MEASURE LETTER HEIGHT OF WORDS		5	mm
IF CONVEX, LETTERS ARE NOT < 4.8 mm OR > 6.4 mm HIGH	YES_	X	NO
IF CONVEX, RADIUS OF CURVATURE NOT < 889 mm OR > 1651 mm	YES_	X	NO
IF CONVEX, THE GREATEST PERCENT DEVIATION FROM AVERAGE RADIUS OF CURVATURE IS \pm 12.5 %	YES_	X	_NO
IF UNIT MAGNIFICATION, ALL DIAL READINGS ARE ZERO \pm 0.	YES_	X	NO

NOTE: PASSENGER MIRROR NOT REQUIRED

TEST STATUS	PASSED —	X	FAILED —	
-------------	----------	---	----------	--

RECORDED BY:	Mr. Jonathan F. Williams	DATE:	6-08-10
APPROVED BY:	Mr. Michael L. Dunlap	DATE:	7-09-10

MIRROR REFLECTIVE SURFACE AREA TEST

Vehicle Information				
Year	2010	Make	Toyota	
Model	Venza	Body Style	5 Door MPV	
NHTSA No.	CA5105	VIN	4T3ZA3BB2AU021370	
Test Date	6-08-10	Temperature	70	

MPVs, TRUCKS & BUSES (OTHER THAN SCHOOL BUSES)

DATA TABLE FOR SURFACE AREA

MIRRORS	AREA (cm ²)	REQUIREMENT		RES	JLTS
		GVWR <u><</u> 4536 kg	GVWR <u>></u> 4536 kg	PASS	FAIL
Outside Driver's Side	177	126 cm ²	323cm ²	X	
Outside Passenger Side	173	126 cm ²	323 cm ²	x	

MIRRORS LOCATED SO AS TO PROVIDE DRIVER A VIEW TO THE REAR:

LEFT SIDE

YES X NO _____

RIGHT SIDE YES X NO

TEST STATUS PASSED —	X	FAILED —	
----------------------	---	----------	--

REMARKS: For informational purpose only. There is no surface area requirement for passenger cars.

RECORDED BY:	Mr. Jonathan F. Williams	DATE:	6-08-10
APPROVED BY:	Mr. Michael L. Dunlap	DATE:	7-09-10

TEST SUMMARY-FMVSS 111-REARVIEW MIRRORS

Vehicle Information			
Year	2010	Make	Toyota
Model	Venza	Body Style	5 Door MPV
NHTSA No.	CA5105	VIN	4T3ZA3BB2AU021370
Test Date	6-11-10	Temperature	N/A

PASSENGER VEHICLE TESTING:

OUTSIDE DRIVER SIDE MIRROR	PASS	FAIL	COMMENTS
STABLE SUPPORT	Х		
DOES NOT PROTRUDE BEYOND VEHICLE BODY	Х		
NOT OBSCURED BY UNWIPED PORTION OF WINDSHIELD	X		
ADJUSTABLE BY TILTING	Х		
ADJUSTABLE FROM DRIVER SEAT	Х		
FREE OF SHARP EDGES	Х		
FIELD-OF-VIEW	Х		
REFLECTANCE	Х		
UNIT MAGNIFICATION	Х		

INSIDE REARVIEW MIRROR	PASS	FAIL	COMMENTS
STABLE SUPPORT	Х		
ADJUSTABLE BY TILTING	Х		
FIELD-OF-VIEW	Х		
REFLECTANCE	Х		
BREAK AWAY	Х		
UNIT MAGNIFICATION	Х		

OUTSIDE PASSENGER MIRROR *	PASS	FAIL	COMMENTS
STABLE SUPPORT	Х		
ADJUSTABLE BY TILTING	Х		
FREE OF SHARP EDGES	Х		
UNIT OR CONVEX			Convex
LABELING	Х		
REFLECTANCE	Х		

* MIRROR NOT REQUIRED

APPENDIX A

PHOTOGRAPHS



FIGURE 1: LEFT FRONT 3/4 VIEW



FIGURE 2: LEFT SIDE VIEW



FIGURE 3: RIGHT REAR ¾ VIEW





111-KAR-10-003

2010 TOYOTA VENZA NHTSA NO. CA5105 FMVSS NO. 111 FIGURE 5: MANUFACTURER'S LABEL



FIGURE 6:TIRE PLACARD







FIGURE 9: INSIDE REARVIEW MIRROR AND MOUNTING




FIGURE 10:TEST SET-UP



FIGURE 11:CAMERA SET-UP FOR PHOTOGRAPHING REFERENCE BOARD



2010 TOYOTA VENZA FIGURE 12: OVERALL SET-UP AND INSTRUMENTATION FOR MIRROR BREAK- AWAY TEST NHTSA NO. CA5105 FMVSS NO. 111



FIGURE 13:CLOSE-UP OF MIRROR BREAK- AWAY TEST

2010 TOYOTA VENZA

NHTSA NO. CA5105 FMVSS NO. 111



111-KAR-10-003



FIGURE 15: MIRROR SET-UP FOR AREA MEASUREMENT



FIGURE 16:LEFT EYE FIELD OF VIEW TEST (INSIDE MIRROR)





FIGURE 17:REFERENCE BOARD FOR INSIDE MIRROR, LEFT EYE

A-17



FIGURE 18: RIGHT EYE FIELD OF VIEW TEST (INSIDE MIRROR)



2010 TOYOTA VENZA NHTSA NO. CA5105 FMVSS NO. 111

FIGURE 19:REFERENCE BOARD FOR INSIDE MIRROR, RIGHT EYE

111-KAR-10-003




FIGURE 20:LEFT EYE FIELD OF VIEW TEST (DRIVER SIDE MIRROR)




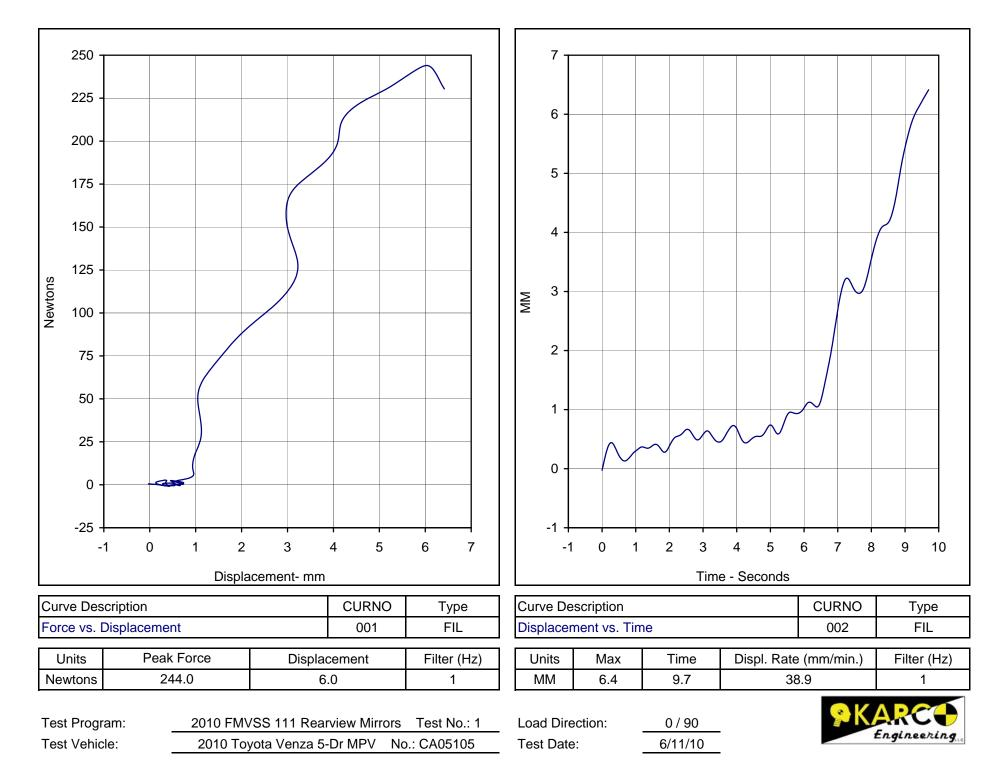
FIGURE 21:RIGHT EYE FIELD OF VIEW TEST (DRIVER SIDE MIRROR)

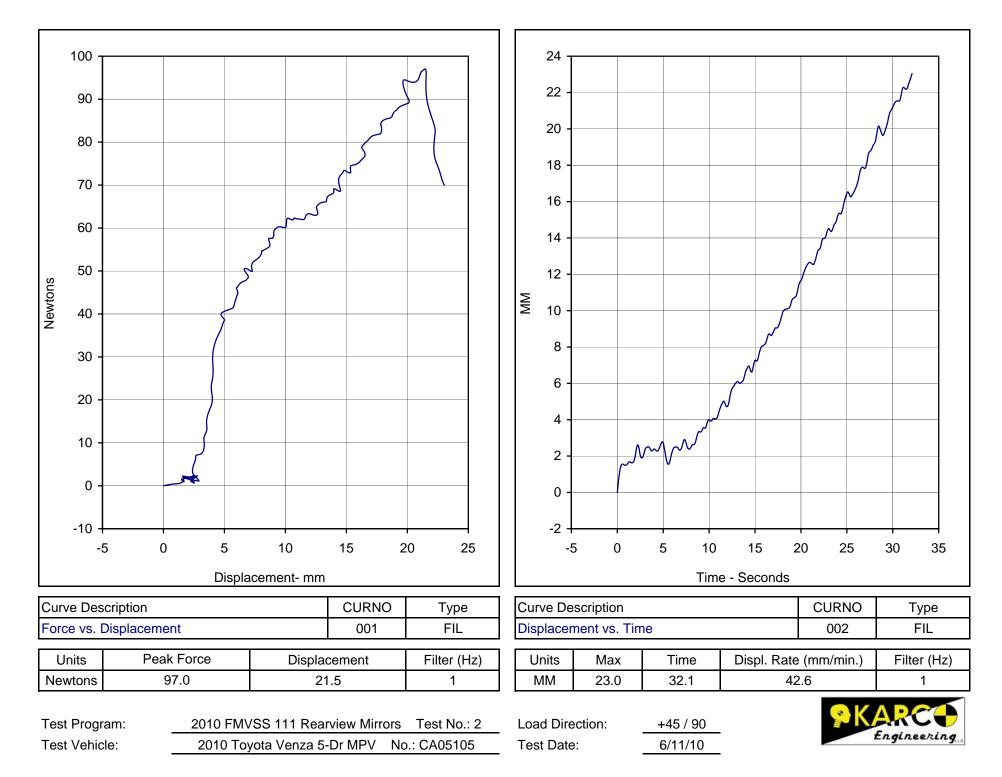
111-KAR-10-003

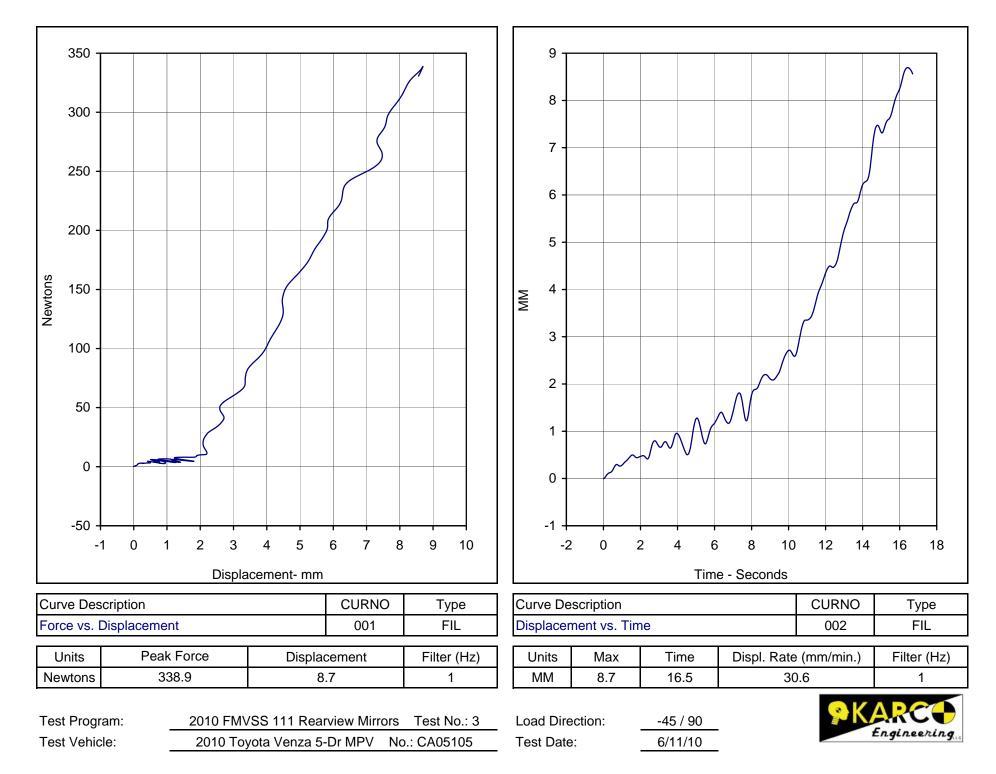


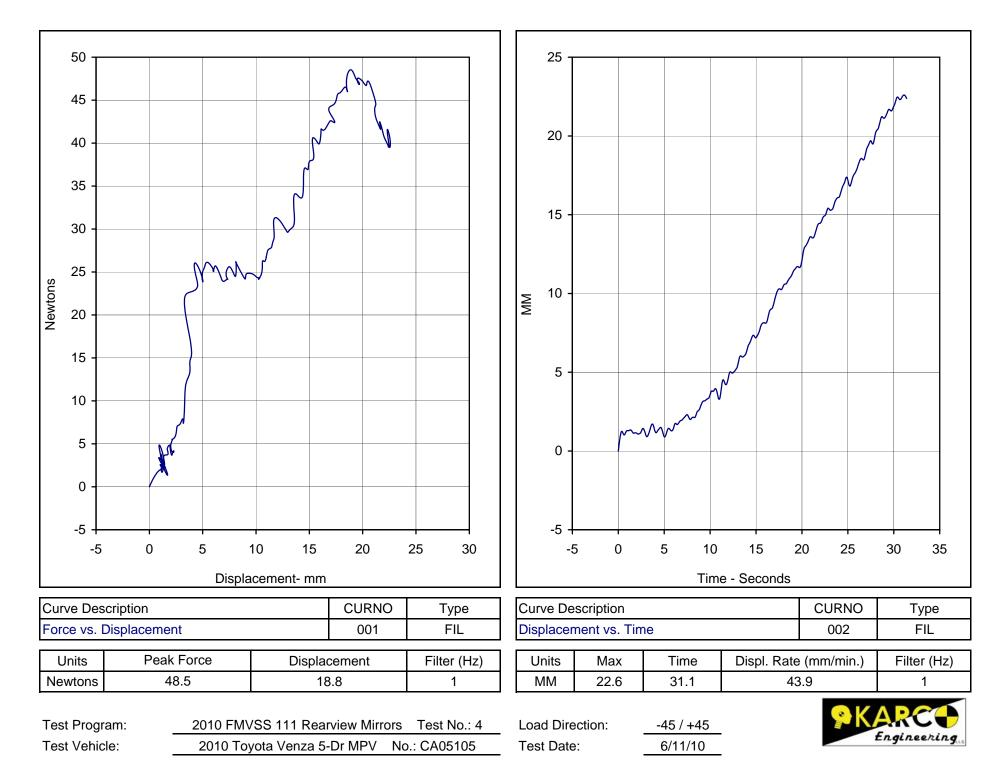
FIGURE 22:REFERENCE BOARD FOR DRIVER SIDE MIRROR

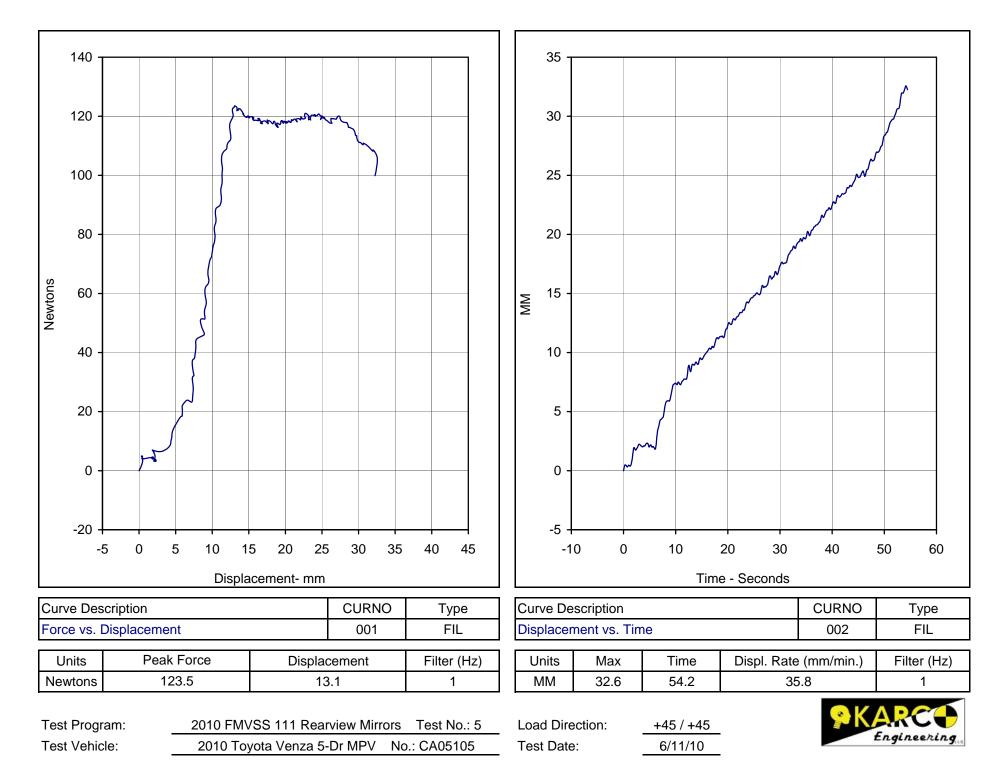
APPENDIX B

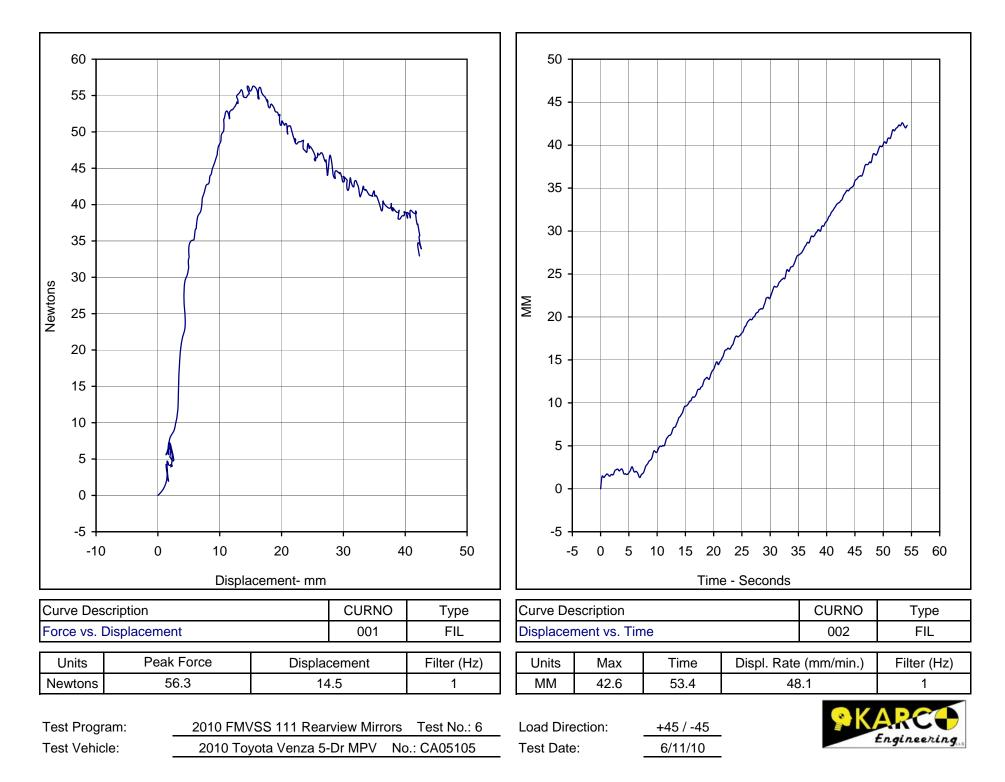


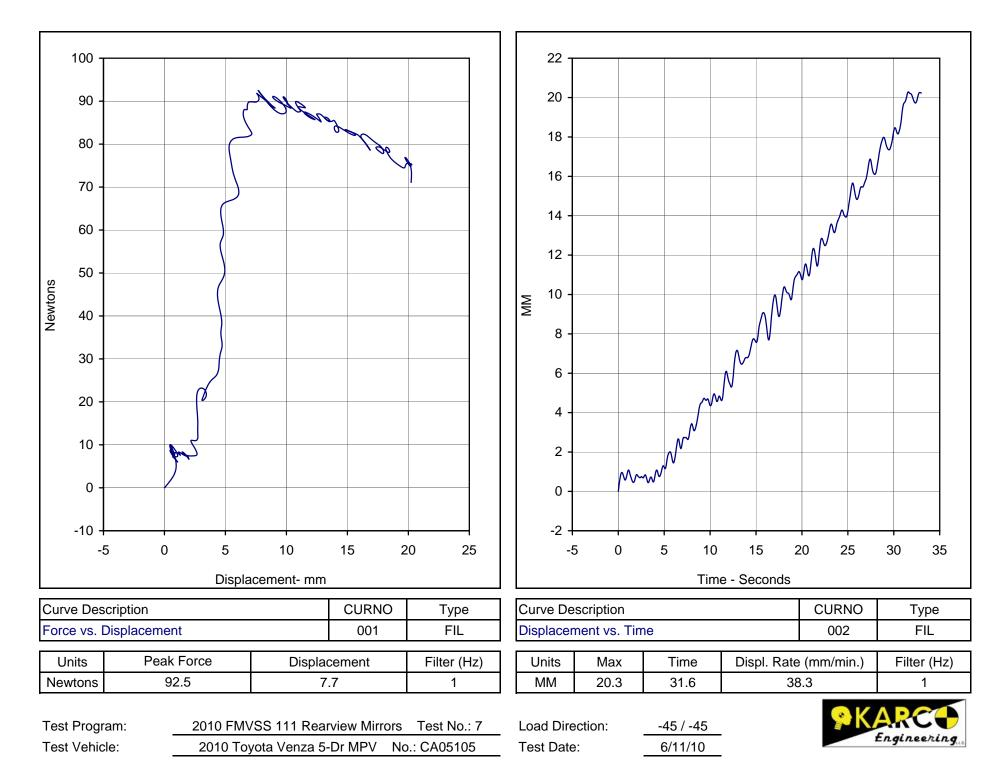












APPENDIX C

TEST EQUIPMENT LIST AND CALIBRATION INFORMATION

2010 FMVSS 111 Rearview Mirrors Test Equipment List 6/11/10 2010 Toyota Venza 5-Dr MPV

Description	Manufacturer	Model No.	Serial No.	Limit	Accuracy	Cal. Date	Due Cal.
Hydraulic Pump	Lincoln	T-3825-C	2460952	8 gpm @ 2700 psi	N/A	N/A	N/A
Computer	Panasonic	CF-71	8IMAA01852	N/A	N/A	N/A	N/A
TDAS	DTS	TDAS	DM0100	N/A	SAE J211	11/25/09	11/25/10
Load Cell	Interface	1500ASK-300	230965A	1334 N	± 1.0%	5/12/10	5/12/11
Displacement Xdcr.	Celesco	PTX101-0030	J0654652	76 CM	± 1.0%	5/10/10	5/10/11



APPENDIX D

EYELIPSE LOCATIONS SUPPLIED BY MANUFACTURER

VEHICLE INFORMATION / TEST SPECIFICATIONS

FMVSS No. 111

Vehicle Make/Model/Year: ______Toyota Venza 2010

Driver's Eye Reference Points:

Coordinate System:

X = Longitudinal Dimension

Y = Lateral Dimension

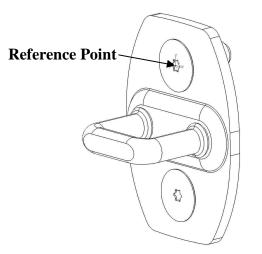
Z = Vertical Dimension

Positive Values are as follows:

- X = Forward of Reference Point
- Y = Outboard of Reference Point (to driver's side)
- Z = Above Reference Point

Provide Reference/Body Fiducial Point that dimensions below are measured from. Point must be easily accessible and usable by test laboratory personnel, i.e. seat track mounting bolt, seat belt anchorage bolt, door latch at B pillar striker. (Provide sketch of reference point if necessary.)

Reference point: Center of the driver's side front door upper striker bolt



COORDINATES	LEFT SIDE MIRROR		INSIDE MIRROR		RIGHT SIDE MIRROR	
	LE1 (left eye)	RE1 (right eye)	LE2	RE2	LE3	RE3
x	145.3	165.4	158.3	129.2	177.8	138.5
Y	-419.4	-481.1	-449.6	-507.8	-451.1	-502.8
z	404.6	404.6	404.4	404.4	402.5	402.5
Mirror Mfr.	Integrated Manufacturing & Assembly		Gentex Corporation		Integrated Manufacturing & Assembly	
Model	Mirror Assy, Outer RR View, LH		Mirror Assy, Inner RR View		Mirror Assy, Outer RR View, RH	
Part No.	87940-0T010 87940-0T020 87940-0T021		87810-0T020 87810-07030		87910-0T010 87910-0T020 87910-0T021	