## SAFETY COMPLIANCE TESTING FOR FMVSS NO. 110 TIRE SELECTION AND RIMS

CHRYSLER GROUP LLC 2012 FIAT 500 TWO-DOOR PASSENGER CAR NHTSA NO. CC0500

U.S. DOT SAN ANGELO TEST FACILITY 131 COMANCHE TRAIL, BUILDING 3527 GOODFELLOW AFB, TEXAS 76908



August 23, 2011

**FINAL REPORT** 

#### PREPARED FOR

U. S. DEPARTMENT OF TRANSPORTATION
NATIONAL HIGHWAY TRAFFIC SAFETY ADMINISTRATION
ENFORCEMENT
OFFICE OF VEHICLE SAFETY COMPLIANCE
1200 NEW JERSEY AVENUE, S.E.
WEST BUILDING, FOURTH FLOOR, NVS-220
WASHINGTON, D.C. 20590

This publication is distributed by the National Highway Traffic Safety Administration in the interest of information exchange. Opinions, findings and conclusions expressed in this publication are those of the author(s) and not necessarily those of the Department of Transportation or the National Highway Traffic Safety Administration. The United States Government assumes no liability for its contents or use thereof.

If trade or manufacturers' names or products are mentioned, it is only because they are considered essential to the object of the publication and should not be construed as an endorsement.

Acceptance Date: 8/23/11

**Technical Report Documentation Page** 

1. Report No.	2. Government Acc	ces	sion No.	3. Recipient's C	atalog No.	
110-STF-11-008						
				5.0 (0.1)		
4. Title and Subtitle				5. Report Date	1	
Fig. I Dan and at ENAVOOR	10 440 0	<b>.</b>	- C C	August 23, 201		
Final Report of FMVSS N	•		_	6. Performing C	rganization Code	
2012 Fiat 500 Two-door	Passenger Car, NH	I S/	A No.			
CC0500				STF		
7. Author(s)				8. Performing C	rganization Report No.	
Jack Stewart, Junior Sys	tems Analyst					
Todd P. Groghan, Safety	Compliance Engine	eer		STF-DOT-11-1	10-008	
Kenneth H. Yates, Safety						
9. Performing Organizati				10. Work Unit N	lo (TRAIS)	
	on ramo ana maaro	,00		To: Work officer	(110.10)	
U.S. DOT San Angelo Te	est Facility			44 0 1 1	Onerot Ne	
131 Comanche Trail, Bui				11. Contract or	Grant No.	
I	•					
Goodfellow AFB, Texas				42 Type of Der	ant and Dariad Cayanad	
12. Sponsoring Agency N	Name and Address			13. Type of Kep	oort and Period Covered	
Linited Ctates Department	at of Transportation			Final Took Done	. u.t	
United States Departmen	•			Final Test Report		
National Highway Traffic				June 21, 2011		
Office of Vehicle Safety (		20		14. Sponsoring Agency Code		
1200 New Jersey Avenu	e, SE					
Washington, DC 20590				NVS-220		
15. Supplementary Notes	S					
,,,						
16. Abstract						
Compliance tests were c	onducted on the sub	oiec	t 2012 Fia	at 500 two-door r	passenger car in	
accordance with the spec						
No. TP-110P-03 for the o						
were as follows: NONE.			3110. 110	oomphanoo. Te	iot idiidioo idoniiiiod	
17. Key Words			18 Dietr	ibution Statemen	t	
17. Rey Words			10. Disti	ibution Statemen		
Compliance Testing			Conicc	of this report are	available from:	
Safety Engineering			Copies	n tilis report are o	avaliable ITOITI.	
FMVSS NO. 110			NILITOA :	Taabaiaal Inform	otion Comings	
FINIVSS NO. 110				SA Technical Information Services		
			NPO-41			
				w Jersey Avenue	e, S.E.	
			•	ton, DC 20590		
				<u> is@dot.gov</u>		
			FAX: 20	2-493-2833		
19. Security Classificatio	n (of this report)	21	. Number	of Pages	22. Price	
		37				
UNCLASSIFIED						
20. Security Classificatio	n (of this page)					
UNCLASSIFIED	UNCLASSIFIED					

Form DOT F 1700.7 (8-72)

### **TABLE OF CONTENTS**

SE	ECTION	PAGE				
1	Introduction					
2	Test Procedure and Summary of Results					
3	Test Data3					
4	Test Equi	oment List and Calibration Information				
5	Photograp	ohs				
	Figure 5.1 5.2	<ul> <li>3/4 Front View from Left Side of Vehicle</li> <li>3/4 Rear View from Right Side of Vehicle</li> </ul>				
	5.3 5.4 5.5 5.6 5.7	Vehicle Certification Label Vehicle Placard Tire Showing Brand Tire Showing Model Tire Showing Size, Load Index, and Speed Symbol				
	5.7 5.8 5.9 5.10 5.11	Tire Showing Size, Load Index, and Speed Symbol Tire Showing Max Load Rating and Max Inflation Pressure Tire Showing Serial Number Rim Contour for Full Width of Cross Section Right Front Rim Showing Manufacturer, Date of Manufacture, Size, Designation for Source of Published Dimensions, DOT Symbol and Other Rim Markings				
	5.12 5.13 5.14 5.15 5.16	Right Front Rim Showing Other Rim Markings Vehicle Front Seats Ballasted for Normal, Full, and Maximum Loads Vehicle Rear Seat Ballasted for Full and Maximum Loads Vehicle Trunk Ballasted for Maximum Load Vehicle on Weight Scales				

#### INTRODUCTION

#### 1.1 PURPOSE OF COMPLIANCE TEST

A 2012 Fiat 500 passenger car was tested to determine if the vehicle was in compliance with the requirements of FMVSS No. 110. All tests were conducted in accordance with NHTSA, Office of Vehicle Safety Compliance (OVSC) Laboratory Test Procedure TP-110P-03, dated August 31, 2007.

#### 1.2 <u>TEST VEHICLE</u>

The test vehicle was a 2012 Fiat 500 two-door passenger car. Nomenclatures applicable to the test vehicle are:

A. Vehicle Identification Number: 3C3CFFAR4CT102456

B. NHTSA Number: CC0500

C. Manufacturer: Chrysler Group LLC

D. Manufacture Date: 02/2011

#### 1.3 TEST DATE

The test vehicle was tested June 21, 2011.

#### TEST PROCEDURE AND SUMMARY OF RESULTS

#### 2.1 TEST PROCEDURE

Prior to test, the test vehicle was inspected for completeness, systems operability and appropriate fuel and liquid levels, i.e. oil and coolant. The vehicle was then photographically documented. The right front and left rear wheels were removed from the vehicle. Pertinent information on the tires and rims furnished with the vehicle was recorded and tires and rims were photographed.

The vehicle tire placard was photographed and checked for compliance to location, format, and information requirements. Subsequent events included weighing the vehicle to establish delivered curb weight and the distribution of weight on the front and rear axles and each wheel position. Vehicle was ballasted to Normal Load weight, Full Occupant Load weight, and Maximum Vehicle Load weight. At each step of the ballasting procedure, data was recorded. Ballast was photographically documented for the Normal, Full, and Maximum Vehicle Load weights. The tires and rims labeled and installed on the vehicle were verified to be appropriate for the loading and load ratings of the vehicle. The owner's manual was checked for all required information on placard, tire loading, and general tire and loading parameters.

#### 2.2 SUMMARY OF RESULTS

The data indicate compliance of the Fiat 500 with all requirements tested.

TEST DATA

### **DATA SUMMARY SHEET**

VEHICLE MAKE/MODEL/BODY STYLE:	2012 Fiat 500 two-door p	assenger car
VEHICLE NHTSA NUMBER: CC0500	VIN: 3C3CFF	AR4CT102456
VEHICLE TYPE: passenger car	DATE OF MANUFACTU	RE: 02/2011
LABORATORY: U.S. DOT San Angelo Test	Facility	
PASSENGER CAR REQUIREMENTS		PASS/FAIL
General (Data Sheet 2)		
The vehicle is equipped with tires that meet the of S139. (S110, S4.1)	requirements	PASS
Tire Load Limits (Data Sheet 5)		
The vehicle maximum load on the tire shall not maximum load rating as marked on the sidewal	•	
The vehicle normal load on the tire is not greated 94 percent of the load rating at the vehicle man recommended cold inflation pressure for that tire	ufacturer's	PASS
Placard and Tire Inflation Pressure Label (Da	ata Sheets 4 and 5)	
The placard and tire inflation pressure label (if placated correctly, and display the information are (S110, S4.3)	•	PASS
No inflation pressure other than the maximum pressure may be shown on the placard and, if a label unless as required. (S110, S4.3.4)	PASS	
Rim (Data Sheet 3)		
Each rim is constructed to the dimensions of a application. (S110, S4.4.1(a))	rim specified for the	PASS
Vehicle rims retain deflated tires during a contro (S110, S4.4.1(b))	olled brake application.	See <u>Remarks</u>
Owner's Manual (Data Sheet 6)		
Owner's manual or other document has discuss Loading and Tires. (575.6 (a)(4))	sion of Vehicle Placard	PASS
Owner's manual includes exact statement relation Determining Correct Load Limits." (575.6(a)(5))	•	PASS
REMARKS: The rim retention test required by not executed on the subject Fiat 500.	/ FMVSS No.110, paragrap	oh S4.4.1(b) was

## DATA SHEET 1 TEST VEHICLE INFORMATION/RECEIVING INSPECTION

VEHIC	CLE MAKE/M	ODEL/BO	DY S	ΓYLE:	2012 Fiat 5	00 tw	o-door passenger car
VEHICLE NHTSA NUMBER: CC0500				0500	TEST	DATE	E:June 21, 2011
VIN:	3C3CFFA	R4CT1024	56		MANUFA	CTUF	RE DATE: 02/2011
GV	/WR: <u>1,49</u>	97 kg (3,30	00 lb)				51 kg (1,874 lb) 10 kg (1,785 lb)
SEAT	ING POSITIO	NS: FI	RONT	MID	N/A RE	EAR _	2
ODO	METER READ	DING AT S	TART	OF TEST:	126 km (	78 mi)	<u>.                                    </u>
ENGI	NE DATA:		<u>4</u> C	Cylinders	1.4 Liter	S	Cubic Inches
TRAN	ISMISSION D	ATA:	A	utomatic	X Man	ual	5_ No. of Speeds
FINAL	DRIVE DAT	A:	F	Rear Drive	X Fron	t Drive	e 4 Wheel Drive
INSTA	ALLED VEHIC	CLE EQUIF	PMEN	T:			
Х	Air Conditionir	ng	Χ	Traction Con	trol	Χ	Clock
	Tinted Glass		Χ	Tachometer			Roof Rack
Х	Power Steerin	g	Χ	Cruise Contro	ol		Console
Х	Power Windov	ws	Х	Rear Window	v Defroster	Х	Driver Air Bag
Х	Power Door L	ocks		Sun Roof or	Т-Тор	Х	Passenger Air Bag
	Power Seat(s)	)	Х	Tilt Steering	Wheel	Х	Side Air Bag(s)
Х	Power Brakes		Χ	Stereo		Х	Front Disc Brakes
Х	Antilock Brake	System		Telephone		Х	Rear Disc Brakes
	Navigation Sy	stem		Trailer Hitch			Other -
REMA	ARKS: None						
	ORDED BY:	Todd P. (			D,	ATE:	June 21, 2011
APPF	APPROVED BY: Kenneth H. Yates						

### DATA SHEET 2 VEHICLE TIRE IDENTIFICATION

VEHICLE MAKE/MODE	L/BODY STYLE:	2012 Fiat 500 two-door passenger car					
VEHICLE NHTSA NUME	BER: <u>CC0500</u>	VIN:3C3	CFFAR4CT102456				
LABORATORY: U.S. I	OOT San Angelo Test	Facility TEST DATE	:June 21, 2011				
All tires on the vehicle (excluding the spare) are the same size: (X)YES ()NO							
Tire Sidewall	Right Front	Left Rear (If different)	Spare Tire (If different)				
Manufacturer and Model	Continental ContiProContact		This vehicle is not equipped with a spare.				
Tire Size Designation	185/55R15						
Load Index/Speed Symbol	82H	· -					
Maximum Inflation Pressure	350 kPa (51 psi)						
Maximum Load Rating	475 kg (1,047 lb)						
Tread/Traction/Temperature	500/AA/A						
Tires Have "DOT" Markings	Yes						
Righ	Front <u>P58X3X442</u> t Rear <u>P58X3X442</u> Spare <u>None</u>		P58X3X44110 P58X3X44110				
DATA INDICATES COMPLIANCE: PASS/FAIL: PASS							
REMARKS: This vehicle	REMARKS: This vehicle is not equipped with a spare tire.						
RECORDED BY: Toda APPROVED BY: Kenr	I P. Groghan neth H. Yates	DATE: _	June 21, 2011				

## DATA SHEET 3 VEHICLE RIM IDENTIFICATION

VEHICLE MAKE/MODEL/BODY STYLE:	2012 Fiat 500 to	wo-door passenger car
VEHICLE NHTSA NUMBER: CC0500	VIN:	3C3CFFAR4CT102456
LABORATORY: U.S. DOT San Angelo	Test Facility TEST D	ATE:June 21, 2011
Rim Markings (if available):	Right Front	Left Rear
Manufacturer's Name, Symbol or Trademark	Ronal	
Rim Size	15x6	
Date of Manufacture	05:02:112:5	
Does Rim contain 'DOT' symbol? (YES/NO)	Yes See Figures 5.11 &	
Other Rim Markings	5.12	
Rim Inspection Comments:		
Rim Size:		
Tire Size	Measured Rim Width	Measured Rim Diameter
Right Front Wheel 185/55R15	15.2 cm (6 in)	38.1 cm (15 in)
Left Rear Wheel185/55R15	_15.2 cm (6 in)_	38.1 cm (15 in)
Does stamped rim size (if available) agree Right front rim: (X)YES ()NO		size? X)YES ()NO
Installed rims are suitable for installed tires	s? (X)YES ()N	0
Reference document: 2008 European T	yre & Rim Technical	
Organization Yea	ırbook	
DATA INDICATES COMPLIANCE:		PASS/FAIL: PASS
REMARKS: None		
RECORDED BY: Todd P. Groghan	DA	ATE: June 21, 2011
APPROVED BY: Kenneth H. Yates		·

## DATA SHEET 4 (1 of 2) VEHICLE PLACARD, AND TIRE INFLATION PRESSURE LABEL

 VEHICLE MAKE/MODEL/BODY STYLE:
 2012 Fiat 500 two-door passenger car

 VEHICLE NHTSA NUMBER:
 CC0500
 VIN:
 3C3CFFAR4CT102456

 LABORATORY:
 U.S. DOT San Angelo Test Facility
 TEST DATE:
 June 21, 2011

#### **Identification of Vehicle Labeling**

	Yes/No	Location	PASS/FAIL
1. Certification Label	Yes	Driver's door	PASS
2. Vehicle Placard	Yes	Driver's side B-pillar	PASS
3. Tire Inflation Pressure Label	No		

#### **Vehicle Placard**

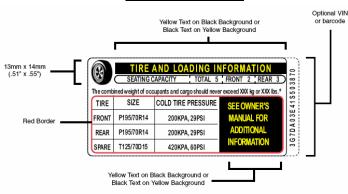


FIGURE 1 (70 FR 14425)

**Vehicle Placard** has the exact color and format as specified in Figure 1 and text is in English language. ( )YES (X)NO

Vehicle Placard is permanently affixed. (X)YES ()NO

#### **Vehicle Placard Information:**

Combined weight of occupants and cargo 340 kg (750 lb)

Seating Capacity: Total 4 Front 2 Rear 2

Is the number of belted seating positions the same as the labeled seating capacity? ( X )YES ( )NO

Is the tire size and pressure provided? (X)YES ()NO

Note: Axes on table for 'Front/Rear/Spare' and 'Original Tire Size and Cold Tire Inflation Pressure' are reversed, but all required information is present.

# DATA SHEET 4 (2 of 2) VEHICLE PLACARD, AND TIRE INFLATION PRESSURE LABEL

#### **Vehicle Placard Tire Information:**

	Tire size:	Front	185/55R15	Rear	185/55R15
	Tire Inflation Pressure:	Front	230 kPa (33 psi)	Rear	210 kPa (30 psi)
	Are the sizes of the insta	lled tires	s the same as the size ( X )YES		
	Is the labeled cold tire inf	•	•	s than t	the sidewall labeled
	Front axle: (X)YE	•		: (X	)YES ( )NO
DATA IND	DICATES COMPLIANCE:			PAS	SS/FAIL: PASS
REMARKS	S: None				

RECORDED BY: Todd P. Groghan DATE: June 21, 2011

APPROVED BY: Kenneth H. Yates

# DATA SHEET 5 (1 of 4) CURB WEIGHT, NORMAL LOAD WEIGHT & MAXIMUM VEHICLE WEIGHT

VEHICLE MAKE/MODEL/BODY STYLE:	2012 Fiat 500 two-door passenger car				
VEHICLE NHTSA NUMBER: CC0500	VIN: <u>3C3CFFAR4CT102456</u>				
LABORATORY: U.S. DOT San Angelo Test	Facility TEST DATE: June 21, 2011				
Full Fluid Levels: Fuel Full Coolant Full	ull_ Other Fluids* Full_				
* Transmission, windshield washer, brake, and en	gine oil.				
Tire Pressures: LF 230 kPa (33 psi)	LR 210 kPa (30 psi)				
RF <u>230 kPa (33 psi)</u>	RR 210 kPa (30 psi)				
A. MEASURED CURB WEIGHT WITH INSTALLED OPTIONS AND ACCESSORIES					
LF <u>347 kg (766 lb)</u>	LR 195 kg (431 lb)				
RF337 kg (742 lb)	RR198 kg (436 lb)				
Front Axle 684 kg (1,508 lb)	Rear Axle393 kg (867 lb)				
Total Vehicle 1,077	' kg (2,375 lb)				
B. MEASURED VEHICLE NORMAL LOAD \	WEIGHT				
(1) Seating Capacity from Vehicle Pl	acard = Total 4 Front 2 Rear 2				
(2) Normal Load Number of Occupants (Table in Section 10) = 2					
Occupant Distribution: Front	Seat 2 Second Seat 0				
(3) Total Normal Occupant Load: <u>136 kg (300 lb)</u> [# of occupants x 68 KG per occupant]					
(4) Measured Normal Load on Axles	:				
LF381 kg (840 lb)	LR230 kg (507 lb)				
RF 370 kg (816 lb)	RR 232 kg (512 lb)				
Front Axle751 kg (1,656 lb)_	Rear Axle 462 kg (1,019 lb)				
Total Vehicle 1,213 kg	g (2,675 lb)				

# DATA SHEET 5 (2 of 4) CURB WEIGHT, NORMAL LOAD WEIGHT & MAXIMUM VEHICLE WEIGHT

(5)	Calcula	ited V	ehicle Normal/	Load or	n the Tire:		
	Front 7	Γires	[measured fror	nt axle n	ormal load/2] =	376 kg (828 l	b)
	Rear T	Tires	[measured rea	r axle no	ormal load/2] = _	231 kg (510 l	<u>b)</u>
(6)		C	Calculated 94%	of tire lo	oad rating at recor	mmended cold	inflation pressure:
						FRONT	REAR
	Load r	rating	at recommend	d cold in	flation pressure=	445 kg (981 l	lb) 415 kg (915 lb)
				94%	of load rating =	418 kg (922 l	lb) 390 kg (860 lb)
	Vehic	le No	ormal Load on t	the Tire	must not be great	er than 94% of	Load Rating Value.
					J	PASS/F	_
			[B.(5) <b.< td=""><td>(6)]</td><td>Front Tires</td><td>PASS</td><td>3</td></b.<>	(6)]	Front Tires	PASS	3
					Rear Tires	PASS	<u> </u>
C.	MEASUF	RED '	VEHICLE WEI	GHT WI	TH FULL OCCUF	PANT LOAD	
	(1)	Sea	iting Capacity f	rom Pla	card:		
			Total _	4	Front 2	Rear 2	
	(2)		Occupant Loa f total occupan		2 kg (600 lb) C.(1) x 68 KG per	occupant]	
	(3)	Mea	asured Vehicle	Weight	with Full Occupar	it Load:	
		LF	390 kg (859	9 lb)	_ LF	R288 kg (6	34 lb)
		RF	382 kg (842	2 lb)	_ RF	R290 kg (64	40 lb)
	Front	Axle	772 kg (1,7	01 lb)	_ Rear Axl	e <u>578 kg (1</u>	,274 lb)
			Total	Vehicle	1,350 kg (2,97	5 lb)	

# DATA SHEET 5 (3 of 4) CURB WEIGHT, NORMAL LOAD WEIGHT & MAXIMUM VEHICLE WEIGHT

D	<b>MEASURED</b>	MAYIMIIM	VEHICL F		WEIGHT
υ.	MILASUNLD	IVIAAIIVIUIVI	V LI IIGEL	- LUAD	VVLIGITI

[D.(5)<D.(6)]

(1)	Vehicle Capacity Weight (from լ	olacard):	340 kg (750 lb)			
(2)	Full Occupant Load (from C.(2))	): 	272 kg (600 lb)			
(3)	Luggage/Cargo Load (subtract	(2) from (1)):	68 kg (150 lb)			
(4)	Measured Vehicle Maximum Lo	ad on Axles:				
	LF 390 kg (859 lb)  RF 378 kg (834 lb)  Front Axle 768 kg (1,693 lb)  Total Vehicle		650 kg (1,432 lb)			
(5)	(5) Calculated Vehicle Maximum Load on the Tire:  Front Tires [measured front axle maximum load/2] = 384 kg (847 lb)  Rear Tires [measured rear axle maximum load/2] = 325 kg (716 lb)					
(6)	Tire Sidewall Maximum Load F	atings:				
		Front	Rear			
	Installed Tire Size	185/55R15	185/55R15			
	Max. Load Rating on Sidewall	475 kg (1,047 lb)	475 kg (1,047lb)			
Vehicle Maximum Load on the tire must not be greater than the Maximum Load Rating Marked on the Tire Sidewall.						

Front Tires

**Rear Tires** 

PASS/FAIL

PASS

**PASS** 

# DATA SHEET 5 (4 of 4) CURB WEIGHT, NORMAL LOAD WEIGHT & MAXIMUM VEHICLE WEIGHT

(7)	Tire Load Ratings at Vehicle Plac Recommended Cold Tire Inflation		essure Label	
	Labeled Tire Size	Front Axle 185/55R15	Rear Axle 185/55R15	
	Labeled Cold Inflation Pressure	230 kPa (33 psi)	210 kPa (30 psi)	
	Load Rating at This Pressure	445 kg (981 lb)	415 kg (915 lb)	
	Reference used to obtain Load	Rating: 2008 Europea	an Tyre & Rim Technical	
		Organization	Yearbook	
	le Normal Load on the Tire must no ed Cold Tire Inflation Pressure.	ot be greater than the T	Γire Load Rating at the	
			PASS/FAIL	
	[B.(5) <d.(7)]< td=""><td>Front Tires</td><td>_PASS_</td></d.(7)]<>	Front Tires	_PASS_	
		Rear Tires	PASS_	
	le Maximum Load on the tire must ed Cold Tire Inflation Pressure.	not be greater than the	e Tire Load Rating at the	
			PASS/FAIL	
	[D.(5) <d.(7)]< td=""><td>Front Tires</td><td>PASS_</td></d.(7)]<>	Front Tires	PASS_	
		Rear Tires	PASS	
DATA INDIC	ATES COMPLIANCE:		PASS/FAIL: PASS	
NLIVIANNO.	INOLIG			
RECORDED	BY: Todd P. Groghan	DATE:	June 21, 2011	

APPROVED BY: Kenneth H. Yates

# DATA SHEET 6 (1 of 2) OWNER'S MANUAL REQUIREMENTS

VEHICLE MAKE/	MODEL/BOD	Y STYLE:	2012	Fiat 500 4-door բ	oassenger car	
VEHICLE NHTS	NUMBER:	CC0500	VIN	: 3C3CFF	AR4CT102456	
LABORATORY:	U.S. DOT S	an Angelo T	est Facility	TEST DATE:	June 21, 2011	

### **Owner's Manual Discusses:**

Part 575.6(a) Paragraph	Required Discussion Topic	Discussed in Manual? (YES/NO)	Page Numbers
(4)(i)	Tire labeling, including a description and explanation of each marking on the tires provided with the vehicle, and information about the location of the Tire Identification Number (TIN).	Yes	2 - 5
(4)(ii)	(A) Description and explanation of recommended cold tire inflation pressure.	Yes	6, 13
	(B) Description and explanation of FMVSS NO. 110 Vehicle Placard and Tire Inflation Pressure Label and their location(s).	Yes	7, 8
	(C) Description and explanation of adverse safety consequences of under-inflation including tire failure.	Yes	12
	(D) Description and explanation for measuring and adjusting air pressure to achieve proper inflation.	Yes	13
(4)(iii)	(4)(iii)  Glossary of tire terminology, including "cold tire pressure," maximum inflation pressure," and "recommended inflation pressure," and all non-technical terms defined in S3 of FMVSS NO. 110 & 139.		6
(4)(iv)	(4)(iv) Tire care, including maintenance and safety practices.		18 - 20
(4)(v)	(A) Description and explanation of locating and understanding load limit information, total load capacity, seating capacity, towing capacity, and cargo capacity.	Yes	8, 9
	(B) Description and explanation for calculating total and cargo load capacities with varying seating configurations including quantitative examples showing/illustrating how the vehicle's cargo and luggage capacity decreases as the combined number and size of occupants increases.	Yes	9 - 11
	(C) Description and explanation for determining compatibility of tire and vehicle load capabilities.	Yes	9, 19, 20
	(D) Description and explanation of adverse safety consequences of overloading on handling and stopping and on tires.	Yes	10, 12

## DATA SHEET 6 (2 of 2) OWNER'S MANUAL REQUIREMENTS

The follo	owing statement, i	in the Engli	ish language,	is p	rovided	ve	rbatim i	n the	Owner's
Manual.	Reference Part 5	75.6(a)(5)	YES (	( X )	NO (	)	)		

Steps for Determining Correct Load Limit --

DATA INDICATES COMPLIANCE:

APPROVED BY: Kenneth H. Yates

- (1) Locate the statement "The combined weight of occupants and cargo should never exceed XXX kg or XXX lbs." on your vehicle's placard.
- (2) Determine the combined weight of the driver and passengers that will be riding in your vehicle.
- (3) Subtract the combined weight of the driver and passengers from XXX kg or XXX lbs.
- (4) The resulting figure equals the available amount of cargo and luggage load capacity. For example, if the "XXX" amount equals 1400 lbs. and there will be five 150 lb passengers in your vehicle, the amount of available cargo and luggage load capacity is 650 lbs. (1400-750 (5x150) = 650 lbs.)
- (5) Determine the combined weight of the luggage and cargo being loaded on the vehicle. That weight may not safely exceed the available cargo and luggage load capacity calculated in Step 4.
- (6) If your vehicle will be towing a trailer, load from your trailer will be transferred to your vehicle. Consult this manual to determine how this reduces the available cargo and luggage load capacity of your vehicle.

REMARKS: The owner's manual for this vehicle is on DVD, but a Tire Information					
Supplement is provided in paper form.					
RECORDED BY:	Todd P. Groghan	DATE:	June 21, 2011		

PASS/FAIL: PASS

### TEST EQUIPMENT LIST AND CALIBRATION INFORMATION

		MODEL/		NEXT
<b>EQUIPMENT</b>	DESCRIPTION	SERIAL NO	CAL. DATE	CAL. DATE
FLOOR SCALES	INTERCOMP SW	PART #100156	7/21/2010	7/21/2011
(VEHICLE &	DELUXE SCALES	SERIAL #27032382		
BALLAST)				
AIR PRESSURE	ASHCROFT	MODEL #D1005PS	12/17/2010	12/17/2011
GAUGE	GENERAL PURPOSE	02L 100 PSI		
	DIGITAL GAUGE	SERIAL #20017398-		
		01		

SECTION 5
PHOTOGRAPHS



2012 FIAT 500 NHTSA NO. CC0500 FMVSS NO. 110

FIGURE 5.1 3/4 FRONT VIEW FROM LEFT SIDE OF VEHICLE



2012 FIAT 500 NHTSA NO. CC0500 FMVSS NO. 110

FIGURE 5.2 3/4 REAR VIEW FROM RIGHT SIDE OF VEHICLE



FIGURE 5.3 VEHICLE CERTIFICATION LABEL



FIGURE 5.4 VEHICLE PLACARD



2012 FIAT 500 NHTSA NO. CC0500 FMVSS NO. 110

FIGURE 5.5 TIRE SHOWING BRAND



2012 FIAT 500 NHTSA NO. CC0500 FMVSS NO. 110

FIGURE 5.6 TIRE SHOWING MODEL



2012 FIAT 500 NHTSA NO. CC0500 FMVSS NO. 110

FIGURE 5.7 TIRE SHOWING SIZE, LOAD INDEX, AND SPEED SYMBOL



2012 FIAT 500 NHTSA NO. CC0500 FMVSS NO. 110

FIGURE 5.8 TIRE SHOWING MAX LOAD RATING AND MAX INFLATION PRESSURE



2012 FIAT 500 NHTSA NO. CC0500 FMVSS NO. 110

FIGURE 5.9 TIRE SHOWING SERIAL NUMBER





FIGURE 5.10 RIM SHOWING RIM CONTOUR FOR FULL WIDTH OF CROSS SECTION













2012 FIAT 500 NHTSA NO. CC0500 FMVSS NO. 110

FIGURE 5.11 RIGHT FRONT RIM SHOWING MANUFACTURER, DATE OF MANUFACTURE, SIZE, DESIGNATION FOR SOURCE OF PUBLISHED DIMENSIONS, DOT SYMBOL, AND OTHER RIM MARKINGS













2012 FIAT 500 NHTSA NO. CC0500 FMVSS NO. 110

FIGURE 5.12 RIGHT FRONT RIM SHOWING OTHER RIM MARKINGS



FIGURE 5.13 VEHICLE FRONT SEATS BALLASTED FOR NORMAL, FULL, AND MAXIMUM LOADS




FIGURE 5.14 VEHICLE REAR SEAT BALLASTED FOR FULL AND MAXIMUM LOADS



2012 FIAT 500 NHTSA NO. CC0500 FMVSS NO. 110

FIGURE 5.15 VEHICLE TRUNK BALLASTED FOR MAXIMUM LOAD



2012 FIAT 500 NHTSA NO. CC0500 FMVSS NO. 110

FIGURE 5.16 VEHICLE ON WEIGHT SCALES