REPORT NUMBER: 201-CAL-09-03

SAFETY COMPLIANCE TESTING FOR FMVSS 201 OCCUPANT PROTECTION IN INTERIOR IMPACT

GENERAL MOTORS CORPORATION 2009 CHEVROLET MALIBU

NHTSA NUMBER: C90102

CALSPAN TEST NUMBER: 8885-03

CALSPAN TRANSPORTATION SCIENCES CENTER P.O. BOX 400 BUFFALO, NEW YORK 14225



Test Date: February 19, 2009

FINAL REPORT

PREPARED FOR:

U. S. DEPARTMENT OF TRANSPORTATION
National Highway Traffic Safety Administration
Enforcement
Office of Vehicle Safety Compliance
Mail Code: NVS-220
1200 New Jersey Ave, SE
Washington, DC 20590

This publication is distributed by the U. S. Department of Transportation, National Highway Traffic Safety Administration, in the interest of information exchange. The opinions, findings and conclusions expressed in this publication are those of the author(s) and not necessarily those of the Department of Transportation or the National Highway Traffic Safety Administration. The United States Government assumes no liability for its contents or use thereof. If trade or manufacturers' names or products are mentioned, it is only because they are considered essential to the object of the publication and should not be construed as an endorsement. The United States Government does not endorse products or manufacturers.

Prepared by:	Janu 9 Granki
	James Czarnecki, Project Engineer
Approved by:	David Travele
	David Travale, Program Manager Transportation Science Center
Approval Date:	July 30, 2009

ii 8885-03

TECHNICAL REPORT STANDARD TITLE PAGE

	<u>INICAL REPORT STANDA</u>	KD IIILE	PAGE		
1. Report No. 2. Gov 201-CAL-09-03	vernment Accession No.	3. Rec	ipient's Catalog No.		
4. Title and Subtitle		5. Rep	ort Date		
Final Report of FMVSS 201 Complia			February 19, 2009		
2009 Chevrolet Malibu NHTSA No	. C90102	6. Per	forming Organization	Code	
			CAL		
7. Author(s)		8. Per	forming Organization		
David J. Travale, Program Man		Rep	Report No.		
James Czarnecki, Project Engin	eer		8885-03		
9. Performing Organization Name and A	ddress	10. We	ork Unit No.		
Calspan Corporation					
4455 Genesee Street		11. Ca	ontract or Grant No.		
Buffalo, New York 14225			DTNH22-06-C-000)31	
12. Sponsoring Agency Name and Addre	ess	13. Ty	pe of Report and Perio	od Covered	
U.S. Department of Transportat	ion		Final Report		
National Highway Traffic Safety	Administration (February 2009		
Office of Vehicle Safety Compli	ance				
Mail Code: NVS-220			onsoring Agency Code	?	
1200 New Jersey Ave., SE,					
Washington, D.C. 20590			NVS-220		
15. Supplementary Notes					
16. Abstract					
Compliance tests were conducted on the solding of Vehicle Safety Compliance Test failures identified were as follows:	t Procedure TP-201-02 for dete				
Test failures identified were as follows: None 17. Key Words 18. Distribution Statement					
				om:	
			Copies of this report are available from: National Highway Traffic Safety Administration		
			NHTSA Technical Reference Division, NPO-411 1200 New Jersey Ave., SE		
		Washington, DC 20590 Email: tis@nhtsa.dot.gov			
			3-2833		
19. Security Classif. (of this report) UNCLASSIFIED	20. Security Classif. (of this p UNCLASSIFIED		21. No. of Pages	22. Price	
C1.02.2531125	-1102 200 II IDD			L	

Form DOT F1700.7 (8-69)

iii 8885-03

TABLE OF CONTENTS

<u>Section</u>		Page No.
1	PURPOSE AND TEST PROCEDURE	1-1
2	SUMMARY OF INTERIOR IMPACTS AND DATA PLOTS	2-1
3	SUMMARY OF INTERIOR PROTECTION RESULTS	3-1
APPENDIX A	PHOTOGRAPHS	A-1
APPENDIX B	INTERIOR COMPARTMENT CALCULATIONS	B-1
APPENDIX C	DATA PLOTS	C-1

iv 8885-03

LIST OF DATA SHEETS

DATA SHEET	<u>DESCRIPTION</u>	PAGE NO.
2-1	TEST VEHICLE RECEIVING INSPECTION DATA SHEET	2-2
2-2	HEADFORM IMPACT TEST RESULTS INSTRUMENT PANEL	2-3
2-3	HEADFORM IMPACT TEST RESULTS SEAT BACKS	2-4
2-4	SUN VISOR AND ARMREST EVALUATION	2-5
2-5	DOOR LATCH EVALUATION	2-6
2-6	SUMMARY OF RESULTS	2-7

v 8885-03

SECTION 1

PURPOSE AND TEST PROCEDURE

This head impact compliance test is part of the FMVSS 201 Occupant Protection in Interior Impact Test Program sponsored by the National Highway Traffic Safety Administration (NHTSA) under Contract No. DTNH22-06-C-00031. The purpose of this impact compliance test was to determine whether the subject vehicle, a 2009 Chevrolet Malibu, NHTSA No. C90102, meets the performance requirements of FMVSS 201, Occupant Protection in Interior Impact. The compliance test was conducted using the requirements found in the OVSC Laboratory Test Procedure No. TP-201-02 dated March 3, 1989.

1-1 8885-03

SECTION 2

SUMMARY OF OCCUPANT PROTECTION IN INTERIOR IMPACTS

A 2009 Chevrolet Malibu, NHTSA No. C90102, was impacted at various locations throughout its instrument cluster/dash panel and seat back area by a 6.8 kg (15 lb.), 165 mm (6.5 inch) diameter steel headform. A total of four (4) impacts were performed in this test series. The target area impacts were chosen by the NHTSA Contracting Officer's Technical Representative (COTR). The four (4) chosen impact points were:

Seat Back / Head Rest Area

Instrument Panel Cluster Area

Airbag Cover / Dash Panel Area (2 impacts)

The selected impact areas on the test vehicle appeared to comply with the performance requirements of FMVSS 201.

The 165 mm (6.5 inch) diameter steel headform weighed 6.8 kg (15 lb.) and had an accelerometer mounted along the centerline of the head.

One (1) channel of data for each target impact test was recorded on a Keyser-Threde data acquisition system. Data plots can be found in Appendix C along with still photographs can be found in Appendix A of this report.

To document each target area impact test, one 35mm camera picture was taken pre- and post-test at various locations to view the headform contact with the selected target areas.

2-1 8885-03

TEST VEHICLE RECEIVING INSPECTION DATA SHEET

VEHICLE YEAR/MAKE/MODEL/STYLE:	2009 Chevrolet Malibu
NHTSA NO.:	C90102
VIN:	1G1ZG57B89F127475
DATE OF MANUFACTURE:	08/08 (SEE CERTIFICATION LABEL)
COLOR:	White
ODOMETER READING:	35
LABORATORY:	Calspan
TEST DATE:	February 19, 2009

NUMBER OF SEATING POSITIONS:

FRONT: 2 REAR: 3

INSTRUMENT PANEL:

NOTE UNUSUAL FEATURES: None

TYPE OF FRONT SEATS:

BENCH: - BUCKET: X SPLIT BACKS: -

TYPE OF HEAD RESTRAINTS:

FIXED: - ADJUSTABLE: X

VEHICLE EQUIPPED WITH ARMRESTS?

NO: - YES: X NUMBER: 3

LOCATION: Front and Rear Door Panels and Center Console Arm Rest

VEHICLE EQUIPPED WITH SUN VISORS?

NO: - YES: X

VEHICLE EQUIPPED WITH INTERIOR DOOR LATCHES?

NO: - YES: X NUMBER: 3

LOCATION: Glove Box, Floor Console and Storage Bin

2-2 8885-03

HEAD FORM IMPACT TEST RESULTS INSTRUMENT PANEL

VEHICLE YEAR/MAKE/MODEL/STYLE:	2009 Chevrolet Malibu
NHTSA NO.:	C90102
VIN:	1G1ZG57B89F127475
DATE OF MANUFACTURE:	08/08 (SEE CERTIFICATION LABEL)
COLOR:	White
ODOMETER READING:	35
LABORATORY:	Calspan
TEST DATE:	February 19, 2009

IMPACT LOCATI	VELOCITY	PEAK			
TARGET	X (mm)	Y (mm)	ANGLE (degrees)	(kph)	ACCELERATION (3 ms Clip) Gs
Center Cluster below Storage Bin	2488	14	36	18.75	48.19
Left Side of Airbag Cover	2432	263	49	18.60	57.48
Right Side of Airbag Cover	2442	514	49	18.62	56.89

REFERENCE POINT: The front centerline of the vehicle is the starting coordinate (0,0,0) at ground level.

REMARKS:

2-3 8885-03

HEAD FORM IMPACT TEST RESULTS SEAT BACKS

VEHICLE YEAR/MAKE/MODEL/STYLE:	2009 Chevrolet Malibu
NHTSA NO.:	C90102
VIN:	1G1ZG57B89F127475
DATE OF MANUFACTURE:	08/08 (SEE CERTIFICATION LABEL)
COLOR:	White
ODOMETER READING:	35
LABORATORY:	Calspan
TEST DATE:	February 19, 2009

IMPACT LOCATION AND NUMBER				VELOCITY	PEAK
TARGET	X (mm)	Y (mm)	ANGLE (degrees)	(kph)	ACCELERATION (3 ms Clip) Gs
Seat Back Head Restraint	3547	354	31	23.61	41.34

REFERENCE POINT: The front centerline of the vehicle is the starting coordinate (0,0,0) at ground level.

2-4 8885-03

SUNVISOR AND ARMREST EVALUATION

VEHICLE YEAR/MAKE/MODEL/STYLE:	2009 Chevrolet Malibu
NHTSA NO.:	C90102
VIN:	1G1ZG57B89F127475
DATE OF MANUFACTURE:	08/08 (SEE CERTIFICATION LABEL)
COLOR:	White
ODOMETER READING:	35
LABORATORY:	Calspan
TEST DATE:	February 19, 2009

SUN VISOR INFORMATION:

1	Are cun vicore	constructed of or	covered with	energy ahe	orbing material?
1.	AIC SUII VISUIS	constructed of or	COVERED WITH	chergy abs	oromig materiar:

YES (PASS): X

NO (FAIL): -

2. Are any edges statically contactable by a spherical 165 mm (6.5 inch) diameter head form of radius less than 31.75 mm (1.25 inch)?

YES (FAIL): -

NO (PASS): X

ARMREST INFORMATION:

A. FIXED ARMREST

1. Is it constructed of energy absorbing material with the capability of laterally deflecting 50.8 mm (2 inches) without contacting any underlying rigid material?

YES: N/A

NO: N/A

2. Is it constructed of energy absorbing material that deflects or collapses within 31.75 mm (1.25 inches) of the rigid test panel surface without contacting underlying rigid material between 12.7 mm inches (0.50) and 31.75 mm (1.25 inches) from the panel which has a vertical height of less than 25.4 mm (1 inch)?

YES: N/A

NO: N/A

3. Does it provide adequate pelvic area impact protection?

YES: X

NO: -

4. Does it meet at least one of the criteria No. 1 to 3?

YES (PASS): X

NO (FAIL): -

B. FOLDING ARMREST

Is it made of or covered with energy absorbing material? Or does it meet at least one of the criteria No. 1 to 3?

YES (PASS): X

NO (FAIL): -

2-5 8885-03

DOOR LATCH EVALUATION

VEHICLE YEAR/MAKE/MODEL/STYLE:	2009 Chevrolet Malibu
NHTSA NO.:	C90102
VIN:	1G1ZG57B89F127475
DATE OF MANUFACTURE:	08/08 (SEE CERTIFICATION LABEL)
COLOR:	White
ODOMETER READING:	35
LABORATORY:	Calspan
TEST DATE:	February 19, 2009

LATCH ENGAGEMENT INTERFERENCE

DESCRIPTION OF LATCH LOCATION	NO LOAD	10G HORIZONTAL TRANSVERSE	10G VERTICAL	30G HORIZONTAL LONGITUDINAL
Storage Bin	N/A	N/A	N/A	N/A
Floor Center Console	N/A	N/A	N/A	N/A
Glove Box	N/A	N/A	N/A	N/A

(APPENDIX B CONTAINS CALCULATION SHEETS WHICH ARE BASED ON MANUFACTURER'S DATA)

2-6 8885-03

SUMMARY OF RESULTS

VEHICLE YEAR/MAKE/MODEL/STYLE:	2009 Chevrolet Malibu	
NHTSA NO.:	C90102	
VIN:	1G1ZG57B89F127475	
DATE OF MANUFACTURE:	08/08 (SEE CERTIFICATION LABEL)	
COLOR:	White	
ODOMETER READING:	35	
LABORATORY:	Calspan	
TEST DATE:	February 19, 2009	

	NUMBER OF IMPACTS	PASS/FAIL
INSTRUMENT PANEL	3	PASSED
SEAT BACK	1	PASSED
SUN VISORS	N/A	PASSED
ARMRESTS	N/A	PASSED
INTERIOR COMPARTMENT DOORS	N/A	N/A

REMARKS:

2-7 8885-03

APPENDIX A

PHOTOGRAPHS

A-1 8885-03

PHOTOGRAPHS

FIGURE	VIEW	
A-1	LEFT SIDE VIEW OF VEHICLE	
A-2	RIGHT SIDE VIEW OF VEHICLE	
A-3	3/4 FRONTAL VIEW FROM LEFT SIDE OF VEHICLE	
A-4	3/4 REAR VIEW FROM RIGHT SIDE OF VEHICLE	
A-5	VEHICLE'S CERTIFICATION LABEL	
A-6	VEHICLE'S TIRE INFORMATION LABEL	
A-7	SUN VISOR CONSTRUCTION	
A-8	ARMREST LEFT FRONT DOOR	
A-9	ARMREST FLOOR CONSOLE	
A-10	ARMREST LEFT REAR DOOR	
A-11	INSTRUMENT PANEL	
A-12	DELINEATED INSTRUMENT PANEL IMPACT ZONE PRE-TEST	
A-13	DELINEATED INSTRUMENT PANEL IMPACT ZONE POST-TEST	
A-14	INSTRUMENT PANEL IMPACT #1 PRE-TEST	
A-15	INSTRUMENT PANEL IMPACT #1 POST-TEST	
A-16	INSTRUMENT PANEL IMPACT #2 PRE-TEST	
A-17	INSTRUMENT PANEL IMPACT #2 POST-TEST	
A-18	INSTRUMENT PANEL IMPACT #3 PRE-TEST	
A-19	INSTRUMENT PANEL IMPACT #3 POST-TEST	
A-20	HEAD RESTRAINT	
A-21	HEAD RESTRAINT IMPACT AREA PRE-TEST	
A-22	HEAD RESTRAINT IMPACT AREA POST-TEST	

A-2 8885-03



Figure A-1: LEFT SIDE VIEW OF VEHICLE



Figure A-2: RIGHT SIDE VIEW OF VEHICLE



Figure A-3: 3/4 FRONTAL VIEW FROM LEFT SIDE OF VEHICLE



Figure A-4 : 3/4 REAR VIEW FROM RIGHT SIDE OF VEHICLE



Figure A-5: VEHICLE'S CERTIFICATION LABEL



Figure A-6: VEHICLE'S TIRE INFORMATION LABEL



Figure A-7: SUN VISOR CONSTRUCTION



Figure A-8: ARMREST LEFT FRONT DOOR



Figure A-9: ARMREST FLOOR CONSOLE



Figure A-10: ARMREST LEFT REAR DOOR



Figure A-11: INSTRUMENT PANEL



Figure A-12: DELINEATED INSTRUMENT PANEL IMPACT ZONE PRE-TEST



Figure A-13: DELINEATED INSTRUMENT PANEL IMPACT ZONE POST-TEST




Figure A-14: INSTRUMENT PANEL IMPACT #1 PRE-TEST



Figure A-15: INSTRUMENT PANEL IMPACT #1 POST-TEST




Figure A-16: INSTRUMENT PANEL IMPACT #2 PRE-TEST

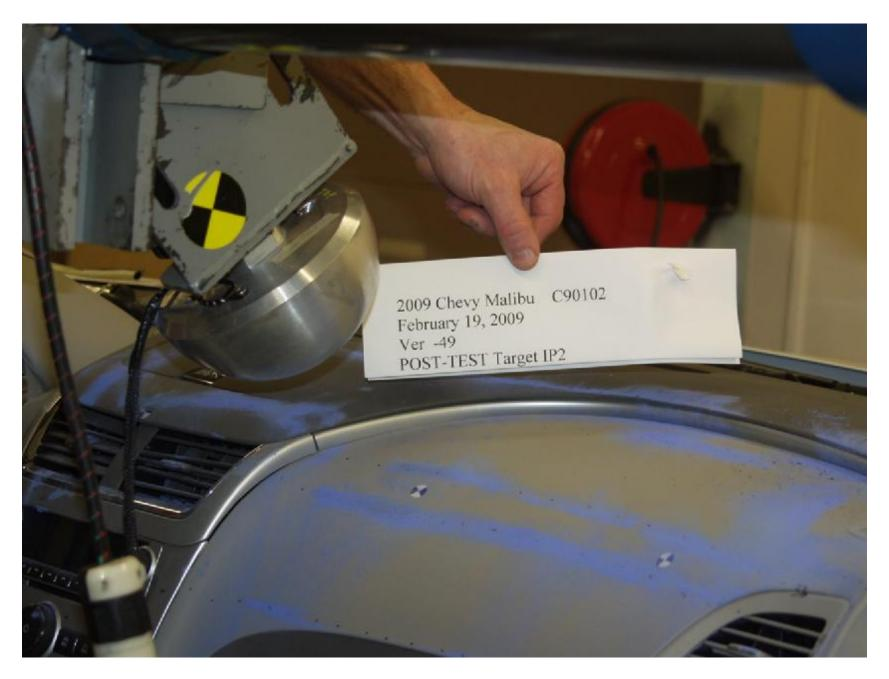


Figure A-17: INSTRUMENT PANEL IMPACT #2 POST-TEST




Figure A-18: INSTRUMENT PANEL IMPACT #3 PRE-TEST




Figure A-19: INSTRUMENT PANEL IMPACT #3 POST-TEST



Figure A-20: HEAD RESTRAINT




Figure A-21: HEAD RESTRAINT IMPACT AREA PRE-TEST



Figure A-22: HEAD RESTRAINT IMPACT AREA POST-TEST

APPENDIX B

INTERIOR COMPARTMENT DOOR CALCULATIONS

Calculations not supplied

B-1 8885-03

APPENDIX C

DATA PLOTS

C-1 8885-03

