REPORT NUMBER 138-STF-08-003

SAFETY COMPLIANCE TESTING FOR FMVSS NO. 138 TIRE PRESSURE MONITORING SYSTEMS

VOLVO CAR CORPORATION 2008 VOLVO XC90 FOUR-DOOR MPV NHTSA NO. C85900

U.S. DOT SAN ANGELO TEST FACILITY 131 COMANCHE TRAIL, BUILDING 3527 GOODFELLOW AFB, TEXAS 76908



June 18, 2008

FINAL REPORT

PREPARED FOR

U. S. DEPARTMENT OF TRANSPORTATION NATIONAL HIGHWAY TRAFFIC SAFETY ADMINISTRATION ENFORCEMENT NVS-220 OFFICE OF VEHICLE SAFETY COMPLIANCE 1200 NEW JERSEY AVENUE, SE WASHINGTON, D.C. 20590 This publication is distributed by the National Highway Traffic Safety Administration in the interest of information exchange. Opinions, findings and conclusions expressed in this publication are those of the author(s) and not necessarily those of the Department of Transportation or the National Highway Traffic Safety Administration. The United States Government assumes no liability for its contents or use thereof.

If trade or manufacturers' names or products are mentioned, it is only because they are considered essential to the object of the publication and should not be construed as an endorsement.

Prepared By: Daris Seche Approved By: Land Jak Accepted By: Acceptance Date:

Technical Report Documentation Page

					Technical Report Documentation Page		
1. Report No.	2. Government	Accessio	on No.	3. Re	ecipient's Catalog No.		
138-STF-08-003							
4. Title and Subtitle					eport Date		
				June 18, 2008			
Final Report of FMVSS 1				6. Performing Organization Code			
2008 Volvo XC90 four-do	or MPV, NHTSA	No. C859	900				
				STF			
7. Author(s)				8. Pe	8. Performing Organization Report Number		
Jack Stewart, Junior Syst				STF-	DOT-08-138-003		
Kenneth H. Yates, Safety				10 V	Vark Linit Na. (TDAIC)		
9. Performing Organization	on Name and Add	iress		10. V	Vork Unit No. (TRAIS)		
	ot Facility		_		-		
U. S. DOT San Angelo Te 131 Comanche Trail, Buil				11. C	Contract or Grant No.		
Goodfellow AFB, Texas							
12. Sponsoring Agency N		<u> </u>		13 T	ype of Report and Period Covered		
12. Sponsoning Agency N		3		15. 1	ype of Report and Feriod Covered		
United States Departmen	t of Transportatio	n		Final Test Report			
National Highway Traffic				February 13 through February 26, 2008			
Office of Vehicle Safety C			-	14. Sponsoring Agency Code			
1200 New Jersey Avenue		220					
Washington, DC 20590			NVS-	-220			
15. Supplementary Notes							
16. Abstract							
Compliance tests were co	onducted on the s	subject 20	008 Volvo X	(C90 1	four-door MPV in accordance with the		
specifications of the Office	e of Vehicle Safe	ty Compl	iance Test	Proce	edure No. TP-138-03 for the		
determination of FMVSS	138 compliance.	Test fail	ures identifi	ed we	ere as follows: NONE.		
17. Key Words			18. Distrib	ution	Statement		
• • • • •					T (C O C C A A A B B B B B		
Compliance Testing				Highway Traffic Safety Administration			
Safety Engineering				echnical Information Services Division			
FMVSS 138			,	I, Room E12-100			
				w Jersey Avenue, S.E.			
			ton, DC 20590				
Email: tis@dot.gov FAX: 202-493-2833							
				22. Price			
		Z I. INU.	on ayes				
UNCLASSIFIED		84					
20. Security Classification	n (of this page)						
_							
UNCLASSIFIED							
Earm DOT E 1700 7 (0.70)						

Form DOT F 1700.7 (8-72)

TABLE OF CONTENTS

SE	CTION	PAG	E
1	Introduction		1
2	Test Procedu	ire and Summary of Results	2
3	Test Data		4
	Vehicle Weig	h-in for LLVW	12
	Scenario A –	Left Rear Tire Deflation at LLVW	13
	Scenario B –	Right Front Tire Deflation at LLVW	16
		Left Front, Right Front Tire Deflation at LLVW	
		Left Front, Left Rear, Right Rear, Right Front Tire Deflation at LLVW	
		h-in for VCW	
		Left Front Tire Deflation at VCW	
		Right Rear Tire Deflation at VCW	
		Left Rear, Right Rear Tire Deflation at VCW	
		Left Front, Left Rear, Right Rear, Right Front Tire Deflation at VCW	
	Scenario I -	- Malfunction Detection at LLVW	39
	TPMS Writte	n Instructions	41
4	Test Equipme	ent List and Calibration Information	44
5	Photographs		45
	Figure		
	5.1	3/4 Frontal View from Left Side of Vehicle	
	5.2 5.3	Vehicle Certification Label Vehicle Placard	
	5.3 5.4	Tire Showing Brand	
	5.5	Tire Showing Model	
	5.6	Tire Showing Size, Load Index, and Speed Rating	
	5.7	Tire Showing DOT Serial Number	
	5.8 5.9	Tire Showing Max Load Rating and Max Cold Inflation Pressure Tire Showing Sidewall / Tread Construction	
	5.10	Rim Showing Valve Stem	
	5.11	Information Center, Displaying Low Tire Pressure Warning, Shown with Combination Low Tire Pressure Warning / Malfunction Telltale	
	5.12	Test Instrumentation on Vehicle	
	5.13	Vehicle Rear Seat Ballast for VCW Load	
	5.14	Rear of Vehicle Ballast for VCW Load	
	5.15	Vehicle on Weight Scales	
	5.16 5.17	Spare Installed on Right Front Position for Malfunction Detection Test Information Center, Displaying TPMS Malfunction Warning, Shown with Combination Low Tire Pressure Warning / Malfunction Telltale	
	Test Plots		63

SECTION 1 INTRODUCTION

1.1 PURPOSE OF COMPLIANCE TEST

A 2008 Volvo XC90 four-door MPV was tested to determine if the vehicle was in compliance with the requirements of FMVSS 138. All tests were conducted in accordance with NHTSA/Office of Vehicle Safety Compliance (OVSC) Laboratory Test Procedure TP-138-03 dated July 12, 2007.

1.2 <u>TEST VEHICLE</u>

The test vehicle was a 2008 Volvo XC90 four-door MPV. Nomenclatures applicable to the test vehicle are:

- A. Vehicle Identification Number: YV4CN982281432584
- B. NHTSA Number: C85900
- C Manufacturer: Volvo Car Corporation
- D. Manufacture Date: 08/2007

1.3 TEST DATE

The test vehicle was tested during the time period February 13 through February 26, 2008

SECTION 2

TEST PROCEDURE AND SUMMARY OF RESULTS

2.1 <u>TEST PROCEDURE</u>

Prior to test, the test vehicle was inspected for completeness, systems operability, and appropriate fuel and liquid levels, i.e. oil and coolant. The vehicle was then photographically documented as required by the NHTSA/OVSC Test Procedure. Tire sidewall information was recorded. The owner's manual was reviewed, and pertinent tire and TPMS information were noted. Telltale's symbol, color, location and lamp function were checked.

Subsequent events included weighing the vehicle to establish the Unloaded Vehicle Weight (UVW) and the distribution of weight on the front and rear axles and each wheel position. The vehicle was loaded to its Lightly Loaded Vehicle Weight (LLVW) for four tire deflation scenarios. This LLVW included the weights of driver, one passenger, and test equipment. The vehicle was loaded to its Vehicle Capacity Weight (VCW) for four additional tire deflation scenarios. The vehicle is required to be loaded to its maximum capacity without exceeding either the Vehicle Capacity Weight or Gross Vehicle Weight Rating (GVWR). The Vehicle Capacity Weight included the weights of driver, one passenger, test equipment, ballast in the rear seat, and ballast in the internal cargo area. For determination of the telltale warning activation pressure, the recommended cold inflation pressure was identified from the vehicle placard.

The vehicle was instrumented with a Racelogic VBOX III 100 Hz GPS Data Logger and brake pedal trigger. The VBOX uses GPS to measure vehicle speed, time, and distance. Test data were recorded to a compact flash card. During the test, a stopwatch was used to determine the approximate "cumulative driving time" during each test phase. Cumulative driving time does not include time during the brake application or when the vehicle speed was below 50 km/h or above 100 km/h. Upon completion of a tire deflation scenario, graphs were generated by VBOX software showing vehicle speed versus time during the test procedures. The graphs furnish a second-by-second analysis of each calibration and detection test phase. The cumulative driving time for each test phase was calculated by post processing the VBOX graph data and is reported in Section 3 (Test Data) as 'Total Driving Time'.

The tire deflation test scenario consisted of four phases:

- 1. Calibration phase: Tires were set at vehicle placard cold inflation pressure and the vehicle was driven for at least twenty minutes of cumulative driving time between 50 and 100 km/h.
- 2. Detection phase: Immediately after calibration phase, the selected tire(s) were deflated to seven kPa (one psi) below the Telltale Warning Activation Pressure. After one minute, the inflation pressure(s) of only deflated tire(s) were rechecked and adjusted if necessary. The vehicle was started and driven between 50 and 100 km/h to verify telltale illumination.

- 3. Cool down phase: Vehicle was parked in the San Angelo Test Facility (SATF) open bay shielded from direct sunlight. Tires were allowed to cool down for a minimum of one hour, or until all tires excluding deflated tire(s) were within seven kPa (one psi) of vehicle placard cold inflation pressure. After cool down, the vehicle was started and the low tire pressure telltale was checked for re-illumination.
- 4. Extinguishment phase: Tires were adjusted to vehicle placard cold inflation pressure. The vehicle is normally started and driven between 50 and 100 km/h to verify telltale extinguishment, but in these instances the Volvo telltale extinguished before 50 km/h was reached.

A malfunction detection scenario was performed with the vehicle loaded to its LLVW. A malfunction was simulated by placing the compact spare tire (with no TPMS sensor) on the right front wheel position. The vehicle was driven until telltale illumination was attained. Upon completion, a graph was generated by VBOX software showing vehicle speed versus time during the malfunction simulation.

2.2 <u>SUMMARY OF RESULTS</u>

Four tire deflation scenarios were performed on the test vehicle at LLVW:

- A. Left rear
- B. Right front
- C. Left front, right front
- D. Left front, left rear, right rear, right front

Four tire deflation scenarios were performed on the test vehicle at VCW:

- E. Left front
- F. Right rear
- G. Left rear, right rear
- H. Left front, left rear, right rear, right front

The data indicate compliance of the test vehicle's tire pressure monitoring system for the eight tire deflation scenarios tested.

One malfunction detection scenario was performed on the test vehicle at LLVW. The vehicle's combination malfunction telltale indicated a malfunction per the standard's requirements effective September 1, 2007.

SECTION 3 TEST DATA

FMVSS No. 138 – TEST DATA SUMMARY

TEST	DATES:	February 13 – February 26, 2008	LAB:	U. S. DOT San Angelo Te	est Facility
VIN:	YV4CN98	82281432584		VEHICLE NHTSA NUMBER:	C85900

CERTIFICATION LABEL BUILD DATE: 08/2007

REQUIREMENTS	PASS/FAIL
LOW TIRE PRESSURE WARNING TELLTALE	
S138: S4.3.1 (a), (b); S4.3.3 (a), (b)	
Mounting	PASS
Symbol and color	PASS
Check of lamp function	PASS
MALFUNCTION TELLTALE S138: S4.4 (b) or (c)	
Mounting	PASS
Symbol and color	PASS
Check of lamp function	PASS
LOW TIRE PRESSURE WARNING - OPERATIONAL PERFORMANCE	
S138: S4.2, S4.3.1 (c), S4.3.2	
Telltale illumination	PASS
MALFUNCTION INDICATOR – OPERATIONAL PERFORMANCE S138: S4.4 (a)	
Telltale illumination	PASS
TPMS WRITTEN INSTRUCTIONS S138: S4.5	
Image of telltales	PASS
Verbatim statements	PASS
Verbalim statements	

REMARKS: None

DATA SHEET 1 (Sheet 1 of 3) TEST PREPARATION INFORMATION

TEST DATE: February 13, 2008 LAB: U.S. DOT San Angelo Test Facility
VEHICLE NHTSA NUMBER: C85900 VIN: YV4CN982281432584
CERTIFICATION LABEL BUILD DATE: 08/2007 ENGINE: 2.3 liter 6 cylinder
MY/MAKE/MODEL/BODY STYLE: 2008 Volvo XC90 four-door MPV
TIRE CONDITIONING:
(X) Tires used more than 100 km. Actual odometer reading : <u>111.0 km (69.0 mi)</u>
VEHICLE ALIGNMENT AND WHEEL BALANCING:
Alignment checked: () Front () Rear (X) COTR waived
Wheels balanced: () Front () Rear (X) COTR waived
TPMS IDENTIFICATION:
TPMS SENSOR MAKE/MODEL: Schrader [Gen 2 (part #30748991) or Snap-In (part #31200923)]
Source: Manufacturer supplied information
TPMS TYPE: (X) Direct () Indirect () Other
TPMS MALFUNCTION INDICATOR TYPE:
() None () Dedicated Telltale (X) Combination low tire pressure/malfunction telltale
Does TPMS require execution of a learning/calibration driving phase? ()YES (X)NO
Source: Manufacturer supplied information

Does TPMS have a manual reset control? ()YES (X)NO

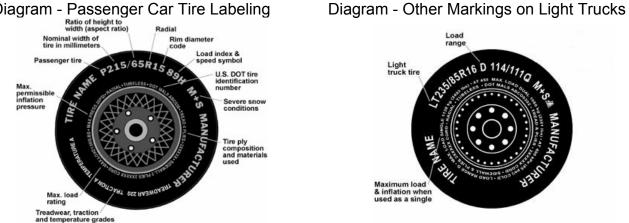
DATA SHEET 1 (Sheet 2 of 3) **TEST PREPARATION INFORMATION**

DESIGNATED TIRE SIZE(S) FROM VEHICLE LABELING AND OWNER'S MANUAL:

Axle	Tire Size	Recommended Cold Inflation Pressure	Source		
Front	235/65R17	250 kPa (36 psi)	Vehicle placard		
Rear	235/65R17	250 kPa (36 psi)	Vehicle placard		
Spare	T155/85R18	420 kPa (60 psi)	Vehicle placard		

INSTALLED TIRE DATA (Use diagrams as reference):

Diagram - Passenger Car Tire Labeling



Front and Rear Axles

Tire Size and Load Index / Speed Rating: 235/65R17 104H

Manufacturer/Tire Name: Pirelli Scorpion Zero

Sidewall Max Load Rating: 900 kg (1,984 lbs)

Max Inflation Pressure: 300 kPa (44 psi)

Sidewall Construction (number of plies and ply material): 2 plies rayon

Tread Construction (number of plies and ply material): 2 plies rayon, 2 steel, 2 nylon

Do all installed tires have the same sidewall information? (X)YES ()NO

Are all installed tires the same as designated by the vehicle manufacturer? (X)YES ()NO

DATA SHEET 1 (Sheet 3 of 3) TEST PREPARATION

Worksheet for Determining FMVSS No. 138 Telltale Warning Activation Pressure for Tires Installed on Vehicle						
Part Front Axle Rear Axle						
(A) Recommended Inflation Pressure x .75	<u>250</u> kPa x .75 = <u>187.5</u> kPa	<u>250</u> kPa x .75 = <u>187.5</u> kPa				
(B) Information from FMVSS 138 Table 1 below, Tire types are:	(X) P-metric-Standard load () P-metric-Extra Load Load Range () C, () D, or () E	(X) P-metric-Standard load () P-metric-Extra Load Load Range () C, () D, or () E				
Inflation pressure	(X)Maximum or()Rated 300 kPa (44 psi)	(X) Maximum or () Rated 300 kPa (44 psi)				
Minimum activation pressures from Table 1	<u>140</u> kPa (20 psi)	<u>140</u> kPa (20 psi)				
(C) Telltale Warning Activation Pressure is the higher of Part (A) or (B)	<u>187.5</u> kPa (27.2 psi)	<u>187.5</u> kPa (27.2 psi)				
(D) Pressure at which to deflate tire(s) = (C) – 7 kPa	<u>180.5</u> kPa (26.2 psi)	<u>180.5</u> kPa (26.2 psi)				

FMVSS 138 Table 1 - Low Tire Pressure Warning Telltale - Minimum Activation Pressure

Tire Type	Maximum or R Pres		Minimum Activation Pressure		
	(kPa)	(psi)	(kPa)	(psi)	
P-metric Standard Load	240, 300, or 350	35, 44, or 51	140 140 140	20 20 20	
P-metric - Extra Load	280 or 340	41 or 49	160 160	23 23	
Load Range C	350	51	200	29	
Load Range D	450	65	240	35	
Load Range E	550	80	240	35	

REMARKS: None

RECORDED BY: Jack R. Stewart

DATE: February 13, 2008

APPROVED BY: Kenneth H. Yates

DATA SHEET 2 (Sheet 1 of 2) LOW TIRE PRESSURE WARNING AND MALFUNCTION TELLTALE

TEST DATE: February 13, 2008 LAB: U. S. DOT San Angelo Test Facility

VEHICLE NHTSA NUMBER: C85900

TPMS Low Tire Pressure Warning Telltale

DMS Low Tire Pressure Warning Telltale Location: Lower right side of instrument papel
PMS Low Tire Pressure Warning Telltale Location: <u>Lower right side of instrument panel</u> , lirectly below the fuel gauge
elltale is mounted inside the occupant compartment in front of and in clear view of the driver? (X)YES ()NO (fail)
entify Telltale Symbol Used (check box above figure).
(describe below)
ote any words or additional symbols used.
See Remarks.
elltale is part of a reconfigurable display? ()YES (X)NO
PMS Malfunction Telltale
) None () Dedicated stand-alone (X) Combined with low tire pressure telltale
alfunction telltale is part of a reconfigurable display? ()YES (X)NO
ote any words or additional symbols used.
See Remarks.

DATA SHEET 2 (Sheet 2 of 2) LOW TIRE PRESSURE WARNING AND MALFUNCTION TELLTALE

Check Telltale Lamp Functions:

LOW TIRE PRESSURE TELLTALE AND MALFUNCTION INDICATION, IF COMBINED						
Identify position of ignition locking system when telltale illuminates.						
OFF/LOCK Between OFF/LOCK and ON/RUN						
ON/RUN X Between OFF/RUN and START						
Is the telltale yellow in color? (X)YES ()NO (fail)						
Time telltale remains illuminated <u>5.1</u> seconds.						
Starter Interlocks:						

Does vehicle have any starter, transmission or other interlocks that affect operation of the telltale lamp check function? ()YES (X)NO

TEST RESULTS

Low Tire Pressure Warning Telltale (PASS/FAIL)

REMARKS: In addition to the telltale, there is an information center that displays

whether an illuminated telltale is from a TPMS low pressure or malfunction condition.

For low pressure, information center displays a "VERY LOW TIRE PRESSURE"

message. (See Figure 5.11.) For a TPMS malfunction, the display reads "TIRE

PRESSURE SYST. SERVICE REQUIRED". (See Figure 5.17.)

RECORDED BY: Jack R. Stewart

APPROVED BY: Kenneth H. Yates

DATE: February 13, 2008

PASS

DATA SHEET 3 (Sheet 1 of 28) TPMS OPERATIONAL PERFORMANCE

TEST DATE: February	February 13, 2008 LAB: U.S. DOT San Angelo Test Facility							
VEHICLE NHTSA NUMBER: C85900								
Time:	Start:	1:57 pi	n	End:	2:10	6 pm		
Ambient Temperature:	Start:	19.1°C (60	6.4°F)	End:	19.2°C	(66.6°F)		
Odometer Reading:	Start: 1	11 km (69	9.0 mi)					
Fuel Level:	Start:	Full						
Weather Conditions: Clear and windy		dy						

Time vehicle has remained with engine off and tires shielded from direct sunlight: (1 hour minimum): <u>4</u> hours

Execution Procedure	LF Tire	LR Tire	RR Tire	RF Tire
Pre-test cold measurements after ambient soak: Inflation Pressure	250.0 kPa	250.1 kPa	250.1 kPa	250.1 kPa
	(36.3 psi)	(36.3 psi)	(36.3 psi)	(36.3 psi)
Tire Sidewall Temp	17.4°C	17.6°C	17.5°C	17.6°C
	(63.3°F)	(63.7°F)	(63.5°F)	(63.7°F)

DATA SHEET 3 (Sheet 2 of 28) TPMS OPERATIONAL PERFORMANCE

VEHICLE WEIGHT:

Vehicle Ratings from Certification Label:

GVWR: 2,608 kg (5,750 lbs)

GAWR (front): <u>1,256 kg</u> (2,770 lbs)

GAWR (rear): 1,388 kg (3,060 lbs)

Vehicle Capacity Weight:

Vehicle Capacity Weight 525 kg (1,160 lbs)

Measured Unloaded Vehicle Weight:

LF	556 kg (1,226 lbs)	LR _	459 kg (1,011 lbs)
RF	549 kg (1,211 lbs)	RR	446 kg (983 lbs)
Front Axle	1,105 kg (2,437 lbs)	Rear Axle _	905 kg (1,994 lbs)

Total Vehicle 2,010 kg (4,431 lbs)

Measured Test Weight: (X)LLVW(+50, -0 kg) ()UVW + VCW ()GVWR(+0, -50 kg)

LF	611 kg	(1,347 lbs)		LR _	503 kg	(1,110 lbs)	-
RF	J	(1,336 lbs)		_RR _	496 kg	(1,093 lbs)	-
Front Axle		(2,683 lbs)	(≤GAWR)	Rear Axle	999 kg	(2,203 lbs)	(≤GAWR)
	Total Vehicle			ot greater	than UVW		<u> </u>

Note: For scenarios A, B, C, D, and I, this total vehicle weight measures the vehicle loaded to Lightly Loaded Vehicle Weight (LLVW), 206 kg (455 lbs) of driver, passenger, and test equipment.

DATA SHEET 3 (Sheet 3 of 28) TPMS OPERATIONAL PERFORMANCE

SCENARIO A - Left Rear Tire Deflation at LLVW

TEST DATE: February 14, 2008 LAB: U.S. DOT San Angelo Test Facility

VEHICLE NHTSA NUMBER: C85900

Note: See Data Sheet 3 (Sheet 2 of 28) for Test Weight.

TIRE INFLATION PRESSURES AND TIRE/SURFACE TEMPERATURES BEFORE CALIBRATION PHASE:

Execution Procedure	LF Tire	LR Tire	RR Tire	RF Tire	
After loading vehicle to lightly loaded vehicle weight, positioning vehicle at selected test start point, and vehicle cool down period:					
Ambient Temperature: <u>15.7°C (60.3°F)</u> Vehicle cool down period: <u>62</u> minutes					
Inflation Pressure	250.1 kPa	250.1 kPa	250.1 kPa	250.1 kPa	
	(36.3 psi)	(36.3 psi)	(36.3 psi)	(36.3 psi)	
Tire Sidewall Temp	18.6°C	18.2°C	18.2°C	19.0°C	
	(65.5°F)	(64.8°F)	(64.8°F)	(66.2°F)	
San Angelo Test Facility Shop Floor Temp	14.8°C	15.2°C	15.4°C	14.8°C	
	(58.6°F)	(59.4°F)	(59.7°F)	(58.6°F)	

SYSTEM CALIBRATION/LEARNING PHASE:

Time:	Start:	17:12:23 UTC	End:	17:36:26 UTC
Odometer Reading:	Start:	175.7 km (109.2 mi)	End:	207.4 km (128.9 mi)
Ambient Temperature:	Start:	15.7°C (60.3°F)	End:	17.8°C (64.0°F)
Roadway Temperature:	Start:	19.2°C (66.6°F)	End:	22.0°C (71.6°F)

Driving in first direction:

Goodfellow Air Force Starting point: <u>Base (GAFB) north gate</u> Direction: <u>see chart, page 64</u>
<u>10:11</u> minutes (stopwatch time) <u>15.6 km (9.7 mi)</u> distance
Driving in opposite direction:
Starting point: US 87 crossover overpass Direction: see chart, page 64
<u>10:25</u> minutes (stopwatch time) <u>16.1 km (10.0 mi)</u> distance
Max speed:98.6 km/h (61.3 mph)
Total Driving Time: <u>20:36</u> minutes (VBox time)

DATA SHEET 3 (Sheet 4 of 28) TPMS OPERATIONAL PERFORMANCE

SCENARIO A - Left Rear Tire Deflation at LLVW

TIRE INFLATION PRESSURES AND TEMPERATURES AFTER CALIBRATION PHASE:

Execution Procedure	LF Tire	LR Tire	RR Tire	RF Tire
Immediately, after vehicle is stopped, engine off: Inflation Pressure	270.1 kPa	269.3 kPa	271.0 kPa	270.4 kPa
	(39.2 psi)	(39.1 psi)	(39.3 psi)	(39.2 psi)
Tire Sidewall Temp	31.8°C (89.2°F)	29.4°C (84.9°F)	30.0°C (86.0°F)	32.6°C (90.7°F)
San Angelo Test Facility Shop Floor Temp	15.4°C (59.7°F)	15.8°C (60.4°F)	15.8°C (60.4°F)	15.4°C (59.7°F)

SYSTEM DETECTION PHASE:

LOCATION AND PRESSURE(S) OF DEFLATED TIRE(S):

Execution Procedure	LF Tire	LR Tire	RR Tire	RF Tire
Indicate Location of Tire(s) Deflated:				
()LF (X)LR ()RR ()RF Inflation Pressure		180.5 kPa		
		(26.2 psi)		

TELLTALE ILLUMINATION:

Starting point: San Angelo Test Facility shop Direction: see chart, page 65

Did the telltale illuminate? (X)YES ()NO

Distance to Illumination:

Time to Illumination:

12.6 km (7.8 mi) distance 7:40 minutes (VBox)

Max speed: 100.4 km/h (62.4 mph)

TELLTALE ILLUMINATES WITHIN 20 MINUTES: (X)YES ()NO (fail)

Does the vehicle have a telltale that identifies which tire(s) is (are) under-inflated? ()YES (X)NO

After 5 minutes with the ignition locking system in the "Off" or "Lock" position, does the telltale re-illuminate and stay illuminated when the ignition locking system is activated to the "On" or "Run" position? (X)YES ()NO (fail)

DATA SHEET 3 (Sheet 5 of 28) TPMS OPERATIONAL PERFORMANCE

SCENARIO A - Left Rear Tire Deflation at LLVW

Deactivate the ignition locking system and then re-start the vehicle engine. Does the telltale re-illuminate and stay illuminated when the ignition locking system is activated to the "On" or "Run" position? (X)YES ()NO (fail)

TIRE INFLATION PRESSURES AND TEMPERATURES AFTER TELLTALE ILLUMINATION:

Execution Procedure	LF Tire	LR Tire	RR Tire	RF Tire
After vehicle cool down period: Ambient Temperature: 20.1°C (68.2°F)	Vehicle	cool down p	eriod: <u>68</u>	minutes
Inflation Pressure	255.8 kPa	172.8 kPa	256.3 kPa	256.3 kPa
	(37.1 psi)	(25.1 psi)	(37.2 psi)	(37.2 psi)
Tire Sidewall Temp	22.2°C	21.6°C	21.4°C	21.8°C
	(72.0°F)	(70.9°F)	(70.5°F)	(71.2°F)
San Angelo Test Facility Shop Floor Temp	16.3°C	16.6°C	17.2°C	16.8°C
	(61.3°F)	(61.9°F)	(63.0°F)	(62.2°F)

After the cool down period of a minimum of one hour, restart the vehicle engine. Does the telltale re-illuminate and stay illuminated when the ignition locking system is activated to the "On" or "Run" position? (X)YES ()NO (fail)

TELLTALE EXTINGUISHMENT:

RE-ADJUSTED TIRE INFLATION PRESSURES:

Execution Procedure	LF Tire	LR Tire	RR Tire	RF Tire
After cool down period: Re-adjusted Inflation Pressure:	250.1 kPa (36.3 psi)		250.1 kPa (36.3 psi)	250.1 kPa (36.3 psi)
	(30.3 psi)	(30.3 psi)	(30.3 psi)	(30.3 psi)

Is it necessary to drive the vehicle to extinguish the telltale? (X)YES ()NO

Starting point: <u>San Angelo Test Facility shop</u>

Distance to Extinguishment:

Time to Extinguishment:

1:34 minutes (stopwatch)

0.3 km (0.2 mi)

TEST RESULTS

TPMS Performance Test Results (PASS/FAIL)

Left rear tire was deflated at LLVW.

REMARKS: None

RECORDED BY: Jack R. Stewart

DATE: February 14, 2008

APPROVED BY: Kenneth H. Yates

PASS

DATA SHEET 3 (Sheet 6 of 28) TPMS OPERATIONAL PERFORMANCE SCENARIO B – Right Front Tire Deflation at LLVW

TEST DATE: February 15, 2008 LAB: U.S. DOT San Angelo Test Facility

VEHICLE NHTSA NUMBER: C85900

Note: See Data Sheet 3 (Sheet 2 of 28) for Test Weight.

TIRE INFLATION PRESSURES AND TIRE/SURFACE TEMPERATURES BEFORE CALIBRATION PHASE:

Execution Procedure	LF Tire	LR Tire	RR Tire	RF Tire	
After loading vehicle to lightly loaded vehicle weight, positioning vehicle at selected test start point, and vehicle cool down period: Ambient Temperature: 5.0°C (41.0°F) Vehicle cool down period: overnight					
		•			
Inflation Pressure	250.1 kPa	250.1 kPa	250.1 kPa	250.0 kPa	
	(36.3 psi)	(36.3 psi)	(36.3 psi)	(36.3 psi)	
Tire Sidewall Temp	9.2°C	8.8°C	8.8°C	9.6°C	
	(48.6°F)	(47.8°F)	(47.8°F)	(49.3°F)	
San Angelo Test Facility Shop Floor Temp	13.6°C	13.4°C	13.4°C	13.6°C	
	(56.5°F)	(56.1°F)	(56.1°F)	(56.5°F)	

SYSTEM CALIBRATION/LEARNING PHASE:

Time:	Start:	14:22:12 UTC	End:	14:46:60 UTC
Odometer Reading:	Start:	232.9 km (144.7 mi)	End:	264.6 km (164.4 mi)
Ambient Temperature:	Start:	5.1°C (41.2°F)	End:	5.1°C (41.2°F)
Roadway Temperature:	Start:	9.4°C (48.9°F)	End:	9.8°C (49.6°F)

Driving in first direction:	
Starting point: <u>GAFB north gate</u>	Direction: _see chart, page 66_
<u>10:13</u> minutes (stopwatch time)	15.6 km (9.7 mi) distance
Driving in opposite direction:	
Starting point: US 87 crossover overpa	ass Direction: see chart, page 66
10:24 minutes (stopwatch time)	16.1 km (10.0 mi) distance

Max speed: <u>98.7 km/h (61.3 mph)</u> Total Driving Time: <u>20:38</u> minutes (VBox time)

DATA SHEET 3 (Sheet 7 of 28) TPMS OPERATIONAL PERFORMANCE

SCENARIO B – Right Front Tire Deflation at LLVW

TIRE INFLATION PRESSURES AND TEMPERATURES AFTER CALIBRATION PHASE:

Execution Procedure	LF Tire	LR Tire	RR Tire	RF Tire
Immediately, after vehicle is stopped, engine off: Inflation Pressure	265.8 kPa	264.3 kPa	265.4 kPa	266.4 kPa
	(38.6 psi)	(38.3 psi)	(38.5 psi)	(38.6 psi)
Tire Sidewall Temp	16.4°C (61.5°F)	14.0°C (57.2°F)	15.0°C (59.0°F)	18.0°C (64.4°F)
San Angelo Test Facility Shop Floor Temp	11.6°C (52.9°F)	11.8°C (53.2°F)	11.8°C (53.2°F)	12.8°C (55.0°F)

SYSTEM DETECTION PHASE:

LOCATION AND PRESSURE(S) OF DEFLATED TIRE(S):

Execution Procedure	LF Tire	LR Tire	RR Tire	RF Tire
Indicate Location of Tire(s) Deflated:				
()LF ()LR ()RR (X)RF Inflation Pressure				180.5 kPa
				(26.2 psi)

TELLTALE ILLUMINATION:

Starting point: San Angelo Test Facility shop Direction: see chart, page 67

Did the telltale illuminate? (X)YES ()NO

Time to Illumination:

12.2 km (7.6 mi) distance

Distance to Illumination:

7:39 minutes (VBox)

Max speed: 103.1 km/h (64.1 mph)

TELLTALE ILLUMINATES WITHIN 20 MINUTES: (X)YES ()NO (fail)

Does the vehicle have a telltale that identifies which tire(s) is (are) under-inflated? ()YES (X)NO

After 5 minutes with the ignition locking system in the "Off" or "Lock" position, does the telltale re-illuminate and stay illuminated when the ignition locking system is activated to the "On" or "Run" position? (X)YES ()NO (fail)

DATA SHEET 3 (Sheet 8 of 28) TPMS OPERATIONAL PERFORMANCE

SCENARIO B – Right Front Tire Deflation at LLVW

Deactivate the ignition locking system and then re-start the vehicle engine. Does the telltale re-illuminate and stay illuminated when the ignition locking system is activated to the "On" or "Run" position? (X)YES ()NO (fail)

TIRE INFLATION PRESSURES AND TEMPERATURES AFTER TELLTALE ILLUMINATION:

Execution Procedure	LF Tire	LR Tire	RR Tire	RF Tire
After vehicle cool down period:				
Ambient Temperature: <u>5.4°C</u> (41.7°F)	Vehicle	cool down p	eriod: 63	minutes
Inflation Pressure	253.5 kPa	252.4 kPa	252.4 kPa	174.1 kPa
	(36.8 psi)	(36.6 psi)	(36.6 psi)	(25.3 psi)
Tire Sidewall Temp	8.6°C	7.8°C	7.6°C	9.6°C
	(47.5°F)	(46.0°F)	(45.7°F)	(49.3°F)
San Angelo Test Facility Shop Floor Temp	10.6°C	10.6°C	10.6°C	10.8°C
	(51.1°F)	(51.1°F)	(51.1°F)	(51.4°F)

After the cool down period of a minimum of one hour, restart the vehicle engine. Does the telltale re-illuminate and stay illuminated when the ignition locking system is activated to the "On" or "Run" position? (X)YES ()NO (fail)

TELLTALE EXTINGUISHMENT: RE-ADJUSTED TIRE INFLATION PRESSURES:

Execution Procedure	LF Tire	LR Tire	RR Tire	RF Tire
After cool down period: Re-adjusted Inflation Pressure:	250.1 kPa	250.1 kPa	250.1 kPa	250.1 kPa
	(36.3 psi)	(36.3 psi)	(36.3 psi)	(36.3 psi)

Is it necessary to drive the vehicle to extinguish the telltale? (X)YES ()NO

Starting point: <u>San Angelo Test Facility shop</u>

Distance to Extinguishment:

Time to Extinguishment:

0.2 km (0.1 mi)

0:57 minutes (stopwatch)

TEST RESULTS

TPMS Performance Test Results (PASS/FAIL)

Right front tire was deflated at LLVW.

REMARKS:	None
----------	------

RECORDED BY: Jack R. Stewart

DATE: February 15, 2008

APPROVED BY: Kenneth H. Yates

PASS

DATA SHEET 3 (Sheet 9 of 28) TPMS OPERATIONAL PERFORMANCE

SCENARIO C – Left Front and Right Front Tire Deflation at LLVW

TEST DATE: February 19, 2008 LAB: U.S. DOT San Angelo Test Facility

VEHICLE NHTSA NUMBER: C85900

Note: See Data Sheet 3 (Sheet 2 of 28) for Test Weight.

TIRE INFLATION PRESSURES AND TIRE/SURFACE TEMPERATURES BEFORE CALIBRATION PHASE:

Execution Procedure	LF Tire	LR Tire	RR Tire	RF Tire	
After loading vehicle to lightly loaded vehicle weight, positioning vehicle at selected test start point, and vehicle cool down period:					
•	Vehicle cool	down period:	overnight	-	
Inflation Pressure	250.1 kPa	250.1 kPa	250.0 kPa	250.1 kPa	
	(36.3 psi)	(36.3 psi)	(36.3 psi)	(36.3 psi)	
Tire Sidewall Temp	8.8°C	8.8°C	8.8°C	9.2°C	
	(47.8°F)	(47.8°F)	(47.8°F)	(48.6°F)	
San Angelo Test Facility Shop Floor Temp	10.6°C	10.4°C	10.6°C	10.4°C	
	(51.1°F)	(50.7°F)	(51.1°F)	(50.7°F)	

SYSTEM CALIBRATION/LEARNING PHASE:

Time:	Start:	15:46:19 UTC		End:	16:10:	52 UTC
Odometer Reading:	Start:	290.8 km	(180.7 mi)	End:	322.7 km	(200.5 mi)
Ambient Temperature:	Start:	8.3°C	(46.9°F)	End:	11.0°C	(51.8°F)
Roadway Temperature:	Start:	11.8°C	(53.2°F)	End:	14.2°C	(57.6°F)

Driving in first direction:

Starting point: _GAFB north gate	Direction	: see chart, page 68
10:12 minutes (stopwatch time)	15.8 km (9.8 mi) distance
Driving in opposite direction:		
Starting point: US 97 crossover overpa	ss Direction	· soo chart page 68

Starting point: US 87 crossover overpass Direction: see chart, page 68

10:27 minutes (stopwatch time) 16.1 km (10.0 mi) distance

Max speed: <u>100.0 km/h (62.1 mph)</u> Total Driving Time: <u>20:38</u> minutes (VBox time)

DATA SHEET 3 (Sheet 10 of 28) TPMS OPERATIONAL PERFORMANCE

SCENARIO C – Left Front and Right Front Tire Deflation at LLVW

TIRE INFLATION PRESSURES AND TEMPERATURES AFTER CALIBRATION PHASE:

Execution Procedure	LF Tire	LR Tire	RR Tire	RF Tire
Immediately, after vehicle is stopped, engine off: Inflation Pressure	276.8 kPa	274.4 kPa	275.5 kPa	275.7 kPa
	(40.1 psi)	(39.8 psi)	(40.0 psi)	(40.0 psi)
Tire Sidewall Temp	24.8°C (76.6°F)	21.8°C (71.2°F)	22.4°C (72.3°F)	24.8°C (76.6°F)
San Angelo Test Facility Shop Floor Temp	9.6°C (49.3°F)	10.4°C (50.7°F)	10.2°C (50.4°F)	10.6°C (51.1°F)

SYSTEM DETECTION PHASE:

LOCATION AND PRESSURE(S) OF DEFLATED TIRE(S):

Execution Procedure	LF Tire	LR Tire	RR Tire	RF Tire
Indicate Location of Tire(s) Deflated: (X)LF ()LR ()RR (X)RF Inflation Pressure	180.5 kPa (26.2 psi)			180.6 kPa (26.2 psi)

TELLTALE ILLUMINATION:

Starting point: San Angelo Test Facility shop Direction: see chart, page 69

Did the telltale illuminate? (X)YES ()NO

Distance to Illumination:

Time to Illumination:

13.5 km (8.4 mi) distance

7:43 minutes (VBox)

Max speed: _____98.4 km/h (61.1 mph)

TELLTALE ILLUMINATES WITHIN 20 MINUTES: (X)YES ()NO (fail)

Does the vehicle have a telltale that identifies which tire(s) is (are) under-inflated? ()YES (X)NO

After 5 minutes with the ignition locking system in the "Off" or "Lock" position, does the telltale re-illuminate and stay illuminated when the ignition locking system is activated to the "On" or "Run" position? (X)YES ()NO (fail)

DATA SHEET 3 (Sheet 11 of 28) TPMS OPERATIONAL PERFORMANCE

SCENARIO C – Left Front and Right Front Tire Deflation at LLVW

Deactivate the ignition locking system and then re-start the vehicle engine. Does the telltale re-illuminate and stay illuminated when the ignition locking system is activated to the "On" or "Run" position? (X)YES ()NO (fail)

TIRE INFLATION PRESSURES AND TEMPERATURES AFTER TELLTALE ILLUMINATION:

Execution Procedure	LF Tire	LR Tire	RR Tire	RF Tire
After vehicle cool down period:				
Ambient Temperature: <u>15.0°C</u> (59.0°F)	Vehicle	cool down p	eriod: 62	minutes
Inflation Pressure	175.2 kPa	262.0 kPa	262.9 kPa	176.6 kPa
	(25.4 psi)	(38.0 psi)	(38.1 psi)	(25.6 psi)
Tire Sidewall Temp	16.6°C (61.9°F)	16.0°C (60.8°F)	16.8°C (62.2°F)	17.8°C (64.0°F)
San Angelo Test Facility Shop Floor Temp	12.0°C (53.6°F)	12.6°C (54.7°F)	12.2°C (54.0°F)	12.2°C (54.0°F)

After the cool down period of a minimum of one hour, restart the vehicle engine. Does the telltale re-illuminate and stay illuminated when the ignition locking system is activated to the "On" or "Run" position? (X)YES ()NO (fail)

TELLTALE EXTINGUISHMENT: RE-ADJUSTED TIRE INFLATION PRESSURES:

Execution Procedure	LF Tire	LR Tire	RR Tire	RF Tire
After cool down period: Re-adjusted Inflation Pressure:	250.0 kPa	250.1 kPa	250.1 kPa	250.0 kPa
	(36.3 psi)	(36.3 psi)	(36.3 psi)	(36.3 psi)

Is it necessary to drive the vehicle to extinguish the telltale? (X)YES ()NO

Starting point: San Angelo Test Facility shop

Distance to Extinguishment:

Time to Extinguishment:

0.2 km (0.1 mi)

1:14 minutes (stopwatch)

TEST RESULTS

TPMS Performance Test Results (PASS/FAIL)

Left front and right front tires were deflated at LLVW.

REMARKS: None

RECORDED BY: Jack R. Stewart

DATE: February 19, 2008

APPROVED BY: Kenneth H. Yates

PASS

DATA SHEET 3 (Sheet 12 of 28) TPMS OPERATIONAL PERFORMANCE

SCENARIO D – Left Front, Left Rear, Right Rear, and Right Front Tire Deflation at LLVW

TEST DATE: February 20, 2008 LAB: U.S. DOT San Angelo Test Facility

VEHICLE NHTSA NUMBER: C85900

Note: See Data Sheet 3 (Sheet 2 of 28) for Test Weight.

TIRE INFLATION PRESSURES AND TIRE/SURFACE TEMPERATURES BEFORE CALIBRATION PHASE:

Execution Procedure	LF Tire	LR Tire	RR Tire	RF Tire		
After loading vehicle to lightly loaded vehicle weight, positioning vehicle at selected test start point, and vehicle cool down period: Ambient Temperature: <u>14.1°C (57.4°F)</u> Vehicle cool down period: <u>overnight</u>						
Inflation Pressure	250.1 kPa	250.0 kPa	250.1 kPa	250.1 kPa		
	(36.3 psi)	(36.3 psi)	(36.3 psi)	(36.3 psi)		
Tire Sidewall Temp	14.8°C	14.8°C	14.8°C	14.8°C		
	(58.6°F)	(58.6°F)	(58.6°F)	(58.6°F)		
San Angelo Test Facility Shop Floor Temp	14.2°C	14.6°C	14.2°C	14.2°C		
	(57.6°F)	(58.3°F)	(57.6°F)	(57.6°F)		

SYSTEM CALIBRATION/LEARNING PHASE:

Time:	Start:	13:58:36 UTC		End:	14:23:14 UTC	
Odometer Reading:	Start:	350.5 km	(217.8 mi)	End:	382.2 km	(237.5 mi)
Ambient Temperature:	Start:	14.1°C	(57.4°F)	End:	14.4°C	(57.9°F)
Roadway Temperature:	Start:	13.8°C	(56.8°F)	End:	13.8°C	(56.8°F)

Driving in first direction:	
Starting point: <u>GAFB north gate</u>	Direction: _see chart, page 70
10:12 minutes (stopwatch time)	15.6 km (9.7 mi) distance
Driving in opposite direction:	
Starting point: US 87 crossover overpa	Direction: see chart, page 70
10:24 minutes (stopwatch time)	<u>16.1 km (10.0 mi)</u> distance

Max speed: 97.2 km/h (60.4 mph) Total Driving Time: 20:37 minutes (VBox time)

DATA SHEET 3 (Sheet 13 of 28) TPMS OPERATIONAL PERFORMANCE

SCENARIO D – Left Front, Left Rear, Right Rear, and Right Front Tire Deflation at LLVW

TIRE INFLATION PRESSURES AND TEMPERATURES AFTER CALIBRATION PHASE:							
Execution Procedure	LF Tire	LR Tire	RR Tire	RF Tire			
Immediately, after vehicle is stopped, engine off: Inflation Pressure	270.4 kPa	267.0 kPa	269.6 kPa	271.0 kPa			
	(39.2 psi)	(38.7 psi)	(39.1 psi)	(39.3 psi)			
Tire Sidewall Temp	26.4°C (79.5°F)	23.2°C (73.8°F)	24.8°C (76.6°F)	27.0°C (80.6°F)			
San Angelo Test Facility Shop Floor Temp	13.8°C (56.8°F)	14.6°C (58.3°F)	14.4°C (57.9°F)	14.2°C (57.6°F)			

SYSTEM DETECTION PHASE:

LOCATION AND PRESSURE(S) OF DEFLATED TIRE(S):

Execution Procedure	LF Tire	LR Tire	RR Tire	RF Tire
Indicate Location of Tire(s) Deflated:				
(X)LF (X)LR (X)RR (X)RF Inflation Pressure	180.5 kPa	180.5 kPa	180.5 kPa	180.5 kPa
	(26.2 psi)	(26.2 psi)	(26.2 psi)	(26.2 psi)

TELLTALE ILLUMINATION:

Starting point: <u>San Angelo Test Facility shop</u> Direction: see chart, page 71

Did the telltale illuminate? (X)YES ()NO

Distance to Illumination:

Time to Illumination:

13.7 km (8.5 mi) distance

7:40 minutes (VBox)

Max speed: 97.5 km/h (60.6 mph)

TELLTALE ILLUMINATES WITHIN 20 MINUTES: (X)YES ()NO (fail)

Does the vehicle have a telltale that identifies which tire(s) is (are) under-inflated? ()YES (X)NO

After 5 minutes with the ignition locking system in the "Off" or "Lock" position, does the telltale re-illuminate and stay illuminated when the ignition locking system is activated to the "On" or "Run" position? (X)YES ()NO (fail)

DATA SHEET 3 (Sheet 14 of 28) TPMS OPERATIONAL PERFORMANCE

SCENARIO D – Left Front, Left Rear, Right Rear, and Right Front Tire Deflation at LLVW

Deactivate the ignition locking system and then re-start the vehicle engine. Does the telltale re-illuminate and stay illuminated when the ignition locking system is activated to the "On" or "Run" position? (X)YES ()NO (fail)

TIRE INFLATION PRESSURES AND TEMPERATURES AFTER TELLTALE ILLUMINATION:

Execution Procedure	LF Tire	LR Tire	RR Tire	RF Tire
After vehicle cool down period:				
Ambient Temperature: 16.8°C (62.2°F)	Vehicle	cool down p	eriod: 63	minutes
Inflation Pressure	175.4 kPa	175.3 kPa	175.1 kPa	176.2 kPa
	(25.4 psi)	(25.4 psi)	(25.4 psi)	(25.6 psi)
Tire Sidewall Temp	17.8°C	17.2°C	17.8°C	18.4°C
	(64.0°F)	(63.0°F)	(64.0°F)	(65.1°F)
San Angelo Test Facility Shop Floor Temp	14.4°C	14.6°C	14.6°C	14.4°C
	(57.9°F)	(58.3°F)	(58.3°F)	(57.9°F)

After the cool down period of a minimum of one hour, restart the vehicle engine. Does the telltale re-illuminate and stay illuminated when the ignition locking system is activated to the "On" or "Run" position? (X)YES ()NO (fail)

TELLTALE EXTINGUISHMENT: RE-ADJUSTED TIRE INFLATION PRESSURES:

Execution Procedure	LF Tire	LR Tire	RR Tire	RF Tire
After cool down period: Re-adjusted Inflation Pressure:	250.1 kPa	250.1 kPa	250.1 kPa	250.1 kPa
	(36.3 psi)	(36.3 psi)	(36.3 psi)	(36.3 psi)

Is it necessary to drive the vehicle to extinguish the telltale? (X)YES ()NO

Starting point: San Angelo Test Facility shop

Distance to Extinguishment:

Time to Extinguishment:

0.2 km (0.1 mi)

1:24 minutes (stopwatch)

TEST RESULTS

TPMS Performance Test Results (PASS/FAIL)

Left front, left rear, right rear, and right front tires were deflated at LLVW.

REMARKS: None

RECORDED BY: Jack R. Stewart

DATE: February 20, 2008

APPROVED BY: Kenneth H. Yates

PASS

DATA SHEET 3 (Sheet 15 of 28) TPMS OPERATIONAL PERFORMANCE

TEST DATE: February 21, 2008 LAB: U.S. DOT San Angelo Test Facility							
VEHICLE NHTSA NUMBER: <u>C85900</u>							
Time:	Start:	8:15 am	End:	10:04 am			
Ambient Temperature:	Start:	5.9°C (42.6°F)	End:	6.7°C (44.1°F)			
Odometer Reading:	Start:	143.5 km (275.6 mi)					
Fuel Level:	Start:	Full					
Weather Conditions:	C	oudy and calm					

Time vehicle has remained with engine off and tires shielded from direct sunlight: (1 hour minimum): _______ overnight (inside the San Angelo Test Facility open bay)______

PRE-TEST TIRE INFLATION PRESSURES AND TIRE/SURFACE TEMPERATURES:

Execution Procedure	LF Tire	LR Tire	RR Tire	RF Tire
Pre-test cold measurements after ambient soak: Inflation Pressure	250.1 kPa	250.1 kPa	250.1 kPa	250.0 kPa
	(36.3 psi)	(36.3 psi)	(36.3 psi)	(36.3 psi)
Tire Sidewall Temp	8.8°C	8.8°C	8.2°C	8.2°C
	(47.8°F)	(47.8°F)	(46.8°F)	(46.8°F)

DATA SHEET 3 (Sheet 16 of 28) TPMS OPERATIONAL PERFORMANCE

VEHICLE WEIGHT:

Vehicle Ratings from Certification Label:

GVWR: 2,608 kg (5,750 lbs)

GAWR (front): <u>1,256 kg (2,770 lbs)</u>

GAWR (rear): <u>1,388 kg</u> (3,060 lbs)

Vehicle Capacity Weight:

Vehicle Capacity Weight 526 kg (1,160 lbs)

Measured Unloaded Vehicle Weight:

LF	555 kg (1,224 lbs)	LR _	460 kg (1,015 lbs)
RF	552 kg (1,216 lbs)	RR	446 kg (983 lbs)
Front Axle	1,107 kg (2,440 lbs)	Rear Axle _	906 kg (1,998 lbs)

Total Vehicle 2,013 kg (4,438 lbs)

Measured Test Weight: ()LLVW (+50, -0 kg) (X)UVW + VCW ()GVWR (+0, -50 kg)

LF	622 kg	(1,371 lbs)		LR _	655 kg	(1,445 lbs)	-
RF	616 kg	(1,357 lbs)		RR _	646 kg	(1,425 lbs)	_
Front				Rear			
Axle	1,238 kg	(2,728 lbs)	(≤ GAWR)	Axle	1,301 kg	(2,870 lbs)	(≤GAWR)
	Total Vehicle	2,539 kg	(5,598 lbs) (no	t greater	r than GVW	R)	

Note: For scenarios E, F, G, and H, this Total Vehicle Weight measures the vehicle loaded to Vehicle Capacity Weight (VCW), 526 kg (1,160 lbs) of driver, passenger, test equipment, and ballast.

DATA SHEET 3 (Sheet 17 of 28) TPMS OPERATIONAL PERFORMANCE SCENARIO E – Left Front Tire Deflation at VCW

TEST DATE: February 21, 2008 LAB: U.S. DOT San Angelo Test Facility

VEHICLE NHTSA NUMBER: C85900

Note: See Data Sheet 3 (Sheet 16 of 28) for Test Weight.

TIRE INFLATION PRESSURES AND TIRE/SURFACE TEMPERATURES BEFORE CALIBRATION PHASE:

Execution Procedure	LF Tire	LR Tire	RR Tire	RF Tire			
After loading vehicle to vehicle capacity weight, positioning vehicle at selected test start point, and vehicle cool down period: Ambient Temperature: <u>11.9°C (53.4°F)</u> Vehicle cool down period: <u>overnight</u>							
Inflation Pressure	250.1 kPa	250.1 kPa	250.0 kPa	250.0 kPa			
	(36.3 psi)	(36.3 psi)	(36.3 psi)	(36.3 psi)			
Tire Sidewall Temp	13.2°C	13.4°C	13.6°C	13.6°C			
	(55.8°F)	(56.1°F)	(56.5°F)	(56.5°F)			
San Angelo Test Facility Shop Floor Temp	13.4°C	13.8°C	13.6°C	13.4°C			
	(56.1°F)	(56.8°F)	(56.5°F)	(56.1°F)			

SYSTEM CALIBRATION/LEARNING PHASE:

Time:	Start:	18:44:21 UTC		End:	19:09:27 UTC	
Odometer Reading:	Start:	445.1 km	(276.6 mi)	End:	477.0 km	(296.4 mi)
Ambient Temperature:	Start:	13.1°C	(55.6°F)	End:	13.7°C	(56.7°F)
Roadway Temperature:	Start:	26.2°C	(79.2°F)	End:	29.8°C	(85.6°F)

Driving in first direction:	
Starting point: <u>GAFB north gate</u>	Direction: _see chart, page 72
10:09 minutes (stopwatch time)	15.8 km (9.8 mi) distance
Driving in opposite direction:	
Starting point: US 87 crossover overpa	Direction: see chart, page 72
10:27 minutes (stopwatch time)	16.1 km (10.0 mi) distance

Max speed: <u>99.9 km/h (62.1 mph)</u> Total Driving Time: <u>20:36</u> minutes (VBox time)

DATA SHEET 3 (Sheet 18 of 28) TPMS OPERATIONAL PERFORMANCE

SCENARIO E – Left Front Tire Deflation at VCW

TIRE INFLATION PRESSURES AND TEMPERATURES AFTER CALIBRATION PHASE:						
Execution Procedure	LF Tire	LR Tire	RR Tire	RF Tire		
Immediately, after vehicle is stopped, engine off; Inflation Pressure	273.7 kPa	276.0 kPa	277.4 kPa	273.1 kPa		
	(39.7 psi)	(40.0 psi)	(40.2 psi)	(39.6 psi)		
Tire Sidewall Temp	27.4°C (81.3°F)	27.6°C (81.7°F)	28.6°C (83.5°F)	28.6°C (83.5°F)		
San Angelo Test Facility Shop Floor Temp	14.2°C (57.6°F)	14.6°C (58.3°F)	14.4°C (57.9°F)	14.2°C (57.6°F)		

SYSTEM DETECTION PHASE:

LOCATION AND PRESSURE(S) OF DEFLATED TIRE(S):

Execution Procedure	LF Tire	LR Tire	RR Tire	RF Tire
Indicate Location of Tire(s) Deflated: (X)LF ()LR ()RR ()RF Inflation Pressure	180.5 kPa (26.2 psi)			

TELLTALE ILLUMINATION:

Starting point: San Angelo Test Facility shop Direction: see chart, page 73

Did the telltale illuminate?

13.5 km (8.4 mi) distance

(X)YES ()NO

Distance to Illumination:

Time to Illumination:

7:44 minutes (VBox)

Max speed: _98.6 km/h (61.3 mph)

TELLTALE ILLUMINATES WITHIN 20 MINUTES:(X)YES()NO (fail)

Does the vehicle have a telltale that identifies which tire(s) is (are) under-inflated? ()YES (X)NO

After 5 minutes with the ignition locking system in the "Off" or "Lock" position, does the telltale re-illuminate and stay illuminated when the ignition locking system is activated to the "On" or "Run" position? (X)YES ()NO (fail)

DATA SHEET 3 (Sheet 19 of 28) TPMS OPERATIONAL PERFORMANCE

SCENARIO E – Left Front Tire Deflation at VCW

Deactivate the ignition locking system and then re-start the vehicle engine. Does the telltale re-illuminate and stay illuminated when the ignition locking system is activated to the "On" or "Run" position? (X)YES ()NO (fail)

TIRE INFLATION PRESSURES AND TEMPERATURES AFTER TELLTALE ILLUMINATION:

Execution Procedure	LF Tire	LR Tire	RR Tire	RF Tire			
After vehicle cool down period:							
Ambient Temperature: 19.2°C (66.6°F)	Vehicle	cool down p	eriod: <u>66</u> r	ninutes			
Inflation Pressure	175.1 kPa	263.4 kPa	262.3 kPa	262.8 kPa			
	(25.4 psi)	(38.2 psi)	(38.0 psi)	(38.1 psi)			
Tire Sidewall Temp	20.6°C	20.0°C	21.4°C	21.0°C			
	(69.1°F)	(68.0°F)	(70.5°F)	(69.8°F)			
San Angelo Test Facility Shop Floor Temp	15.6°C	16.4°C	16.4°C	16.0°C			
	(60.1°F)	(61.5°F)	(61.5°F)	(60.8°F)			

After the cool down period of a minimum of one hour, restart the vehicle engine. Does the telltale re-illuminate and stay illuminated when the ignition locking system is activated to the "On" or "Run" position? (X)YES ()NO (fail)

TELLTALE EXTINGUISHMENT: RE-ADJUSTED TIRE INFLATION PRESSURES:

Execution Procedure	LF Tire	LR Tire	RR Tire	RF Tire
After cool down period: Re-adjusted Inflation Pressure:	250.1 kPa	250.1 kPa	250.1 kPa	250.1 kPa
	(36.3 psi)	(36.3 psi)	(36.3 psi)	(36.3 psi)

Is it necessary to drive the vehicle to extinguish the telltale? (X)YES ()NO

Starting point: San Angelo Test Facility shop

Distance to Extinguishment:

Time to Extinguishment:

0.2 km (0.1 mi)

0:48 minutes (stopwatch)

TEST RESULTS

TPMS Performance Test Results (PASS/FAIL)

Left front tire was deflated at VCW.

REMARKS:	None
----------	------

RECORDED BY: Jack R. Stewart

DATE: February 21, 2008

APPROVED BY: Kenneth H. Yates

PASS

DATA SHEET 3 (Sheet 20 of 28) TPMS OPERATIONAL PERFORMANCE SCENARIO F – Right Rear Tire Deflation at VCW

TEST DATE: February 22, 2008 LAB: U.S. DOT San Angelo Test Facility

VEHICLE NHTSA NUMBER: C85900

Note: See Data Sheet 3 (Sheet 16 of 28) for Test Weight.

TIRE INFLATION PRESSURES AND TIRE/SURFACE TEMPERATURES BEFORE CALIBRATION PHASE:

Execution Procedure	LF Tire	LR Tire	RR Tire	RF Tire			
After loading vehicle to vehicle capacity weight, positioning vehicle at selected test start point, and vehicle cool down period: Ambient Temperature: <u>3.3°C (37.9°F)</u> Vehicle cool down period: <u>overnight</u>							
Inflation Pressure	250.1 kPa	250.0 kPa	250.1 kPa	250.1 kPa			
	(36.3 psi)	(36.3 psi)	(36.3 psi)	(36.3 psi)			
Tire Sidewall Temp	6.6°C	6.2°C	7.6°C	7.8°C			
	(43.9°F)	(43.2°F)	(45.7°F)	(46.0°F)			
San Angelo Test Facility Shop Floor Temp	11.2°C	11.2°C	11.4°C	11.4°C			
	(52.2°F)	(52.2°F)	(52.5°F)	(52.5°F)			

SYSTEM CALIBRATION/LEARNING PHASE:

Time:	Start:	14:17:10 UTC	_ End: _	14:41:45 UTC
Odometer Reading:	Start:	505.8 km (314.3 mi)	End:	537.7 km (334.1 mi)
Ambient Temperature:	Start:	3.7°C (38.7°F)	End:	4.3°C (39.7°F)
Roadway Temperature:	Start:	6.4°C (43.5°F)	End:	10.4°C (50.7°F)

Driving in first direction:	
Starting point: <u>GAFB north gate</u>	Direction: _see chart, page 74
10:12 minutes (stopwatch time)	15.8 km (9.8 mi) distance
Driving in opposite direction:	
Starting point: US 87 crossover overpa	Direction: _see chart, page 74
10:23 minutes (stopwatch time)	16.1 km (10.0 mi) distance

Max speed: <u>99.1 km/h (61.6 mph)</u> Total Driving Time: <u>20:34</u> minutes (VBox time)

DATA SHEET 3 (Sheet 21 of 28) TPMS OPERATIONAL PERFORMANCE

SCENARIO F – Right Rear Tire Deflation at VCW

TIRE INFLATION PRESSURES AND TEMPERATURES AFTER CALIBRATION PHASE:

Execution Procedure	LF Tire	LR Tire	RR Tire	RF Tire
Immediately, after vehicle is stopped, engine off: Inflation Pressure	270.0 kPa	272.2 kPa	273.9 kPa	271.0 kPa
	(39.2 psi)	(39.5 psi)	(39.7 psi)	(39.3 psi)
Tire Sidewall Temp	20.8°C (69.4°F)	20.6°C (69.1°F)	20.6°C (69.1°F)	20.2°C (68.4°F)
San Angelo Test Facility Shop Floor Temp	11.2°C (52.2°F)	11.8°C (53.2°F)	11.6°C (52.9°F)	11.8°C (53.2°F)

SYSTEM DETECTION PHASE:

LOCATION AND PRESSURE(S) OF DEFLATED TIRE(S):

Execution Procedure	LF Tire	LR Tire	RR Tire	RF Tire
Indicate Location of Tire(s) Deflated: ()LF ()LR (X)RR ()RF Inflation Pressure			180.5 kPa (26.2 psi)	

TELLTALE ILLUMINATION:

Starting point: San Angelo Test Facility shop Direction: see chart, page 75

Did the telltale illuminate? (X)YES ()NO

Distance to Illumination:

Time to Illumination:

13.2 km (8.2 mi) distance

7:29 minutes (VBox)

Max speed: 97.9 km/h (60.8 mph)

TELLTALE ILLUMINATES WITHIN 20 MINUTES: (X)YES ()NO (fail)

Does the vehicle have a telltale that identifies which tire(s) is (are) under-inflated? ()YES (X)NO

After 5 minutes with the ignition locking system in the "Off" or "Lock" position, does the telltale re-illuminate and stay illuminated when the ignition locking system is activated to the "On" or "Run" position? (X)YES ()NO (fail)

DATA SHEET 3 (Sheet 22 of 28) TPMS OPERATIONAL PERFORMANCE

SCENARIO F – Right Rear Tire Deflation at VCW

Deactivate the ignition locking system and then re-start the vehicle engine. Does the telltale re-illuminate and stay illuminated when the ignition locking system is activated to the "On" or "Run" position? (X)YES ()NO (fail)

TIRE INFLATION PRESSURES AND TEMPERATURES AFTER TELLTALE ILLUMINATION:

Execution Procedure	LF Tire	LR Tire	RR Tire	RF Tire
After vehicle cool down period:				
Ambient Temperature: <u>12.6°C (54.7°F</u>)) Vehicle	cool down p	eriod: 66	minutes
Inflation Pressure	260.6 kPa	259.9 kPa	170.9 kPa	261.3 kPa
	(37.8 psi)	(37.7 psi)	(24.8 psi)	(37.9 psi)
Tire Sidewall Temp	14.4°C (57.9°F)	14.4°C (57.9°F)	14.8°C (58.6°F)	14.8°C (58.6°F)
	(37.31)	(37.31)		(30.01)
San Angelo Test Facility Shop Floor Temp	12.2°C	12.6°C	12.6°C	12.6°C
	(54.0°F)	(54.7°F)	(54.7°F)	(54.7°F)

After the cool down period of a minimum of one hour, restart the vehicle engine. Does the telltale re-illuminate and stay illuminated when the ignition locking system is activated to the "On" or "Run" position? (X)YES ()NO (fail)

TELLTALE EXTINGUISHMENT: RE-ADJUSTED TIRE INFLATION PRESSURES:

Execution Procedure	LF Tire	LR Tire	RR Tire	RF Tire
After cool down period: Re-adjusted Inflation Pressure:	250.1 kPa	250.1 kPa	250.1 kPa	250.1 kPa
	(36.3 psi)	(36.3 psi)	(36.3 psi)	(36.3 psi)

Is it necessary to drive the vehicle to extinguish the telltale? (X)YES ()NO

Starting point: San Angelo Test Facility shop

Distance to Extinguishment:

Time to Extinguishment:

0.2 km (0.1 mi)

1:10 minutes (stopwatch)

TEST RESULTS

TPMS Performance Test Results (PASS/FAIL)

Right rear tire was deflated at VCW.

REMARKS: None

RECORDED BY: Jack R. Stewart

DATE: February 22, 2008

APPROVED BY: Kenneth H. Yates

PASS

DATA SHEET 3 (Sheet 23 of 28) TPMS OPERATIONAL PERFORMANCE SCENARIO G – Left Rear, Right Rear Tire Deflation at VCW

TEST DATE: February 25, 2008 LAB: U.S. DOT San Angelo Test Facility

VEHICLE NHTSA NUMBER: C85900

Note: See Data Sheet 3 (Sheet 16 of 28) for Test Weight.

TIRE INFLATION PRESSURES AND TIRE/SURFACE TEMPERATURES BEFORE CALIBRATION PHASE:

Execution Procedure	LF Tire	LR Tire	RR Tire	RF Tire		
After loading vehicle to vehicle capacity weight, positioning vehicle at selected test start point, and vehicle cool down period: Ambient Temperature: <u>22.2°C (72.0°F)</u> Vehicle cool down period: <u>64</u> minutes						
Inflation Pressure	250.0 kPa	250.1 kPa	250.1 kPa	250.0 kPa		
	(36.3 psi)	(36.3 psi)	(36.3 psi)	(36.3 psi)		
Tire Sidewall Temp	22.4°C	22.0°C	23.0°C	22.4°C		
	(72.3°F)	(71.6°F)	(73.4°F)	(72.3°F)		
San Angelo Test Facility Shop Floor Temp	18.8°C	18.8°C	18.8°C	19.6°C		
	(65.8°F)	(65.8°F)	(65.8°F)	(67.3°F)		

SYSTEM CALIBRATION/LEARNING PHASE:

Time:	Start:	15:49:21 UTC	End:	16:13:22 UTC
Odometer Reading:	Start:	611.6 km (380.0 mi)	End:	643.4 km (399.8 mi)
Ambient Temperature:	Start:	22.2°C (72.0°F)	End: _	24.5°C (76.1°F)
Roadway Temperature:	Start:	21.4°C (70.5°F)	End:	25.6°C (78.1°F)

Driving in first direction:	
Starting point: GAFB north gate	Direction: _see chart, page 76
<u>10:15</u> minutes (stopwatch time)	15.8 km (9.8 mi) distance
Driving in opposite direction:	
Starting point: US 87 crossover overp	Direction: see chart, page 76
10:20 minutes (stopwatch time)	16.1 km (10.0 mi) distance

Max speed: <u>99.1 km/h (61.6 mph)</u> Total Driving Time: <u>20:35</u> minutes (VBox time)

DATA SHEET 3 (Sheet 24 of 28) TPMS OPERATIONAL PERFORMANCE

SCENARIO G – Left Rear, Right Rear Tire Deflation at VCW

TIRE INFLATION PRESSURES AND TEMPERATURES AFTER CALIBRATION PHASE:						
Execution Procedure	LF Tire	LR Tire	RR Tire	RF Tire		
Immediately, after vehicle is stopped, engine off: Inflation Pressure	271.4 kPa	273.1 kPa	275.1 kPa	272.4 kPa		
	(39.4 psi)	(39.6 psi)	(39.9 psi)	(39.5 psi)		
Tire Sidewall Temp	37.6°C (99.7°F)	37.6°C (99.7°F)	38.6°C (101.5°F)	39.6°C (103.3°F)		
San Angelo Test Facility Shop Floor Temp	19.2°C (66.6°F)	19.4°C (66.9°F)	19.2°C (66.6°F)	18.6°C (65.5°F)		

SYSTEM DETECTION PHASE:

LOCATION AND PRESSURE(S) OF DEFLATED TIRE(S):

Execution Procedure	LF Tire	LR Tire	RR Tire	RF Tire
Indicate Location of Tire(s) Deflated:				
()LF (X)LR (X)RR ()RF Inflation Pressure		180.5 kPa	180.6 kPa	
		(26.2 psi)	(26.2 psi)	

TELLTALE ILLUMINATION:

Starting point: San Angelo Test Facility shop Direction: see chart, page 77

Did the telltale illuminate?

13.4 km (8.3 mi) distance

(X)YES ()NO

Time to Illumination:

Distance to Illumination:

7:35 minutes (VBox)

Max speed: 97.3 km/h (60.5 mph)

TELLTALE ILLUMINATES WITHIN 20 MINUTES: (X)YES ()NO (fail)

Does the vehicle have a telltale that identifies which tire(s) is (are) under-inflated? ()YES (X)NO

After 5 minutes with the ignition locking system in the "Off" or "Lock" position, does the telltale re-illuminate and stay illuminated when the ignition locking system is activated to the "On" or "Run" position? (X)YES ()NO (fail)

DATA SHEET 3 (Sheet 25 of 28) TPMS OPERATIONAL PERFORMANCE

SCENARIO G – Left Rear, Right Rear Tire Deflation at VCW

Deactivate the ignition locking system and then re-start the vehicle engine. Does the telltale re-illuminate and stay illuminated when the ignition locking system is activated to the "On" or "Run" position? (X)YES ()NO (fail)

TIRE INFLATION PRESSURES AND TEMPERATURES AFTER TELLTALE ILLUMINATION:

Execution Procedure	LF Tire	LR Tire	RR Tire	RF Tire
After vehicle cool down period:				
Ambient Temperature: 28.4°C (83.1°F)	Vehicle	cool down p	eriod: 61	minutes
Inflation Pressure	259.0 kPa	172.8 kPa	172.5 kPa	259.2 kPa
	(37.6 psi)	(25.1 psi)	(25.0 psi)	(37.6 psi)
Tire Sidewall Temp	28.2°C	28.2°C	28.4°C	28.8°C
	(82.8°F)	(82.8°F)	(83.1°F)	(83.8°F)
San Angelo Test Facility Shop Floor Temp	20.6°C	21.4°C	21.0°C	20.2°C
	(69.1°F)	(70.5°F)	(69.8°F)	(68.4°F)

After the cool down period of a minimum of one hour, restart the vehicle engine. Does the telltale re-illuminate and stay illuminated when the ignition locking system is activated to the "On" or "Run" position? (X)YES ()NO (fail)

TELLTALE EXTINGUISHMENT: RE-ADJUSTED TIRE INFLATION PRESSURES:

Execution Procedure	LF Tire	LR Tire	RR Tire	RF Tire
After cool down period: Re-adjusted Inflation Pressure:	250.1 kPa	250.1 kPa	250.1 kPa	250.1 kPa
	(36.3 psi)	(36.3 psi)	(36.3 psi)	(36.3 psi)

Is it necessary to drive the vehicle to extinguish the telltale? (X)YES ()NO

Starting point: <u>San Angelo Test Facility shop</u>

Distance to Extinguishment: Time to Extinguishment:

0.2 km (0.1 mi)

1:58 minutes (stopwatch)

TEST RESULTS

TPMS Performance Test Results (PASS/FAIL)

Left rear, right rear tires were deflated at VCW.

REMARKS: None

RECORDED BY: Jack R. Stewart

DATE: February 25, 2008

APPROVED BY: Kenneth H. Yates

PASS

DATA SHEET 3 (Sheet 26 of 28) TPMS OPERATIONAL PERFORMANCE

SCENARIO H – Left Front, Left Rear, Right Rear, and Right Front Tire Deflation at VCW

TEST DATE: February 26, 2008 LAB: U.S. DOT San Angelo Test Facility

VEHICLE NHTSA NUMBER: C85900

Note: See Data Sheet 3 (Sheet 16 of 28) for Test Weight.

TIRE INFLATION PRESSURES AND TIRE/SURFACE TEMPERATURES BEFORE CALIBRATION PHASE:

Execution Procedure	LF Tire	LR Tire	RR Tire	RF Tire		
After loading vehicle to vehicle capacity weight, positioning vehicle at selected test start point, and vehicle cool down period: Ambient Temperature: 7.0°C (44.6°F) Vehicle cool down period: overnight						
Inflation Pressure	250.0 kPa	250.0 kPa	250.0 kPa	250.0 kPa		
	(36.3 psi)	(36.3 psi)	(36.3 psi)	(36.3 psi)		
Tire Sidewall Temp	10.2°C	9.4°C	9.2°C	9.4°C		
	(50.4°F)	(48.9°F)	(48.6°F)	(48.9°F)		
San Angelo Test Facility Shop Floor Temp	14.6°C	14.4°C	14.0°C	14.4°C		
	(58.3°F)	(57.9°F)	(57.2°F)	(57.9°F)		

SYSTEM CALIBRATION/LEARNING PHASE:

Time:	Start:	14:24:	54 UTC	End:	14:49:3	38 UTC
Odometer Reading:	Start:	672.1 km	(417.6 mi)	End:	703.9 km	(437.4 mi)
Ambient Temperature:	Start:	7.1°C	(44.8°F)	End:	7.9°C	(46.2°F)
Roadway Temperature:	Start:	8.0°C	(46.4°F)	End:	11.2°C	(52.2°F)
Driving in first direction: Starting point: <u>GA</u> <u>10:10</u> minutes (<u>Driving in opposite direction</u> Starting point: <u>US</u> <u>10:25</u> minutes (stopwatc <u>on:</u> 8 87 cross	h time)	<u>15.8 km (9.8</u> ssDirec	<u>8 mi)</u> d	ee chart, pag istance ee chart, pag distance	

Max speed: <u>97.6 km/h (60.6 mph)</u> Total Driving Time: <u>20:36</u> minutes (VBox time)

DATA SHEET 3 (Sheet 27 of 28) TPMS OPERATIONAL PERFORMANCE

SCENARIO H – Left Front, Left Rear, Right Rear, and Right Front Tire Deflation at VCW

TIRE INFLATION PRESSURES AND TEMPERATURES AFTER CALIBRATION PHASE:						
Execution Procedure	LF Tire	LR Tire	RR Tire	RF Tire		
Immediately, after vehicle is stopped, engine off: Inflation Pressure	270.4 kPa	272.8 kPa	274.3 kPa	271.2 kPa		
	(39.2 psi)	(39.6 psi)	(39.8 psi)	(39.3 psi)		
Tire Sidewall Temp	22.6°C (72.7°F)	22.8°C (73.0°F)	22.8°C (73.0°F)	23.6°C (74.5°F)		
San Angelo Test Facility Shop Floor Temp	14.4°C (57.9°F)	14.4°C (57.9°F)	14.4°C (57.9°F)	14.2°C (57.6°F)		

SYSTEM DETECTION PHASE:

LOCATION AND PRESSURE(S) OF DEFLATED TIRE(S):

Execution Procedure	LF Tire	LR Tire	RR Tire	RF Tire
Indicate Location of Tire(s) Deflated: (X)LF (X)LR (X)RR (X)RF				
Inflation Pressure	180.5 kPa	180.5 kPa	180.5 kPa	180.5 kPa
	(26.2 psi)	(26.2 psi)	(26.2 psi)	(26.2 psi)

TELLTALE ILLUMINATION:

Starting point: San Angelo Test Facility shop Direction: see chart, page 79

Did the telltale illuminate? (X)YES ()NO

Distance to Illumination:

Time to Illumination:

13.4 km (8.3 mi) distance

7:36 minutes

Max speed: 96.6 km/h (60.0 mph)

TELLTALE ILLUMINATES WITHIN 20 MINUTES: (X)YES ()NO (fail)

Does the vehicle have a telltale that identifies which tire(s) is (are) under-inflated? ()YES (X)NO

After 5 minutes with the ignition locking system in the "Off" or "Lock" position, does the telltale re-illuminate and stay illuminated when the ignition locking system is activated to the "On" or "Run" position? (X)YES ()NO (fail)

DATA SHEET 3 (Sheet 28 of 28) TPMS OPERATIONAL PERFORMANCE

SCENARIO H – Left Front, Left Rear, Right Rear, and Right Front Tire Deflation at VCW

Deactivate the ignition locking system and then re-start the vehicle engine. Does the telltale re-illuminate and stay illuminated when the ignition locking system is activated to the "On" or "Run" position? (X)YES ()NO (fail)

TIRE INFLATION PRESSURES AND TEMPERATURES AFTER TELLTALE ILLUMINATION:

Execution Procedure	LF Tire	LR Tire	RR Tire	RF Tire		
After vehicle cool down period:						
Ambient Temperature: <u>11.4°C (52.5°F)</u>	emperature: <u>11.4°C (52.5°F)</u> Vehicle cool down period: <u>64</u> minutes					
Inflation Pressure	174.5 kPa	172.6 kPa	172.6 kPa	174.7 kPa		
	(25.3 psi)	(25.0 psi)	(25.0 psi)	(25.3 psi)		
Tire Sidewall Temp	15.2°C (59.4°F)	14.0°C (57.2°F)	13.6°C (56.5°F)	14.6°C (58.3°F)		
	(33.41)	(37.2.1)	(30.31)	(30.31)		
San Angelo Test Facility Shop Floor Temp	14.8°C	14.6°C	14.2°C	14.6°C		
	(58.6°F)	(58.3°F)	(57.6°F)	(58.3°F)		

After the cool down period of a minimum of one hour, restart the vehicle engine. Does the telltale re-illuminate and stay illuminated when the ignition locking system is activated to the "On" or "Run" position? (X)YES ()NO (fail)

TELLTALE EXTINGUISHMENT: RE-ADJUSTED TIRE INFLATION PRESSURES:

Execution Procedure	LF Tire	LR Tire	RR Tire	RF Tire
After cool down period: Re-adjusted Inflation Pressure:	250.0 kPa	250.0 kPa	250.0 kPa	250.1 kPa
-	(36.3 psi)	(36.3 psi)	(36.3 psi)	(36.3 psi)

Is it necessary to drive the vehicle to extinguish the telltale? (X)YES ()NO

Starting point: San Angelo Test Facility shop

Distance to Extinguishment:

Time to Extinguishment:

0.2 km (0.1 mi)

1:13 minutes (stopwatch)

TEST RESULTS

TPMS Performance Test Results (PASS/FAIL)

Left front, left rear, right rear, and right front tires were deflated at VCW.

REMARKS: None

RECORDED BY: Jack R. Stewart

DATE: February 26, 2008

APPROVED BY: Kenneth H. Yates

PASS

DATA SHEET 4 (Sheet 1 of 2) SCENARIO I – Malfunction Detection Test at LLVW

TEST DATE: February 20, 2008 LAB: U.S. DOT San Angelo Test Facility						
VEHICLE NHTSA NUMBER: <u>C85900</u>						
Time:	Start:	17:44:(0 UTC	End:	18:05:20	UTC
Odometer Reading:	Start:	408.3 km	(253.7 mi)	End:	430.2 km (2	267.3 mi)
Ambient Temperature:	Start:	20.3°C	(68.5°F)	-		
Roadway Temperature:	Start:	27.6°C	(81.7°F)	-		
Fuel Level:	Start:	Fu		-		
Note: See Data Sheet 3 (She	eet 2 of 2	28) for Test We	eight.			
TPMS TYPE: (X) Direct	() lr	ndirect ()	Other Descr	ibe		
TPMS MALFUNCTION TE ()Dedicated stand-a			n low tire pres	ssure wa	arning/malfunct	tion telltale
METHOD OF MALFUNCT	ION SI	MULATION:				
Describe method of ma	lfunctior	n simulation:	Compact spa	are tire a	assembly witho	out
sensor was installed on right front wheel position.						
MALFUNCTION TELLTALE ILLUMINATION (after ignition locking system is activated to "On" ("Run") position):						
Combination Malfunction Telltale						
Driving in first direction:						
Starting point: <u>Sar</u>	ı Angelo	Test Facility	shop D	irection:	see chart, pa	ige 80
Did the telltale illuminate? (X)YES ()NO						
14:16 minutes (stopwatch time) 21.9 km (13.6 mi) distance						
Max speed:89.6 km/h (55.7 mph)						
Total Driving Time: <u>14:14</u> minutes (VBox time)						
COMBINATION MALFUNCTION TELLTALE ILLUMINATES (FLASHING AND ILLUMINATION SEQUENCE) WITHIN 20 MINUTES:				វ (FLAS	HING AND	

(X)YES ()NO

DATA SHEET 4 (Sheet 2 of 2) SCENARIO I – Malfunction Detection Test at LLVW

After 5 minutes with the ignition locking system in the "Off" or "Lock" position, does the combination low tire pressure/malfunction telltale flash for a period of at least 60 seconds but no longer than 90 seconds, and then remain illuminated when the ignition locking system is activated to the "On" or "Run" position? (X)YES ()NO (fail)

Time it takes before telltale starts flashing	6	seconds
Time telltale remains flashing	80	seconds
Time telltale remains illuminated (Verified for a minimum of 60 seconds)	60	seconds

Deactivate the ignition locking system and then re-start the vehicle engine. Does the telltale's illumination sequence repeat when the ignition locking system is activated and the engine running? (X)YES ()NO (fail)

Extinguishment Phase:

Restore the TPMS to normal operation. Does the malfunction telltale extinguish after the engine is started? () YES (X)NO

Is it necessary to drive the vehicle to extinguish malfunction telltale? (X)YES ()NO

Starting point: San Angelo Test Facility shop

Distance to Extinguishment:

Time to Extinguishment:

0.2 km (0.1 mi)

<u>1:37</u> minutes (stopwatch)

COMBINATION MALFUNCTION TELLTALE EXTINGUISHED: (X)YES ()NO (FAIL)

TPMS MALFUNCTION PERFORMANCE TEST RESULTS (PASS/FAIL) PASS

Compact spare tire assembly was installed on right front wheel position at LLVW.

REMARKS: None

RECORDED BY: Jack R. Stewart

DATE: February 20, 2008

APPROVED BY: Kenneth H. Yates

DATA SHEET 5 (Sheet 1 of 3) TPMS WRITTEN INSTRUCTIONS

TEST DATE: February 13, 2008 LAB: San Angelo Test Facility VEHICLE NHTSA NO: C85900

Does the Owner's Manual provide an image of the Low Tire Pressure Warning Telltale symbol (and an image of the TPMS Malfunction Telltale warning ("TPMS"), if a dedicated telltale is utilized for this function)? (X)YES ()NO

The following statement, in the English language, is provided verbatim in the Owner's Manual.

"Each tire, including the spare (if provided), should be checked monthly when cold and inflated to the inflation pressure recommended by the vehicle manufacturer on the vehicle placard or tire inflation pressure label. (If your vehicle has tires of a different size than the size indicated on the vehicle placard or tire inflation pressure label, you should determine the proper tire inflation pressure for those tires.)

As an added safety feature, your vehicle has been equipped with a tire pressure monitoring system (TPMS) that illuminates a low tire pressure telltale when one or more of your tires is significantly underinflated. Accordingly, when the low tire pressure telltale illuminates, you should stop and check your tires as soon as possible, and inflate them to the proper pressure. Driving on a significantly under-inflated tire causes the tire to overheat and can lead to tire failure. Under-inflation also reduces fuel efficiency and tire tread life, and may affect the vehicle's handling and stopping ability.

Please note that the TPMS is not a substitute for proper tire maintenance, and it is the driver's responsibility to maintain correct tire pressure, even if under-inflation has not reached the level to trigger illumination of the TPMS low tire pressure telltale."

DATA SHEET 5 (Sheet 2 of 3) TPMS WRITTEN INSTRUCTIONS

As specified, the following sections, in the English language, are required verbatim in paragraph form in the Owner's Manual:

The following statement is required for all vehicles certified to the standard starting on September 1, 2007 and for vehicles voluntarily equipped with a compliant TPMS MIL before that time.

"Your vehicle has also been equipped with a TPMS malfunction indicator to indicate when the system is not operating properly."

The above statement in the English language is provided verbatim in owner's manual: (X)YES ()NO

For vehicles with a dedicated MIL telltale, add the following statement:

"The TPMS malfunction indicator is provided by a separate telltale, which displays the symbol "TPMS" when illuminated."

The above statement in the English language is provided verbatim in owner's manual: ()YES ()NO (X)N/A

For vehicles with a combined low tire pressure/MIL telltale, add the following statement:

"The TPMS malfunction indicator is combined with the low tire pressure telltale. When the system detects a malfunction, the telltale will flash for approximately one minute and then remain continuously illuminated. This sequence will continue upon subsequent vehicle start-ups as long as the malfunction exists."

The above statement in the English language is provided verbatim in owner's manual: (X)YES ()NO ()N/A

The following statement is required for all vehicles certified to the standard starting on September 1, 2007 and for vehicles voluntarily equipped with a compliant TPMS MIL before that time.

"When the malfunction indicator is illuminated, the system may not be able to detect or signal low tire pressure as intended. TPMS malfunctions may occur for a variety of reasons, including the installation of replacement or alternate tires or wheels on the vehicle that prevent the TPMS from functioning properly. Always check the TPMS malfunction telltale after replacing one or more tires or wheels on your vehicle to ensure that the replacement or alternate tires and wheels allow the TPMS to continue to function properly."

The above statement in the English language is provided verbatim in owner's manual: (X)YES ()NO

DATA INDICATES COMPLIANCE: PASS/FAIL

PASS/FAIL: PASS

DATA SHEET 5 (Sheet 3 of 3) TPMS WRITTEN INSTRUCTIONS

Does the Owner's Manual include the following (allowable) information?

Significance of the low tire pressure warning telltale illuminating

A description of corrective action to be undertaken

- Whether the tire pressure monitoring system functions with the vehicle's spare tire (if provided)
- \square How to use a reset button, if one is provided
- The time for the TPMS telltale(s) to extinguish once the low tire pressure condition or the malfunction is corrected

REMARKS: None

RECORDED BY: Jack R. Stewart

DATE: February 13, 2008

APPROVED BY: Kenneth H. Yates

SECTION 4

TEST EQUIPMENT LIST AND CALIBRATION INFORMATION

TABLE 1 - INSTRUMENTATION AND EQUIPMENT INFORMATION LIST

		MODEL/	CAL.	NEXT
EQUIPMENT	DESCRIPTION	SERIAL NO	DATE	CAL. DATE
STOPWATCH	WESTCLOX QUARTZ STOPWATCH	NONE	N/A	N/A
VBOX RECORDING DEVICE	RACELOGIC VBOX III	SERIAL #030209	2/28/2007	2/28/2008
AMBIENT TEMPERATURE GAUGE	FLUKE 50D K/J THERMOMETER	SERIAL #80840101	3/8/2007	3/8/2008
LASER TEMPERATURE GAUGE (TIRES AND GROUND)	RAYNGER ST20 PRO NON- CONTACT INFRARED THERMOMETER	SERIAL #2065640101- 0014	8/14/2007	8/14/2008
AIR PRESSURE GAUGE	ASHCROFT GENERAL PURPOSE DIGITAL GAUGE	MODEL #D1005PS 02L 100 PSI SERIAL #20017398-01	12/11/2007	12/11/2008
FLOOR SCALES (VEHICLE)	INTERCOMP SW DELUXE SCALES	PART #100156 SERIAL #27032382	8/14/2007	8/14/2008
PLATFORM SCALE (BALLAST)	HOWE RICHARDSON	MODEL #6401 SERIAL #0181- 5509-26	8/14/2007	8/14/2008

SECTION 5 PHOTOGRAPHS



FIGURE 5.1 ¾ FRONTAL VIEW FROM LEFT SIDE OF VEHICLE



2008 VOLVO XC90 NHTSA NO. C85900 FMVSS NO.138 FIGURE 5.2 VEHICLE CERTIFICATION LABEL

C		SEATING CAPACITY TOTAL 5 FRONT 2 REAR 3			
	The combi	ined weight of occup	ants and cargo should never ex	ceed 525kg or 1160lbs	
	TIRE	SIZE	COLD TIRE PRESSURE	SEE OWNER'S	
04	FRONT	235/65R17	250kPa,36psi	SEE OWNER'S MANUAL FOR	
222	REAR	235/65R17	250kPa,36psi	ADDITIONAL	
4	SPARE	T155/85R18	420kPa 61psi	INFORMATION	
			A REAL PROPERTY AND A REAL		

2008 VOLVO XC90 NHTSA NO. C85900 FMVSS NO. 138 FIGURE 5.3 VEHICLE PLACARD



FIGURE 5.4 TIRE SHOWING BRAND



2008 VOLVO XC90 NHTSA NO. C85900 FMVSS NO. 138 FIGURE 5.5 TIRE SHOWING MODEL



FIGURE 5.6 TIRE SHOWING SIZE, LOAD INDEX, AND SPEED RATING



FIGURE 5.7 TIRE SHOWING DOT SERIAL NUMBER



FIGURE 5.8 TIRE SHOWING MAX LOAD RATING AND MAX COLD INFLATION PRESSURE 53



FIGURE 5.9 TIRE SHOWING SIDEWALL / TREAD CONSTRUCTION



FIGURE 5.10 RIM SHOWING VALVE STEM



FIGURE 5.11 INFORMATION CENTER, DISPLAYING LOW TIRE PRESSURE WARNING (ON LEFT), SHOWN WITH COMBINATION LOW TIRE PRESSURE WARNING / MALFUNCTION TELLTALE (ON RIGHT) 56



FIGURE 5.12 TEST INSTRUMENTATION ON VEHICLE



2008 VOLVO XC90 NHTSA NO. C85900 FMVSS NO. 138

FIGURE 5.13 VEHICLE REAR SEAT BALLAST FOR VCW LOAD



FIGURE 5.14 REAR OF VEHICLE BALLAST FOR VCW LOAD 59




FIGURE 5.15 VEHICLE ON WEIGHT SCALES



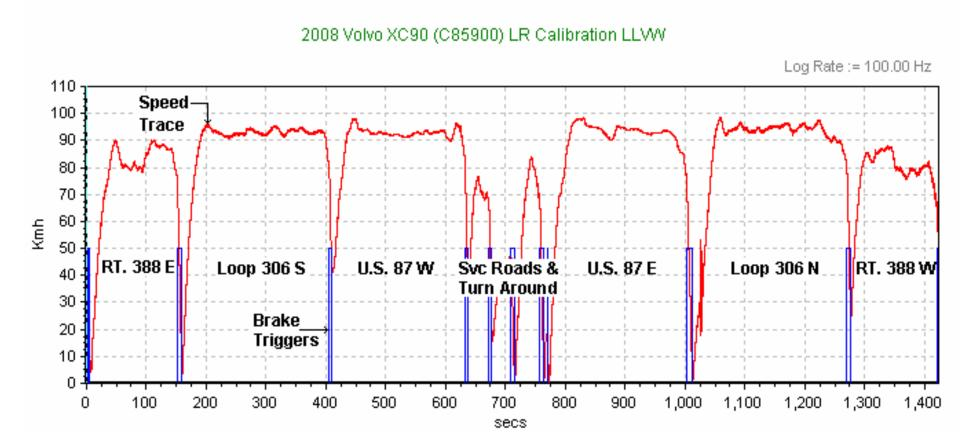
FIGURE 5.16 SPARE INSTALLED ON RIGHT FRONT POSITION FOR MALFUNCTION DETECTION TEST



2008 VOLVO XC90 NHTSA NO. C85900 FMVSS NO 138 FIGURE 5.17 INFORMATION CENTER, DISPLAYING TPMS MALFUNCTION WARNING (ON LEFT), AND COMBINATION LOW TIRE PRESSURE / MALFUNCTION TELLTALE (ON RIGHT 62 SECTION 6 TEST PLOTS

Scenario A:	Left Rear Tire
Test Date:	2/14/08
Data File Time:	23:43 minutes
Cumulative Driving Time:	20:36 minutes
Start Point:	GAFB North Gate

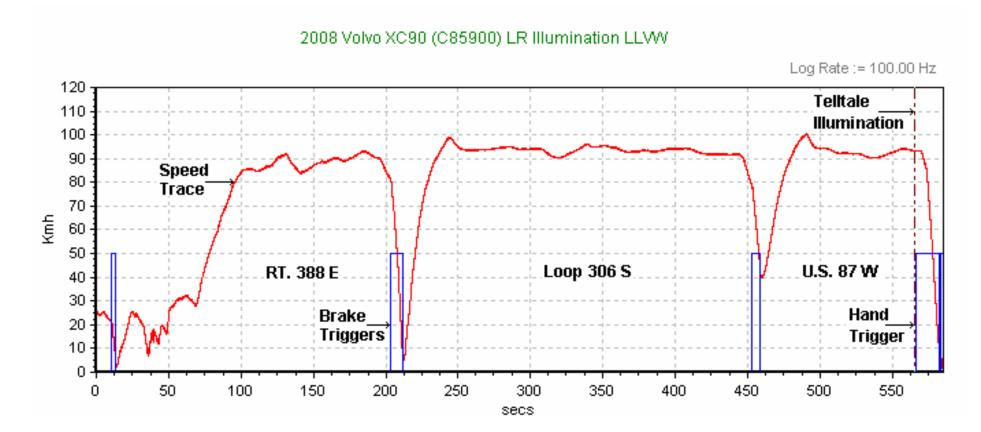
Calibration Phase:



64

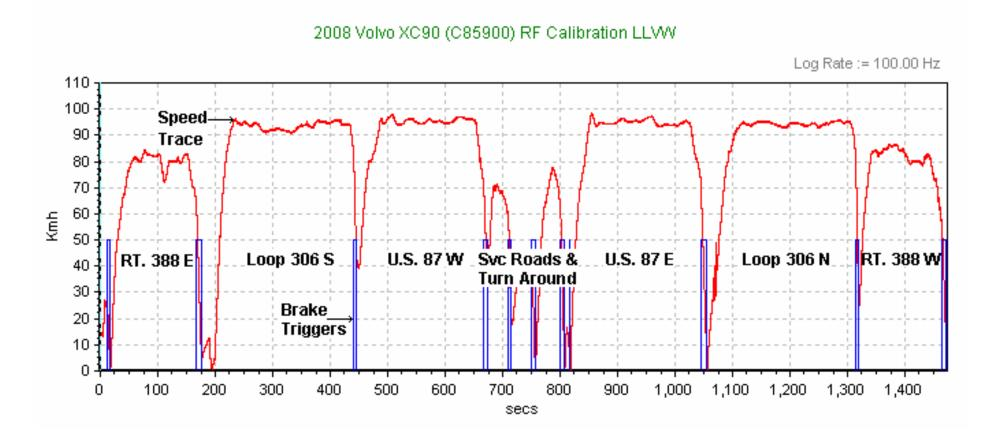
Scenario A:	Left Rear Tire
Test Date:	2/14/08
Data File Time:	9:45 minutes
Cumulative Driving Time:	7:40 minutes
Start Point:	San Angelo Test Facility Shop

Illumination Phase:



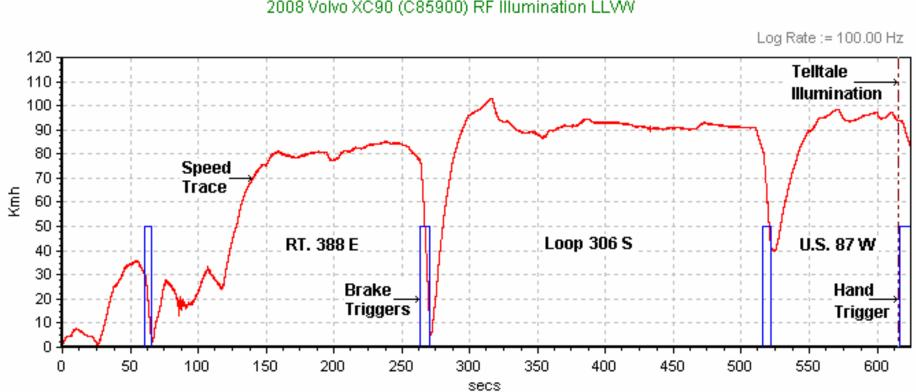
Scenario B:	Right Front Tire
Test Date:	2/15/08
Data File Time:	24:35 minutes
Cumulative Driving Time:	20:38 minutes
Start Point:	GAFB North Gate

Calibration Phase:



Scenario B:	Right Front Tire
Test Date:	2/15/08
Data File Time:	10:25 minutes
Cumulative Driving Time:	7:39 minutes
Start Point:	San Angelo Test Facility Shop

Illumination Phase:

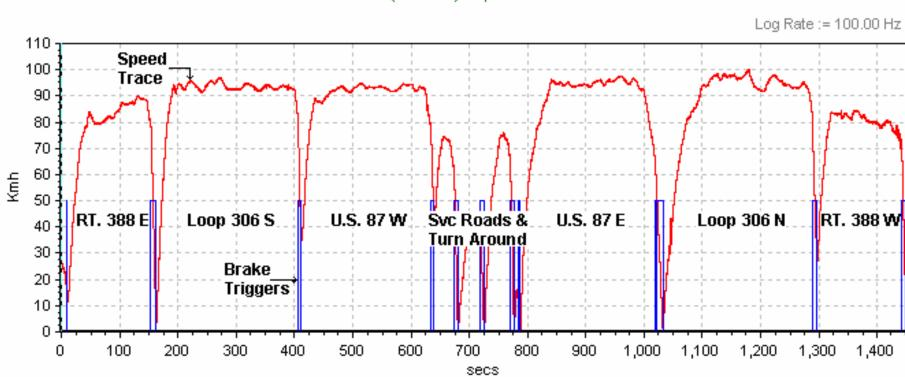


2008 Volvo XC90 (C85900) RF Illumination LLVW

67

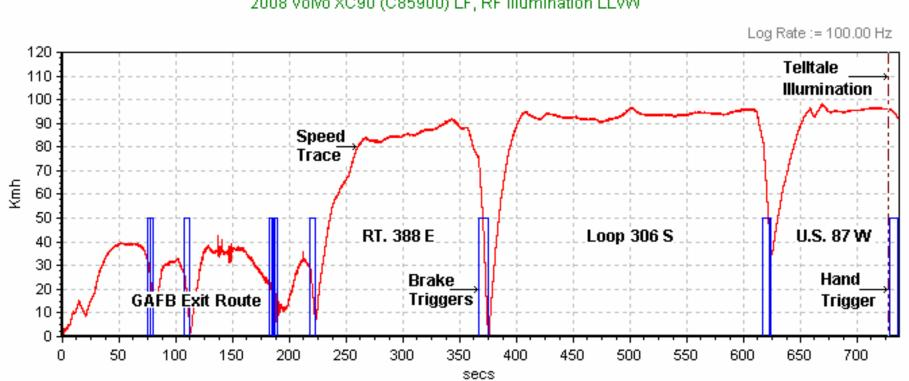
Scenario C:	Left Front, Right Front Tires
Test Date:	2/19/08
Data File Time:	24:14 minutes
Cumulative Driving Time:	20:38 minutes
Start Point:	GAFB North Gate

Calibration Phase:



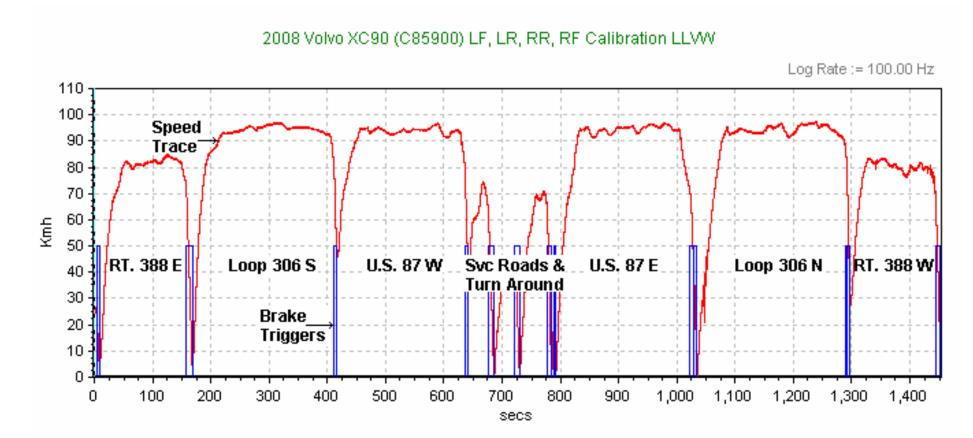
2008 Volvo XC90 (C85900) LF, RF. Calibration LLVW

Scenario C:	Left Front, Right Front Tires
Test Date:	2/19/08
Data File Time:	12:17 minutes
Cumulative Driving Time:	7:43 minutes
Start Point:	San Angelo Test Facility Shop

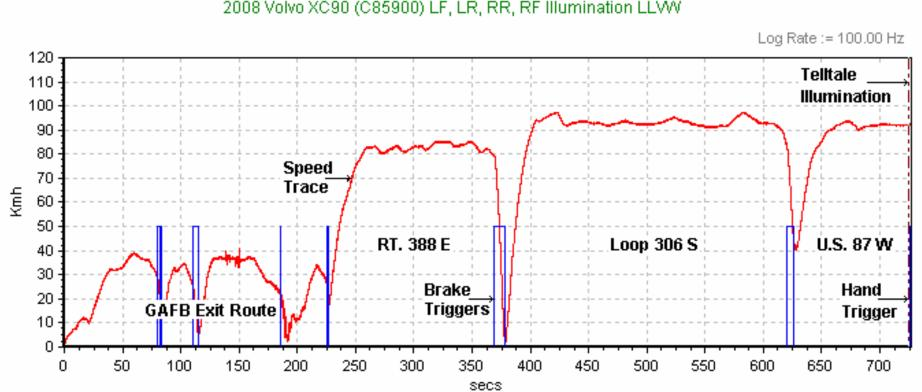


2008 Volvo XC90 (C85900) LF, RF Illumination LLVW

Scenario D:	Left Front, Left Rear, Right Rear, Right Front Tire
Test Date:	12/20/08
Data File Time:	24:15 minutes
Cumulative Driving Time:	20:37 minutes
Start Point:	GAFB North Gate

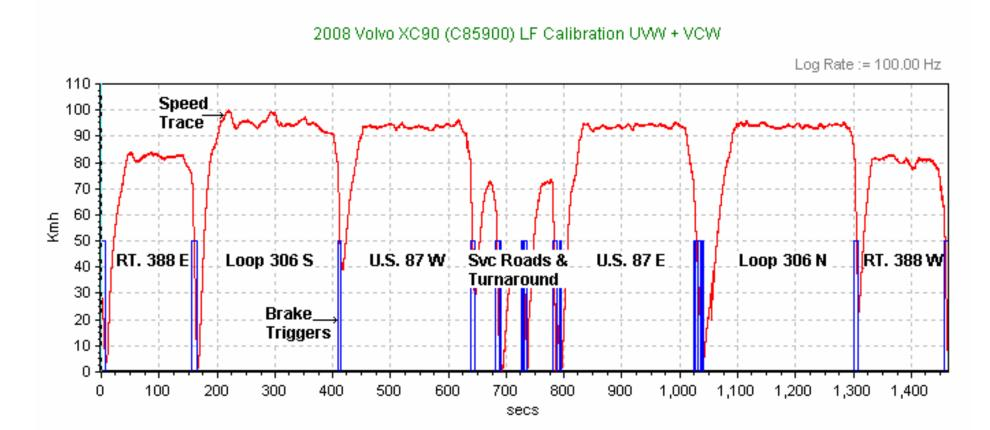


Scenario D:	Left Front, Left Rear, Right Rear, Right Front Tire
Test Date:	12/20/08
Data File Time:	12:07 minutes
Cumulative Driving Time:	7:40 minutes
Start Point:	San Angelo Test Facility Shop

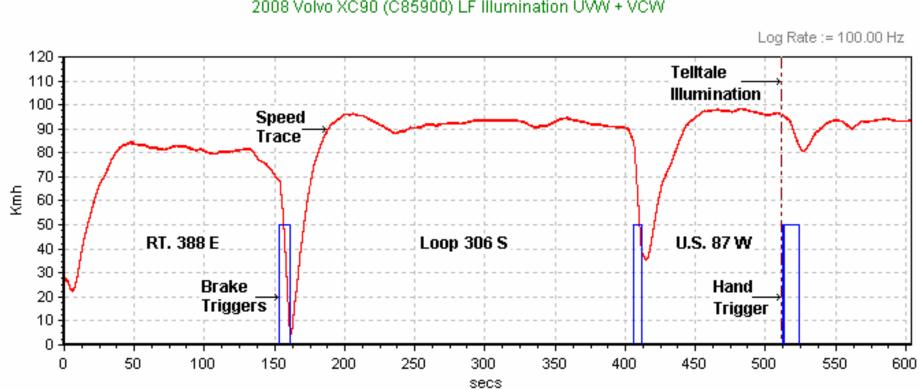


2008 Volvo XC90 (C85900) LF, LR, RR, RF Illumination LLVW

Scenario E:	Left Front Tire
Test Date:	2/21/08
Data File Time:	24:24 minutes
Cumulative Driving Time:	20:36 minutes
Start Point:	GAFB North Gate

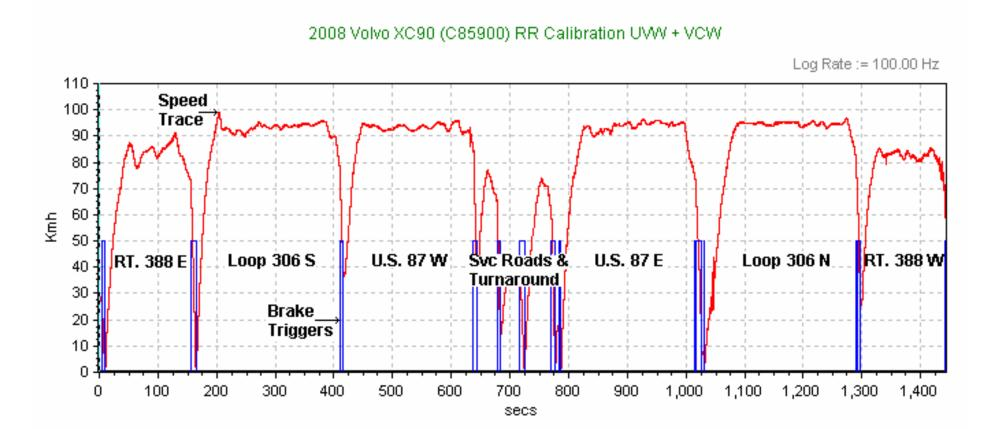


Scenario E:	Left Front Tire
Test Date:	2/21/08
Data File Time:	10:04 minutes
Cumulative Driving Time:	7:44 minutes
Start Point:	San Angelo Test Facility Shop

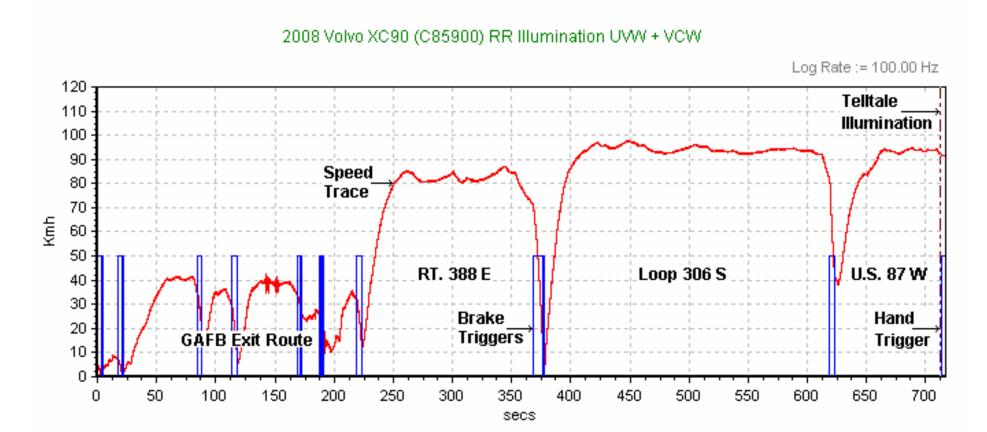


2008 Volvo XC90 (C85900) LF Illumination UVW + VCW

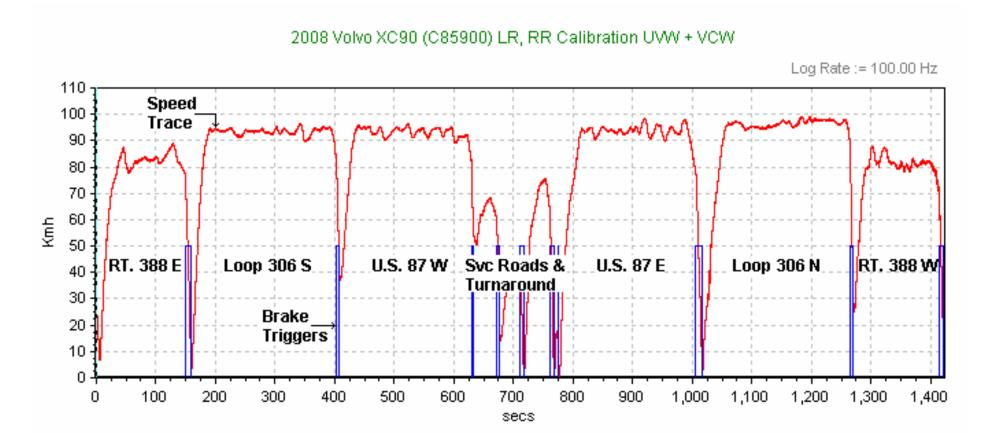
Scenario F:	Right Rear Tire
Test Date:	2/22/08
Data File Time:	24:04 minutes
Cumulative Driving Time:	20:34 minutes
Start Point:	GAFB North Gate



Scenario F:	Right Rear Tire
Test Date:	2/22/08
Data File Time:	11:57 minutes
Cumulative Driving Time:	7:29 minutes
Start Point:	San Angelo Test Facility Shop

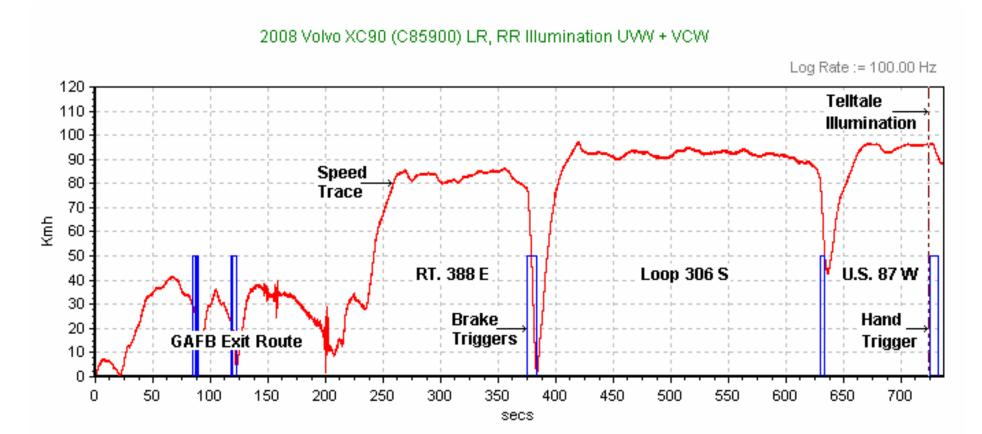


Scenario G:	Left Rear, Right Rear Tires
Test Date:	2/25/08
Data File Time:	23:43 minutes
Cumulative Driving Time:	20:35 minutes
Start Point:	GAFB North Gate



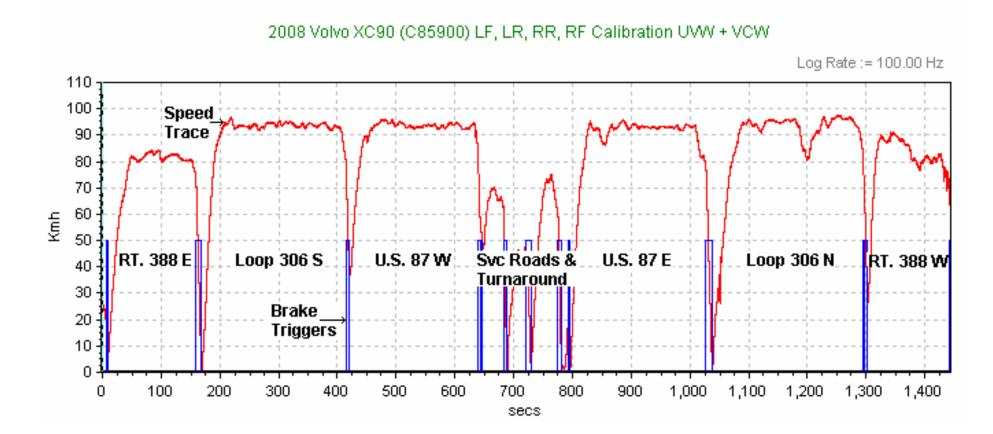
76

Scenario G:	Left Rear, Right Rear Tires
Test Date:	2/25/08
Data File Time:	12:17 minutes
Cumulative Driving Time:	7:35 minutes
Start Point:	San Angelo Test Facility Shop

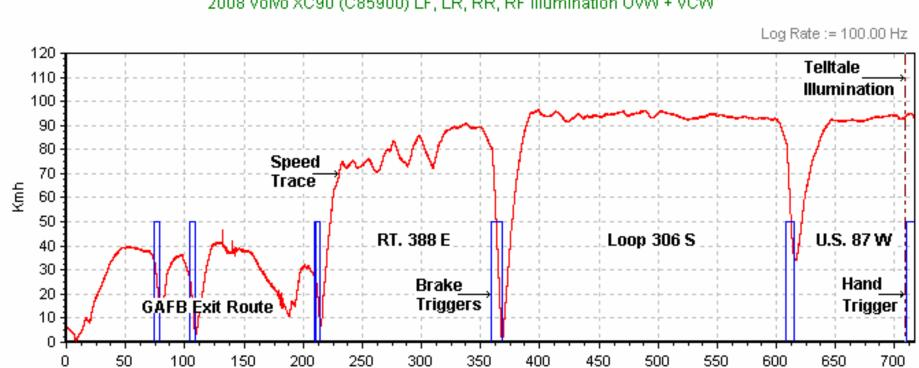


77

Scenario H:	Left Front, Left Rear, Right Rear, Right Front Tires
Test Date:	2/26/08
Data File Time:	24:04 minutes
Cumulative Driving Time:	20:36 minutes
Start Point:	GAFB North Gate



Scenario H:	Left Front, Left Rear, Right Rear, Right Front Tires
Test Date:	2/26/08
Data File Time:	11:57 minutes
Cumulative Driving Time:	7:36 minutes
Start Point:	San Angelo Test Facility Shop



secs

2008 Volvo XC90 (C85900) LF, LR, RR, RF Illumination UVW + VCW

Scenario I:	Compact Spare without Sensor Installed on Right Front Position at LLVW
Test Date:	2/20/08
Data File Time:	21:10 minutes
Cumulative Driving Time	
to Illumination:	14:14 minutes
Start Point:	San Angelo Test Facility Shop

Malfunction Detection Test:

