REPORT NUMBER 110-STF-08-002

## SAFETY COMPLIANCE TESTING FOR FMVSS NO. 110 TIRE SELECTION AND RIMS

SUZUKI MOTOR CORPORATION 2008 SUZUKI SX4 AWD FOUR-DOOR PASSENGER CAR NHTSA NO. C80500

U.S. DOT SAN ANGELO TEST FACILITY 131 COMANCHE TRAIL, BUILDING 3527 GOODFELLOW AFB, TEXAS 76908



November 9, 2007

FINAL REPORT

PREPARED FOR

U. S. DEPARTMENT OF TRANSPORTATION NATIONAL HIGHWAY TRAFFIC SAFETY ADMINISTRATION ENFORCEMENT OFFICE OF VEHICLE SAFETY COMPLIANCE 400 SEVENTH STREET, SW ROOM 6115 (NVS-220) WASHINGTON, D.C. 20590 This publication is distributed by the National Highway Traffic Safety Administration in the interest of information exchange. Opinions, findings and conclusions expressed in this publication are those of the author(s) and not necessarily those of the Department of Transportation or the National Highway Traffic Safety Administration. The United States Government assumes no liability for its contents or use thereof.

If trade or manufacturers' names or products are mentioned, it is only because they are considered essential to the object of the publication and should not be construed as an endorsement.

Prepared By: Doris Seehe
Approved By:
Accepted By: Jhursa M. Jacuntz
Acceptance Date:

				Technical Rep	oort Documentation Page
1. Report No. 2. Government Accession No.		3. Recipient's C			
110 CTE 00 000					
110-STF-08-002 4. Title and Subtitle				5. Report Date	
4. The and Subline				November 9, 2007	
Final Report of FMVSS 1	10 Compliance Tes	tina of			Organization Code
2008 Suzuki SX4 AWD F				o. i ononning c	
NHTSA No. C80500	5	,		STF	
7. Author(s)				8. Performing Organization Report #	
Jack Stewart, Junior Sys	tome Analyst			STF-DOT-08-1	10 002
9. Performing Organizati				10. Work Unit N	
9. Ferforming Organizati					IO. (TITAIS)
U.S. DOT San Angelo Te	est Facility			11. Contract or	Grant No.
131 Comanche Trail, Bui	ilding 3527				Crancelor
Goodfellow AFB, Texas					
12. Sponsoring Agency N	Name and Address			13. Type of Rep	oort and Period Covered
				Final Test Repo	ort
				October 11 and October 12, 2007	
U.S. DOT San Angelo Te				14. Sponsoring	
131 Comanche Trail, Bui					
Goodfellow AFB, Texas	76908			NVS-220	
15. Supplementary Notes	S				
16. Abstract					
Compliance tests were c					
in accordance with the sp No. TP-110P-02 for the c					
follows: NONE.	determination of FIVIN	v 22 1 10	U CON	ipliance. Test la	ilures identified were as
17. Key Words		18.	Distri	bution Statemen	it
		_			
		pies o	of this report are available from:		
Safety Engineering FMVSS 110 NHTSA			A Technical Information Services		
NPO-4					
			New Jersey Avenue, S.E.		
			shington, DC 20590		
				<u>is@dot.gov</u>	
19. Security Classificatio	n (of this report)	21. Nu	Imber	of Pages	22. Price
UNCLASSIFIED 41					
20. Security Classificatio	n (of this page)				
UNCLASSIFIED	20)				
Form DOT F 1700.7 (8-7	2)				

## TABLE OF CONTENTS

SE	ECTION	PAGE			
1	Purpose of Compliance Test 1				
2	2 Test Procedure and Discussion of Results 2				
3	Test Data				
4	Test Equi	oment List and Calibration Information			
5	Photograp	ohs			
	Figure				
	5.1 5.2 5.3 5.4 5.5 5.6 5.7 5.8 5.9 5.10 5.12 5.13 5.12 5.13 5.14 5.15 5.16 5.17 5.18 5.19 5.19 5.10 5.12 5.13 5.14 5.15 5.16 5.12 5.12 5.12 5.13 5.12 5.20 5.20 5.20 5.20	<ul> <li>% Frontal View from Left Side of Vehicle</li> <li>% Rear View from Right Side of Vehicle</li> <li>Vehicle Certification Label</li> <li>Vehicle Placard</li> <li>Tire Showing Brand</li> <li>Tire Showing Model</li> <li>Tire Showing Size, Load Index and Speed Symbol</li> <li>Tire Showing Construction</li> <li>Tire Showing Max Load Rating and Max Inflation Pressure</li> <li>Tire Showing Serial Number</li> <li>Rim Contour for Full Width of Cross Section</li> <li>Rim Showing Type Designation and DOT Symbol</li> <li>Right Front Rim Showing Manufacture Date</li> <li>Left Rear Rim Showing Manufacture Date</li> <li>Rim Markings</li> <li>Vehicle Front Seat Ballasted for Maximum Load</li> <li>Vehicle Rear Seat Ballasted for Cargo</li> <li>Vehicle on Weight Scales</li> </ul>			

## INTRODUCTION

## 1.1 PURPOSE OF COMPLIANCE TEST

A 2008 Suzuki SX4 AWD four-door passenger car was tested to determine if the vehicle was in compliance with the requirements of the standard. All tests were conducted in accordance with NHTSA, Office of Vehicle Safety Compliance (OVSC) Laboratory Test Procedure TP-110P-02, dated January 10, 2006.

## 1.2 TEST VEHICLE

The test vehicle was a 2008 Suzuki SX4 AWD four-door passenger car. Nomenclatures applicable to the test vehicle are:

## A. Vehicle Identification Number: JS2YB413485100278

- B. <u>NHTSA No.</u>: C80500
- C. Manufacturer: Suzuki Motor Corporation
- D. Manufacture Date: 06/2007

#### 1.3 TEST DATE

The test vehicle was tested October 11 and October 12, 2007.

#### TEST PROCEDURE AND SUMMARY OF RESULTS

## 2.1 <u>TEST PROCEDURE</u>

Prior to test, the test vehicle was inspected for completeness, systems operability and appropriate fuel and liquid levels, i.e., oil and coolant. The vehicle was then photographically documented. The right front and left rear wheels were removed from the vehicle and the tires were dismounted from the rims. The tires were inspected and identifying data was obtained. Pertinent information on the tires and rims were photographed.

Subsequent events included weighing the vehicle to establish delivered curb weight and the distribution of weight on the front and rear axles and each wheel position. Vehicle was ballasted to Normal Load weight, Full Occupant Load, and Maximum Vehicle Load weight. At each step of the ballasting procedure, data was recorded. Ballast was photographically documented for Maximum Vehicle Load weight. The vehicle maximum load on each wheel was measured. Data from each tire furnished with the vehicle were recorded. The vehicle tire placard was photographed and checked for compliance to location, format, and information requirements. Right front and left rear rims were measured from flange to flange, and rims markings were photographically documented. The owner's manual was checked for all required information on placard, tire loading, and general tire and loading parameters.

#### 2.2 SUMMARY OF RESULTS

The data indicate compliance of the Suzuki SX4 with all requirements tested

TEST DATA

## DATA SUMMARY SHEET

VEHICLE MAKE/MODEL/BODY STYLE: 2008 Suzuki SX4 AWD four-door passenger car				
VEHICLE NHTSA NO.: <u>C80500</u> VIN: <u>JS2YB413485100278</u>				
VEHICLE TYPE: Four-door passenger car DATE OF MANUFACTURE:	06/2007			
LABORATORY: US DOT San Angelo Test Facility				
PASSENGER CAR REQUIREMENTS	PASS/FAIL			
General (Data Sheet 2)				
The vehicle is equipped with tires that meet the requirements of S109. (S110, S4.1(a))	PASS			
Tire Load Limits (Data Sheet 5)				
The vehicle maximum load on the tire shall not be greater than the maximum load rating as marked on the sidewall of the tire. (S110, S4.2.1)	PASS			
The vehicle normal load on the tire is not be greater than the high speed performance test load specified in S5.5 of S109. (S110, S4.2.2)	PASS			
Placard and Tire Inflation Pressure Label (Data Sheets 4 and 5)				
The placard and tire inflation pressure label (if provided) are affixed and located correctly, and display the information and format required. (S110, S4.3)	PASS			
No inflation pressure other than the maximum permissible inflation pressure may be shown on the placard and, if any, tire inflation pressure label unless as required. (S110, S4.3.4)	PASS			
Rim (Data Sheet 3)				
Each rim is constructed to the dimensions of a rim specified for the application. (S110, S4.4.1(b))	PASS			
Owner's Manual (Data Sheet 7)				
Owner's manual or other document has discussion of Vehicle Placard Loading and Tires. (575.6 (a) (4))	PASS			
Owner's manual includes exact statement relating to "Steps for Determining Correct Load Limits." (575.6(a)(5))	PASS			

#### DATA SHEET 1 TEST VEHICLE INFORMATION/RECEIVING INSPECTION

VEHICLE MAKE/MODEL/BODY STYLE: 2008 Suzuki SX4 AWD four-door passenger car						
VEHICLE NHTSA NUMBER: C80500 TEST DATE: October 11, 2007						
VIN:: JS2YB413485100278 MANUFACTURE DATE: 06/2007						
GVWR: <u>1,725 kg (3,803 lbs)</u> GAWR(front): <u>940 kg (2,072 lbs)</u> GAWR(rear): <u>840 kg (1,852 lbs)</u>						
SEATING POSITIONS: FRONT 2 MID N/A REAR 3						
ODOMETER READING AT START OF TEST: 155.0 km (96.3 mi)						
ENGINE DATA:    4    Cylinders    2.0    Liters    Cubic Inches						
TRANSMISSION DATA: X Automatic Manual 4 No. of Speeds						
FINAL DRIVE DATA: Rear Drive Front DriveX 4 Wheel Drive						
CHECK APPROPRIATE BOXES FOR INSTALLED VEHICLE EQUIPMENT:						
X     Air Conditioning     X     Traction Control     X     Clock						
X     Tinted Glass     X     Tachometer     X     Roof Rack						
X         Power Steering         X         Cruise Control         X         Console						

Rear Window Defroster

Sun Roof or T-Top

Tilt Steering Wheel

Stereo

Telephone

Trailer Hitch

REMARKS: None

Power Windows

Power Seat(s)

Power Brakes

Power Door Locks

Antilock Brake System

Navigation System

Х

Х

Х

Х

Х

Х

Х

RECORDED BY: Jack R. Stewart

DATE: October 11, 2007

Other -

Driver Air Bag

Passenger Air Bag

Front Disc Brakes

Rear Disc Brakes

Side Curtain Air Bag(s)

Х

Х

Х

Х

Х

APPROVED BY: Kenneth H. Yates

#### DATA SHEET 2 VEHICLE TIRE IDENTIFICATION

VEHICLE MAKE/MODEL/BODY STYLE: 2008 Suzuki SX4 AWD four-door passenger car					
VEHICLE NHTSA NO C80500 VIN: _ JS2YB413485100278					
LABORATORY: US DOT San Angelo Test Facility TEST DATE: October 11, 2007					
All tires on the vehicle (exc	cluding the spare)	are the	same size:	(X)YES ()NO	
Spare tire is the same size	e as all other tires:		()YES	( X ) NO	
Tire Sidewall	Right Front		Left Rear (If different)	Spare Tire (If different)	
Manufacturer and Model	Bridgestone Turanza EL400			Maxxis	
Tire Size Designation	P205/60R16			T135/90D16	
Load Index/Speed Symbol	91H			102M	
Maximum Inflation Pressure	300 kPa (44 psi)			420 (60 psi)	
Maximum Load Rating	615 kg (1,356 lbs)			850 kg (1,874 lb)	
Tread/Traction/Temperature	300/A/A			N/A	
Tires Have "DOT" Markings	Yes			Yes	
Serial Number: Right Fre	ont <u>EL20JFL</u>	.1907	Left Front	EL20JFL1907	
Right Re	ear <u>EL20JFL</u>	1907	Left Rear	EL20JFL1907	
Spare	UYPDAB	C1707	-		
DATA INDICATES COMPLIANCE: PASS/FAIL: PASS					
REMARKS: None					

RECORDED BY: Jack R. Stewart

DATE: October 11, 2007

APPROVED BY: Kenneth H. Yates

#### DATA SHEET 3 VEHICLE RIM IDENTIFICATION

VEHICLE MAKE/MODEL/BODY STYLE: 2008 Suzuki SX4 AWD four-door passenger car VEHICLE NHTSA NO. C80500 VIN: JS2YB413485100278 LABORATORY: US DOT San Angelo Test Facility TEST DATE: October 11, 2007 **Rim Markings (if available): Right Front** Left Rear Manufacturer's Name, Symbol or Trademark Suzuki ZN Suzuki ZN Rim Size 16X6J 16X6J Date of Manufacture 070306 070307 Does Rim contain "DOT" symbol? (YES/NO) Yes Yes Other Rim Markings See Figures 5.13 and 5.16 Rim Inspection Comments: None Tire Inspection Comments: None Measured Measured Rim Size: Tire Size Rim Width **Rim Diameter** Right Front Wheel P205/60R16 6 in (15.2 cm) 16 in (40.6 cm) Left Rear Wheel P205/60R16 6 in (15.2 cm) 16 in (40.6 cm) Does stamped rim size (if available) agree with the measured rim size? Right front rim (X)YES () NO Left rear rim: (X)YES () NO Installed rims are suitable for installed tires? (X)YES ()NO Reference document: 2007 Tire and Rim Association Yearbook DATA INDICATES COMPLIANCE: PASS/FAIL: PASS REMARKS: Refer to Figures 5.13 and 5.16 for additional rim markings.

RECORDED BY: Jack R. Stewart

APPROVED BY: Kenneth H. Yates

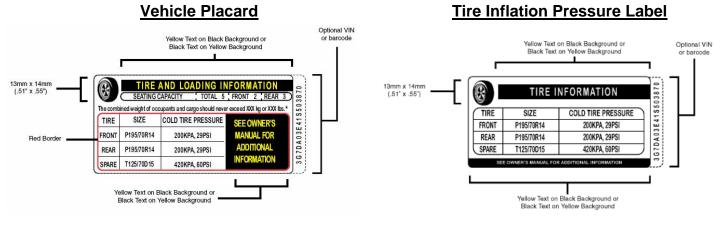
DATE: October 11, 2007

#### DATA SHEET 4 (1 of 2) VEHICLE PLACARD, AND TIRE INFLATION PRESSURE LABEL

VEHICLE MAKE/MODEL/BODY STYLE: 2008 Suzuki SX4 AWD four-door passenger ca					
VEHICLE NHTSA NO C80500 VIN: JS2YB413485100278					
LABORATORY: US DOT San Angelo Test Facility TEST DATE: October 12, 2007					
Identification of Vehicle Labeling	Identification of Vehicle Labeling				
(	Yes/No)	Location	PASS/FAIL		
1. Certification Label	Yes	Driver's side B pillar	Not applicable		
2. Vehicle Placard*	Yes	Driver's side B pillar	PASS		

3. Tire Inflation Pressure Label\* N/A

\* Labels are to be affixed to the driver's side B-pillar - otherwise refer to FMVSS 110 requirements.



#### FIGURE 1B (70 FR 14425)

FIGURE 2B (70 FR 14426)

#### Labeling Notes:

- 1. Tire size and pressure can be omitted from the Vehicle Placard if same data is displayed on a Tire Inflation Pressure Label.
- 2. The Alphanumeric Identifier or Barcode, is optional. It can be located vertically, along the right edge or the left edge of the placard or the label, or horizontally, along the bottom edge of the placard or the label.
- 3. Tire size can include the tire load range identification symbol ( "XL" or "reinforced", "B", "C", "D", "E", or "F"), the load index number, and the speed rating symbol, located immediately to the right of the tire size designation.
- 4. The tire "SIZE" heading can be replaced with "ORIGINAL TIRE SIZE" or "ORIGINAL SIZE."
- 5. The "SPARE" tire heading can be replaced with "SPARE TIRE."
- 6. For full size spare tires, the recommended cold tire inflation pressure can be replaced with "SEE ABOVE".
- 7. If no spare tire is provided, the word "NONE" is to replace the manufacturer's cold tire inflation pressure.

**Vehicle Placard** has the exact color and format as specified in the above figure and text is in English language. (X)YES ()NO

#### DATA SHEET 4 (2 of 2) VEHICLE PLACARD, AND TIRE INFLATION PRESSURE LABEL

Vehicle Placard and, if provided, Tire Inflation Pressure Label are permanently affixed. (X)YES ()NO Vehicle Placard information: Combined weight of occupants and cargo 370 kg (815 lbs) Seating Capacity: Total 5 Front 2 Rear 3 Is the number of belted seating positions the same as the labeled seating capacity? (X)YES ()NO Is the tire size and pressure provided? (X)YES ()NO Vehicle Placard or Tire Inflation Pressure Label tire information: Tire size: Front P205/60R16 Rear P205/60R16 Tire Inflation Pressure: Front 230 kPa (33 psi) Rear 230 kPa (33 psi) Are the sizes of the installed tires the same as the sizes of the labeled tires? (X)YES ()NO Is the labeled cold tire inflation pressure equal to or less than the sidewall labeled maximum cold tire inflation pressure? (X)YES ()NO (X)YES ()NO Front axle: Rear axle: PASS/FAIL: PASS DATA INDICATES COMPLIANCE:

RECORDED BY: Jack R. Stewart

REMARKS: None

DATE: October 12, 2007

APPROVED BY: Kenneth H. Yates

#### DATA SHEET 5 (1 of 4) CURB WEIGHT, NORMAL LOAD WEIGHT & MAXIMUM VEHICLE WEIGHT

VEHICLE MAKE/MODEL/BODY STYLE: 2008 Suzuki SX4 AWD four-door passenger car						
VEHICLE NHTSA NO C80500 VIN: JS2YB413485100278						
LABORATORY: US DOT San Angelo Test Facility TEST DATE: October 12, 2007						
Full Fluid Levels: Fuel <u>Full</u> Coolant <u>Full</u> Other Fluids* <u>Full</u> * Transmission, windshield washer, power steering fluid, & engine oil						
Tire Pressures: LF 230.0 kPa (33.4 psi) LR 230.0 kPa (33.4 psi)						
RF <u>230.0 kPa (33.4 psi)</u> RR <u>230.0 kPa (33.4 psi)</u>						
A. MEASURED CURB WEIGHT WITH INSTALLED OPTIONS AND ACCESSORIES						
LF <u>417 kg (919 lb)</u> LR <u>266 kg (587 lb)</u>						
RF 405 kg (893 lb) RR 266 kg (586 lb)						
Front Axle 822 kg (1,812 lb) Rear Axle 532 kg (1,173 lb)						
Total Vehicle 1,354 kg (2,985 lb)						
B. MEASURED VEHICLE NORMAL LOAD WEIGHT						
(1) Seating Capacity from Vehicle Placard = <u>5</u>						

(2) Normal Load Number of Occupants (Table in Section 10) <u>3</u>

Occupant Distribution: Front Seat 2 Second Seat 1

- (3) Total Normal Occupant Load <u>204 kg (450 lb)</u> [# of occupants x 68 KG per occupant]
- (4) Measured Normal Load on Axles

LF	467 kg (1,029 lb)	LR	318kg (701 lb)
RF	454 kg (1,000 lb)	RR	320kg (705 lb)
Front Axle	921 kg (2,029 lb)	Rear Axle	638 kg (1,406 lb)

## DATA SHEET 5 (2 of 4) CURB WEIGHT, NORMAL LOAD WEIGHT & MAXIMUM VEHICLE WEIGHT

- (5) Calculated Vehicle Normal Load on the Tire
   Front Tires [measured front axle normal load/2] = <u>460 kg (1,015 lbs)</u>
   Rear Tires [measured rear axle normal load/2] = <u>319 kg (703 lbs)</u>
- (6) High Speed Test Load From FMVSS 109 (S5.5)

	Front Axle	Rear Axle
Installed Tire Size	P205/60R16	P205/60R16
Max. Load Rating on Sidewall	615 kg (1,356 lbs)	615 kg (1,356 lbs)
High Speed Test Load (88% of sidewall max. load rating)	541 kg (1,193 lbs)	541kg (1,193 lbs)

Vehicle Normal Load on the Tire must not be greater than the High Speed Test Load

		PASS/FAIL
[B.(5) <b.(6)]< td=""><td>Front Tires</td><td>PASS</td></b.(6)]<>	Front Tires	PASS
	Rear Tires	PASS

## C. MEASURED VEHICLE WEIGHT WITH FULL OCCUPANT LOAD

(1)	Seating Capacity from Placard:					
		Total <u>5</u> Front	2	Rear <u>3</u>		
(2)	Full Occupant Load <u>340 kg (750 lbs)</u> [# of total occupants from C.(1) x 68 KG per occupant]					
(3)	Meas	sured Vehicle Weight with Full	Occupant Lo	bad		
	LF _	477 kg (1,051 lb)	LR _	378 kg (833 lb)		
	RF _	460 kg (1,014 lb)	RR _	380 kg (837 lb)		
Front	Axle _	937 kg (2,065 lb)	Rear Axle	758 kg (1,670 lb)		
		Total Vehicle 1,695 kg	(3,735 lb)	_		

## DATA SHEET 5 (3 of 4) CURB WEIGHT, NORMAL LOAD WEIGHT & MAXIMUM VEHICLE WEIGHT

## D. MEASURED MAXIMUM VEHICLE LOAD WEIGHT

(1)	Vehicle Capacity Weight (from placard) 370 kg (815 lbs)				
(2)	Full Occupant Load (from C.(2) above)) 340 kg (750 lbs)				
(3)	Luggage/Cargo Load (subtract (2) from (1)) 30 kg (65 lbs)				
(4)	<ul> <li>Measured Vehicle Maximum Load on Axles</li> </ul>				
	LF <u>477 kg (1,051 lb</u> RF <u>460 kg (1,014 lb</u>		LR <u>393 kg</u> (866 lb) RR <u>394 kg</u> (868 lb)		
Front Axle 937 kg (2,065 lb) Rear Axle 787 kg (1,734 lb)					
	Total Vehicle <u>1,724 kg (3,799 lb)</u>				
(5)	<ul> <li>(5) Calculated Vehicle Maximum Load on the Tire Front Tires [measured front axle maximum load/2] = 468 kg (1,033 lbs) Rear Tires [measured rear axle maximum load/2] = 393 kg (867 lbs)</li> </ul>				
			= <u> </u>		
(6)	Tire Sidewall Maximum Load		J = (007 103)		
(6)	-		Rear		
(6)	-	Ratings			

Vehicle Maximum Load on the tire must not be greater than the Maximum Load Rating Marked on the Tire Sidewall.

		PASS/FAIL
[D.(5) <d.(6)]< td=""><td>Front Tires</td><td>PASS</td></d.(6)]<>	Front Tires	PASS
	Rear Tires	PASS

#### DATA SHEET 5 (4 of 4) CURB WEIGHT, NORMAL LOAD WEIGHT & MAXIMUM VEHICLE WEIGHT

(7) Tire Load Ratings at Vehicle Placard or Tire Inflation Pressure Label Recommended Cold Tire Inflation Pressure.

	Front Axle	Rear Axle		
Labeled Tire Size	P205/60R16	P205/60R16		
Labeled Cold Inflation Pressure	230 kPa (33 psi)	230 kPa (33 psi)		
Load Rating at This Pressure*	603 kg (1,329 lbs)	603 kg (1,329 lbs)		
*Reference used to obtain Load Rating: 2007 Tire & Rim Association Yearbook				

Vehicle Normal Load on the Tire must not be greater than the Tire Load Rating at the Labeled Cold Tire Inflation Pressure.

		PASS/FAIL
[B.(5) <d.(7)]< td=""><td>Front Tires</td><td>PASS</td></d.(7)]<>	Front Tires	PASS
	Rear Tires	PASS

Vehicle Maximum Load on the tire must not be greater than the Tire Load Rating at the Labeled Cold Tire Inflation Pressure.

		PASS/FAIL
[D.(5) <d.(7)]< td=""><td>Front Tires</td><td>PASS</td></d.(7)]<>	Front Tires	PASS
	Rear Tires	PASS

DATA INDICATES COMPLIANCE:

PASS/FAIL: PASS

DATE: October 12, 2007

REMARKS: None

RECORDED BY: Jack R. Stewart

APPROVED BY: Kenneth H. Yates

### DATA SHEET 7 (1 of 2) OWNER'S MANUAL REQUIREMENTS

VEHICLE MAKE/MODEL/BODY STYLE: 2008 Suzuki SX4 AWD four-door passenger car

VEHICLE NHTSA NO. C80500 VIN: JS2YB413485100278

LABORATORY: US DOT San Angelo Test Facility TEST DATE: September 15, 2007

Part 575.6(a) Paragraph	Required Discussion Topic	Discussed in Manual? (YES/NO)	Page Numbers
(4)(i)	Tire labeling, including a description and explanation of each marking on the tires provided with the vehicle, and information about the location of the Tire Identification Number (TIN).	Yes	9-24
(4)(ii)	(A) Description and explanation of recommended cold tire inflation pressure.	Yes	9-26
	(B) Description and explanation of FMVSS 110 Vehicle Placard and Tire Inflation Pressure Label and their location(s).	Yes	9-26
	(C) Description and explanation of adverse safety consequences of under-inflation including tire failure.	Yes	9-27
	(D) Description and explanation for measuring and adjusting air pressure to achieve proper inflation.	Yes	9-26
(4)(iii)	Glossary of tire terminology, including "cold tire pressure," maximum inflation pressure," and "recommended inflation pressure," and all non-technical terms defined in S3 of FMVSS 110 & 139.	Yes	9-32
(4)(vi)	Tire care, including maintenance and safety practices.	Yes	9-27
(4)(v)	(A) Description and explanation of locating and understanding load limit information, total load capacity, seating capacity, towing capacity, and cargo capacity.	Yes	9-33, 34
	(B) Description and explanation for calculating total and cargo load capacities with varying seating configurations including quantitative examples showing/illustrating how the vehicle's cargo and luggage capacity decreases as the combined number and size of occupants increases.	Yes	9-34
	(C) Description and explanation for determining compatibility of tire and vehicle load capabilities.	Yes	9-34
	(D) Description and explanation of adverse safety consequences of overloading on handling and stopping and on tires.	Yes	9-33

## **Owner's Manual Discusses:**

#### DATA SHEET 7 (2 of 2) OWNER'S MANUAL REQUIREMENTS

# The following statement, in the English language, is provided verbatim in the Owner's Manual. Reference Part 575.6(a)(5) YES (X) NO ()

Steps for Determining Correct Load Limit --

- (1) Locate the statement "The combined weight of occupants and cargo should never exceed XXX kg or XXX lbs." on your vehicle's placard.
- (2) Determine the combined weight of the driver and passengers that will be riding in your vehicle.
- (3) Subtract the combined weight of the driver and passengers from XXX kg or XXX lbs.
- (4) The resulting figure equals the available amount of cargo and luggage load capacity. For example, if the "XXX" amount equals 1400 lbs. and there will be five 150 lb passengers in your vehicle, the amount of available cargo and luggage load capacity is 650 lbs. (1400-750 (5x150) = 650 lbs.)
- (5) Determine the combined weight of the luggage and cargo being loaded on the vehicle. That weight may not safely exceed the available cargo and luggage load capacity calculated in Step 4.
- (6) If your vehicle will be towing a trailer, load from your trailer will be transferred to your vehicle. Consult this manual to determine how this reduces the available cargo and luggage load capacity of your vehicle.

DATA INDICATES COMPLIANCE:

PASS/FAIL: PASS

REMARKS: In Step (5), the second 'the' is omitted from the owner's manual statement.

RECORDED BY: Jack R. Stewart

DATE: October 11, 2007

APPROVED BY: Kenneth H. Yates

## TEST EQUIPMENT LIST AND CALIBRATION INFORMATION

		MODEL/		NEXT
EQUIPMENT	DESCRIPTION	SERIAL NO	CAL. DATE	CAL. DATE
PLATFORM	HOWE RICHARDSON	MODEL #6401	8/14/2007	8/14/2008
SCALE		SERIAL #0181-		
(BALLAST)		5509-26		
AIR PRESSURE	ASHCROFT	MODEL #D1005PS	12/20/07	12/20/2008
GAUGE	GENERAL PURPOSE	02L 100 PSI		
	DIGITAL GAUGE	SERIAL #20017398-		
		01		
FLOOR SCALES	INTERCOMP SW	PART #100156	8/14/2007	8/14/2008
(VEHICLE)	DELUXE SCALES	SERIAL #27032382		

#### TABLE 1 – EQUIPMENT INFORMATION LIST

## SECTION 5 PHOTOGRAPHS





#### FIGURE 5.2 ¾ REAR FROM RIGHT SIDE OF VEHICLE



FIGURE 5.3 VEHICLE CERTIFICATION LABEL



FIGURE 5.4 VEHICLE PLACARD



FIGURE 5.5 TIRE SHOWING BRAND



FIGURE 5.6 TIRE SHOWING MODEL



FIGURE 5.7 TIRE SHOWING SIZE, LOAD INDEX, AND SPEED SYMBOL

2008 SUZUKI SX4 NHTSA NO. C80500 FMVSS NO. 110




FIGURE 5.8 TIRE SHOWING CONSTRUCTION





FIGURE 5.10 TIRE SHOWING SERIAL NUMBER



FIGURE 5.11 RIM CONTOUR FOR FULL WIDTH OF CROSS SECTION

2008 SUZUKI SX4 NHTSA NO. C80500 FMVSS NO. 110



FIGURE 5.12 RIM SHOWING SIZE




FIGURE 5.13 RIM SHOWING TYPE DESIGNATION AND DOT SYMBOL





FIGURE 5.15 LEFT REAR RIM SHOWING MANUFACTURE DATE

2008 SUZUKI SX4 NHTSA NO. C80500 FMVSS 110



FIGURE 5.16 RIM MARKINGS



FIGURE 5.17 VEHICLE FRONT SEAT BALLASTED FOR MAXIMUM LOAD





FIGURE 5.19 REAR OF VEHICLE SHOWN BALLASTED FOR CARGO

2008 SUZUKI SX4 NHTSA NO. C80500 FMVSS NO. 110



FIGURE 5.20 VEHICLE ON WEIGHT SCALES