**REPORT NUMBER: 301-MGA-2007-002** 

#### SAFETY COMPLIANCE TESTING FOR FMVSS 301R FUEL SYSTEM INTEGRITY – REAR IMPACT

NISSAN MOTOR CO., LTD. 2006 NISSAN PATHFINDER LE 4X2 NHTSA NUMBER: C65200

PREPARED BY:
MGA RESEARCH CORPORATION
5000 WARREN ROAD
BURLINGTON, WI 53105



Test Date: April 10, 2007

Final Report Date: May 8, 2007

#### **FINAL REPORT**

PREPARED FOR:
U.S. DEPARTMENT OF TRANSPORTATION
NATIONAL HIGHWAY TRAFFIC SAFETY ADMINISTRATION
ENFORCEMENT
OFFICE OF VEHICLE SAFETY COMPLIANCE
400 SEVENTH STREET, SW, ROOM 6111
WASHINGTON, D.C. 20590

This final test report was prepared for the U.S. Department of Transportation, National Highway Traffic Safety Administration, in response to Contract Number DTNH22-06-C-00030.

This publication is distributed by the U.S. Department of Transportation, National Highway Traffic Safety Administration, in the interest of information exchange. The opinions, findings and conclusions expressed in this publication are those of the author(s) and not necessarily those of the Department of Transportation or the National Highway Traffic Safety Administration. The United States Government assumes no liability for its contents or use thereof. If trade or manufacturers' names or products are mentioned it is only because they are considered essential to the object of the publication and should not be construed as an endorsement. The United States Government does not endorse products or manufacturers.

Prepared by:

Joe Fleck, Project Engineer

Date: 4/13/07

Reviewed by: David Winkelbauer, Facility Director

Date: 4/13/07

FINAL REPORT ACCEPTED BY:

Technical Report Documentation Page					
1. Report No. 301-MGA-2007-002	2. Government Accession No.	3. Recipient's Ca	talog No.		
4. Title and Subtitle Final Report for Fuel System Integrity Test of a 2006 Nissan Pathfinder LE 4x2 NHTSA No.: C65200		5. Report Date May 8, 2007 6. Performing On	ganization Code		
7. Author(s) Joe Fleck, Project Engineer		MGA 8. Performing Ori No. 301-MGA-2007-	ganization Report		
9. Performing Organization I MGA Research Corporation 5000 Warren Road		10. Work Unit No	).		
Burlington, WI 53105		11. Contract or G DTNH22-06-C-0			
<ul><li>12. Sponsoring Agency Nan</li><li>U.S. Department of Transpondational Highway Traffic San</li></ul>	ortation	13. Type of Repo Covered Final Report 4/10/07 to 5/08/0			
Enforcement, Office of Vehi 400 Seventh Street, SW, Ro Washington, D.C. 20590	cle Safety Compliance	14. Sponsoring Agency Code NVS-220			
15. Supplementary Notes					
Corporation on April 10, 200 The impact velocity was 79.2 degrees Celsius.	d on a 2006 Nissan Pathfinder 7. This test was conducted to 2 km/h. The ambient temperat	obtain data indicar ure at the time of ir	nt of FMVSS 301R. mpact was 12		
17. Key Words  Fuel System Integrity Test 2006 Nissan Pathfinder LE 4x2 NHTSA No: C65200		from: National Highwa Admin., Technic Room 5108 (NP 400 Seventh Str	port are available by Traffic Safety al Ref. Division, O-230) eet, S.W.		
19. Security Classif. (of this report) Unclassified	20. Security Classif. (of this page) Unclassified	Washington, D.0 21. No. of Pages 50	22. Price		

### TABLE OF CONTENTS

<u>Section</u>		<u>Page No</u>
1	Purpose and Summary of Test	1
2	Data Sheets	2
Data Sheet No.		Page No.
1	Test Vehicle Specifications	2
2	Pre-Test Data	4
3	Moving Barrier Data	6
4	Post-Test Data	7
5	Static Rollover Test Data	8
Farma Na		
Form No.		
1	Test Vehicle Information	10
<u>Appendix</u>		
Α	Photographs	Α

#### **SECTION 1**

#### **PURPOSE AND SUMMARY OF TEST**

#### **PURPOSE**

This rear impact test is sponsored by the National Highway Traffic Safety Administration (NHTSA) under contract number DTNH22-06-C-00030. The purpose of this test is to reduce deaths and injuries occurring from fires that result from fuel spillage during and after motor vehicle crashes and resulting from ingestion of fuels during siphoning.

#### SUMMARY

A 2006 Nissan Pathfinder LE 4x2 was impacted by a Moving Deformable Barrier (MDB) at a velocity of 79.2 km/h. The test was performed at MGA Research Corporation on April 10, 2007. Pre-and post-test photographs of the vehicle and dummies can be found in Appendix A.

One real-time camera and three high-speed cameras were used to document the impact event. In addition, real-time video was taken of the gas cap closing and static rollover.

Left Rear Half
Right Rear Half
Overhead Rear Half
Real Time Pan
1000 fps
1000 fps
24 fps

Two ballast Part 572B, 50<sup>th</sup> percentile male anthropomorphic test devices (ATDs) were placed in the driver and right-front passenger seating positions according to dummy placement instructions specified in the Laboratory Indicant Test Procedure.

There was no Stoddard Solvent leakage after the event or during any phase of the static rollover.

## SECTION 2 DATA SHEETS

## DATA SHEET NO. 1 TEST VEHICLE SPECIFICATIONS

Test Vehicle: 2006 Nissan Pathfinder LE 4x2 NHTSA No.: C65200
Test Program: FMVSS 301 Fuel System Integrity Test Date: 4/10/2007

#### **TEST VEHICLE INFORMATION**

Manufacturer	Nissan
Model	Pathfinder
Body Style	LE
Major Options	Navigation Package
NHTSA No.	C65200
VIN	5N1AR18U06C655172
Color	Silver Lightnin
Delivery Date	1/8/2007
Odometer Reading (mile)	366
Dealer	Jim Bass Nissan, Inc.
Transmission	Automatic Overdrive
Final Drive	Rear
Number of Cylinders	6
Engine Displacement (L)	4.0
Engine Placement	Longitudinal

#### DATA FROM VEHICLE'S CERTIFICATION LABEL

Manufactured By	Nissan Motor Co., Ltd.
Date of Manufacture	04/06

GVWR (kg)	2631
GAWR Front (kg)	1259
GAWR Rear (kg)	1588

#### **VEHICLE CAPACITY DATA**

Measured Parameter	Front	Rear	Third	Total
Type of Seats	Bucket	Bench	Bench	
Number of Occupants	2	3	2	7
Capacity Wt. (VCW) (kg)				507
Number of Occupants x 68 kg.				476
Cargo Wt. (RCLW) (kg)				31

## DATA SHEET NO. 1 (continued) TEST VEHICLE SPECIFICATIONS

Test Vehicle: 2006 Nissan Pathfinder LE 4x2 NHTSA No.: C65200
Test Program: FMVSS 301 Fuel System Integrity Test Date: 4/10/2007

#### DATA FROM VEHICLE'S TIRE PLACARD

Measured Parameter	Front	Rear
Maximum Tire Pressure (kPa)	300	300
Cold Pressure (kPa)	240	240
Recommended Tire Size	P265/65R17	P265/65R17
Recommended Load Range	110	110
Tire Size on Vehicle	P265/65R17	P265/65R17
Tire Manufacturer	General	General
Location of Placard of Vehicle	Driver Door, B-Post	
Type of Spare Tire (full size/space saver)	Full Size	

### DATA SHEET NO. 2 PRE-TEST DATA

Test Vehicle: 2006 Nissan Pathfinder LE 4x2 NHTSA No.: C65200
Test Program: FMVSS 301 Fuel System Integrity Test Date: 4/10/2007

### **WEIGHT OF TEST VEHICLE**

		As Delivered (UVW) (Axle)			As Te	sted (ATW)	(Axle)
	Units	Front	Rear	Total	Front	Rear	Total
Left	kg	507.6	537.9		543.0	590.6	
Right	kg	520.7	533.0		553.4	585.6	
Ratio	%	49.0	51.0		48.2	51.8	
Totals	kg	1028.3	1070.9	2099.2	1096.4	1176.2	2272.6

### **CALCULATION OF TARGET TEST WEIGHT (TTW)**

Measured Parameter	Units	Value
Total Delivered Weight (UVW)	kg	2099.2
Rated Cargo/Luggage Weight (RCLW)	kg	31
Weight of 2 P572B ATDs	kg	148
Calculated Vehicle Target Weight (TVTW)	kg	2278.2

Vehicle Wheelbase	2851 mm	
Weight of Ballast secured in cargo area	29 kg	
Method of Securing Ballast	On rearmost seat with ratchet straps	
Vehicle Components Removed for Weight Reduction	None	

#### **VEHICLE ATTITUDES**

	Units	LF	RF	LR	RR
As Delivered	mm	852	857	862	869
As Tested	mm	844	845	858	867

## DATA SHEET NO. 2 (continued) PRE-TEST DATA

Test Vehicle: 2006 Nissan Pathfinder LE 4x2 NHTSA No.: C65200
Test Program: FMVSS 301 Fuel System Integrity Test Date: 4/10/2007

#### **FUEL SYSTEM DATA**

	Units: Liters	
Usable Capacity of "Standard Tank" (Owner's Manual)	80.0	
Usable Capacity Figure Furnished by COTR	80.0	
Usable Capacity of "Optional" Tank	-	
92-94% of Usable Capacity	73.6 to 75.2	
Actual Test Volume (entire fuel system filled)	74.6	

Test Fluid Type	Stoddard Solvent
Test Fluid Kinematic Viscosity (centistokes)	2.1 cSt @ 20° C
Test Fluid Color	Purple
Type of Vehicle Fuel Pump	Electrical
Activate Electric Fuel Pump Operation with Ignition Switch ON, but Engine OFF	Yes

components, capacity, etc.)
-----------------------------

## DATA SHEET NO. 3 MOVING BARRIER DATA

Test Vehicle: 2006 Nissan Pathfinder LE 4x2 NHTSA No.: C65200
Test Program: FMVSS 301 Fuel System Integrity Test Date: 4/10/2007

#### **MOVING BARRIER'S TEST WEIGHT**

	Units	Front	Rear	Total
Left	kg	400.1	282.6	
Right	kg	370.2	311.0	
Ratio	%	56.5	43.5	
Totals	kg	770.3	593.6	1363.9

Tires (Mfr, line, size)	Yukohoma
Tire Pressure (kPa)	207
Brake Abort System (Yes/No)?	Yes
Date of Last Calibration	11/29/2006

## DATA SHEET NO. 4 POST-TEST DATA

Test Vehicle: 2006 Nissan Pathfinder LE 4x2 NHTSA No.: C65200
Test Program: FMVSS 301 Fuel System Integrity Test Date: 4/10/2007

#### **IMPACT VELOCITY**

	Units: km/h
Required Impact Velocity	80.0
Actual Impact Velocity (Trap No. 1)	79.2
Actual Impact Velocity (Trap No. 2)	79.2
Average Impact Speed	79.2

Temperature at Time of Impact (°C)	12
Test Time	2:28 pm

#### **WELDING ROD IMPACT POINT**

	Units: mm
Vertical distance from target center (+ above target / - below target)	2 mm above
Horizontal distance from target center (+ to the right / - to the left)	18 mm to the right

### DATA SHEET NO. 5 STATIC ROLLOVER TEST DATA

Test Vehicle: 2006 Nissan Pathfinder LE 4x2 NHTSA No.: C65200
Test Program: FMVSS 301 Fuel System Integrity Test Date: 4/10/2007

#### STODDARD SOLVENT SPILLAGE MEASUREMENT

- B. For the 5 minute period after motion ceases:

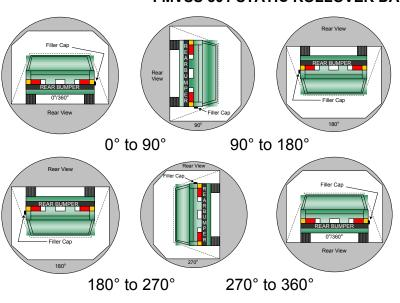
  Og

  (Maximum Allowable = 28 grams)
- C. For the following 25 minutes:

  Og

  (Maximum Allowable = 28 grams/minute)
- D. Spillage: None

#### **FMVSS 301 STATIC ROLLOVER DATA**



- 1. The specified fixture rollover rate for each 90° of rotation is 60 to 180 seconds.
- 2. The position hold time at each position is 300 seconds (minimum).

3. Details of Stoddard Solvent spillage locations: Not Applicable

## DATA SHEET NO. 5 (continued) STATIC ROLLOVER TEST DATA

Test Vehicle: 2006 Nissan Pathfinder LE 4x2 NHTSA No.: C65200
Test Program: FMVSS 301 Fuel System Integrity Test Date: 4/10/2007

#### STODDARD SOLVENT SPILLAGE MEASUREMENT Hold Time = 5 minutes at all intervals

0° TO 90° Rotation Time (sec) = 119 sec

Test Phase	Spillage (g)	Spillage Details
First 5 minutes from onset of rotation	0	
Sixth minute from onset of rotation	0	
Seventh minute from onset of rotation	0	
Eight minute if required	N/A	

#### 90° TO 180° Rotation Time (sec) = 118 sec

Test Phase	Spillage (g)	Spillage Details
First 5 minutes from onset of rotation	0	
Sixth minute from onset of rotation	0	
Seventh minute from onset of rotation	0	
Eight minute if required	N/A	

#### **180° TO 270° Rotation Time (sec) =** <u>117 sec</u>

Test Phase	Spillage (g)	Spillage Details
First 5 minutes from onset of rotation	0	
Sixth minute from onset of rotation	0	
Seventh minute from onset of rotation	0	
Eight minute if required	N/A	

#### **270° TO 360° Rotation Time (sec) =** 118 sec

Test Phase	Spillage (g)	Spillage Details
First 5 minutes from onset of rotation	0	
Sixth minute from onset of rotation	0	
Seventh minute from onset of rotation	0	
Eight minute if required	N/A	

## FORM 1 TEST VEHICLE INFORMATION

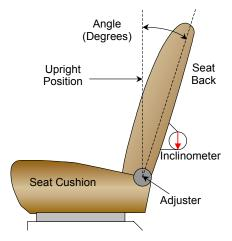
Test Vehicle: 2006 Nissan Pathfinder LE 4x2 NHTSA No.: C65200
Test Program: FMVSS 301 Fuel System Integrity Test Date: 4/10/2007

#### **NORMAL DESIGN RIDING POSITION**

For both driver and passenger seat backs:

Use the door sill as the reference for measuring the seat back angle.

Driver Seat Back Angle	21°
Passenger Seat Back Angle	21°



FRONT SEAT ASSEMBLY

#### **SEAT FORE/AFT POSITIONING**

	Total Fore/Aft Travel	Placed in Position #
Driver Seat	240 mm	120 mm
Passenger Seat	240 mm	120 mm

#### **D-RING ADJUSTMENT**

The driver and passenger D-rings were placed in the uppermost position.

#### STEERING COLUMN ADJUSTMENT

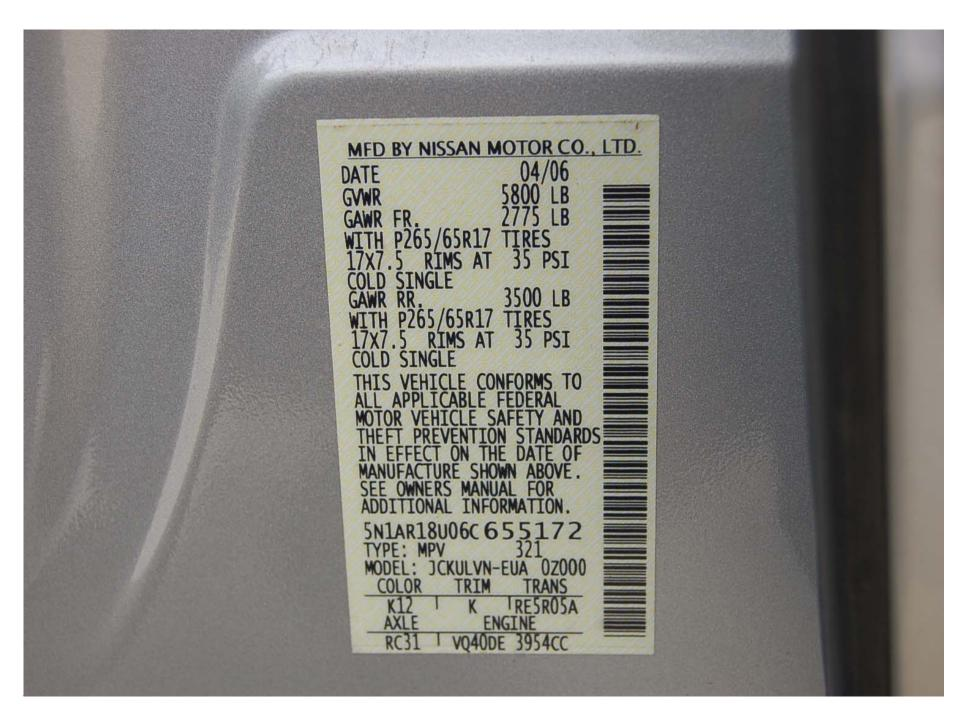
The steering column was placed in the mid position.

# APPENDIX A PHOTOGRAPHS

#### **TABLE OF PHOTOGRAPHS**

		<u>Page No.</u>
Photo No. 1.	Vehicle's Certification Label	A-1
Photo No. 2.	Vehicle's Tire Placard	A-2
Photo No. 3.	Pre-Test Front View of Vehicle	A-3
Photo No. 4.	Post-Test Front View of Vehicle	A-4
Photo No. 5.	Pre-Test Left Side View of Vehicle	A-5
Photo No. 6.	Post-Test Left Side View of Vehicle	A-6
Photo No. 7.	Pre-Test Right Side View of Vehicle	A-7
Photo No. 8.	Post-Test Right Side View of Vehicle	A-8
Photo No. 9.	Pre-Test Rear View of Vehicle	A-9
Photo No. 10.	Post-Test Rear View of Vehicle	A-10
Photo No. 11.	Pre-Test ¾ Frontal View From Right Side of Vehicle	A-11
Photo No. 12.	Post-Test ¾ Frontal View From Right Side of Vehicle	A-12
Photo No. 13.	Pre-Test ¾ Rear View From Left Side of Vehicle	A-13
Photo No. 14.	Post-Test ¾ Rear View From Left Side of Vehicle	A-14
Photo No. 15.	Post-Test Impact Point	A-15
Photo No. 16.	Pre-Test Underbody View 1	A-16
Photo No. 17.	Post-Test Underbody View 1	A-17
Photo No. 18.	Pre-Test Underbody View 2	A-18
Photo No. 19.	Post-Test Underbody View 2	A-19
Photo No. 20.	Pre-Test Underbody View 3	A-20
Photo No. 21.	Post-Test Underbody View 3	A-21
Photo No. 22.	Pre-Test Underbody View 4	A-22
Photo No. 23.	Post-Test Underbody View 4	A-23
Photo No. 24.	Pre-Test Front View of MDB	A-24
Photo No. 25.	Pre-Test ¾ Right Side View of MDB	A-25
Photo No. 26	Post-Test 3/4 Right Side View of MDB	A-26

		<u>Page No.</u>
Photo No. 27.	Pre-Test ¾ Left Side View of MDB	A-27
Photo No. 28.	Post-Test ¾ Left Side View of MDB	A-28
Photo No. 29.	Post-Test Top View of MDB	A-29
Photo No. 30.	Static Rollover at 90 Degrees	A-30
Photo No. 31.	Static Rollover at 180 Degrees	A-31
Photo No. 32.	Static Rollover at 270 Degrees	A-32
Photo No. 33.	Static Rollover at 360 Degrees	A-33







Pre-Test Front View of Vehicle



Post-Test Front View of Vehicle



Pre-Test Left Side View of Vehicle



Post-Test Left Side View of Vehicle



Pre-Test Right Side View of Vehicle



Post-Test Right Side View of Vehicle



Pre-Test Rear View of Vehicle



Post-Test Rear View of Vehicle



Pre-Test ¾ Frontal View From Right Side of Vehicle



Post-Test ¾ Frontal View From Right Side of Vehicle



Pre-Test 3/4 Rear View From Left Side of Vehicle




Post-Test 3/4 Rear View From Left Side of Vehicle



Post-Test Impact Point




Pre-Test Underbody View 1



Post-Test Underbody View 1



Pre-Test Underbody View 2



Post-Test Underbody View 2



Pre-Test Underbody View 3



Post-Test Underbody View 3



Pre-Test Underbody View 4



Post-Test Underbody View 4



Pre-Test Front View of MDB



Pre-Test ¾ Right Side View of MDB



Post-Test ¾ Right Side View of MDB




Pre-Test ¾ Left Side View of MDB



Post-Test ¾ Left Side View of MDB




Post-Test Top View of MDB



Static Rollover at 90 Degrees



Static Rollover at 180 Degrees



Static Rollover at 270 Degrees



Static Rollover at 360 Degrees