REPORT NO. 207-KAR-06-005

## INDICANT TESTING FOR FMVSS 207

### **SEATING SYSTEMS**

2006 FORD RANGER 2-DOOR EXTRA CAB TRUCK

NHTSA NO. C60207

PREPARED BY:
KARCO ENGINEERING, LLC
9270 HOLLY ROAD
ADELANTO, CALIFORNIA 92301



October 17, 2006

FINAL REPORT

PREPARED FOR:
U.S. DEPARTMENT OF TRANSPORTATION
NATIONAL HIGHWAY TRAFFIC SAFETY ADMINISTRATION
SAFETY ASSURANCE
OFFICE OF VEHICLE SAFETY INDICANT
ROOM 6115 (NSA-31)
400 SEVENTH STREET, SW
WASHINGTON, D.C. 20590

This final test report was prepared for the U.S. Department of Transportation, National Highway Traffic Safety Administration, under Contract DTNH22-01-C-31025.

This publication is distributed by the U.S. Department of Transportation, National Highway Traffic Safety Administration in the interest of information exchange. The opinions, findings and conclusions expressed in this publication are those of the author(s) and not necessarily those of the Department of Transportation or the National Highway Traffic Safety Administration. The United States Government assumes no liability for its contents or use thereof. If trade or manufacturers' names or products are mentioned, it is only because they are considered essential to the object of the publication and should not be construed as an endorsement. The United States Government does not endorse products or manufacturers.

Prepared by:	Mr. Rupesh B. Patel, Project Engineer KARCO Engineering, LLC	Date: _	October 17, 2006
Reviewed by:	Mr. Matthew A. Ivory, Project Manager KARCO Engineering, LLC	Date: _	October 17, 2006
Approved by:	Mr. Frank D. Richardson, Program Manager KARCO Engineering, LLC	Date: _	October 17, 2006
FINAL REPORT A	ACCEPTED BY:		
Accepted By:			
Acceptance Date:			

**Technical Report Documentation Page** 

16	scrimcai Neport Documentant	ni i age			
1. Report No. 207-KAR-06-005	2. Government Accession No.	3. Recipient's Catalo	og No.		
4. Title and Subtitle Final Report of FMVSS 207 Indicant 2006 Ford Ranger 2-Door Extra Cab NHTSA NO. C60207	<ul><li>5. Report Date October 17, 2006</li><li>6. Performing Organization Code KAR</li></ul>				
-	Project Manager, KARCO Project Engineer, KARCO	8. Performing Organ 207-KAR-06-00			
Performing Organization Name and Addr KARCO Engineering, LLC     9270 Holly Road	ress	10. Work Unit No.			
Adelanto, California 92301		11. Contract or Gran DTNH22-01-C-3			
Sponsoring Agency Name and Address U.S. Department of Transportation     National Highway Traffic Safety Adn     Safety Assurance	ninistration	13. Type of Report a October 11 thru	ond Period October 17, 2006		
Office of Vehicle Safety Indicant Mail Code: NSA-30 400 Seventh Street, SW, Room 611 Washington, D.C. 20590	1	14. Sponsoring Agency Code NSA-30			
15. Supplementary Notes					
specifications of the Office of Vehicle	e subject 2006 Ford Ranger 2-Door Ex e Safety Indicant Test Procedure No. T d indicant test data for a new FMVSS 2	P-207-09 for the det	ermination of FMVSS		
17. Key Words  18. Distribution Statement Copies of this report are available from: National Highway Traffic Safety Admin. Technical Information Services (TIS) Room 5108 (NAD-40) 400 Seventh St., SW Washington, DC 20590 Telephone No.: 202-366-4946					
19. Security Classification (of this report) UNCLASSIFIED	20. Security Classification (of this page) UNCLASSIFIED	21. No. of Pages 72	22. Price		

Form DOT F1700.7 (8-72)

### TABLE OF CONTENTS

<u>Section</u>		<u>Page</u>
1	Purpose of Indicant Test	1
2	Indicant Test Procedure and Data Summary	2
3	Indicant Test Data	4
4	No Indicant Data (if applicable)	
<u>Appendix</u>		
Α	Photographs	
В	Data Plots	
С	Test Equipment List and Calibration Information	

### LIST OF DATA SHEETS

Data Sheet		<u>Page</u>
1	Test Vehicle Receiving Inspection	5
2	Seating System Test Results	6
3	Seat Back Angles	8
4	Report of Vehicle Condition at the Completion of Testing	9

### LIST OF PHOTOGRAPHS

<u>Figure</u>		<u>Page</u>
A-1	Left Front ¾ view, As Received	A-1
A-2	Left Side, As Received	A-1
A-3	Right Front ¾ view, As Received	A-2
A-4	Right Side, As Received	A-2
A-5	Manufacturer's Label	A-3
A-6	Vehicle Tire Placard	A-3
A-7	Vehicle Mounted in Test Fixture	A-4
A-8	Vehicle Mounted in Test Fixture	A-4
A-9	Vehicle Mounted in Test Fixture	A-5
A-10	Vehicle Mounted in Test Fixture	A-5
A-11	Aft Moment on Seat Back, P1, Pre-Test	A-6
A-12	Aft Moment on Seat Back, P1, Post-Test	A-6
A-13	Aft Moment on Seat Back, P2, Pre-Test	A-7
A-14	Aft Moment on Seat Back, P2, Post-Test	A-7
A-15	Forward Load on Seat Frame and Adjusters , P1, Pre-Test	A-8
A-16	Forward Load on Seat Frame and Adjusters , P1, Post-Test	A-8
A-17	Forward Load on Seat Frame and Adjusters , P2, Pre-Test	A-9
A-18	Forward Load on Seat Frame and Adjusters , P2, Post-Test	A-9
A-19	Aft Load on Seat Frame and Adjusters, P1, Pre-Test	A-10
A-20	Aft Load on Seat Frame and Adjusters, P1, Post-Test	A-10
A-21	Aft Load on Seat Frame and Adjusters, P2, Pre-Test	A-11
A-22	Aft Load on Seat Frame and Adjusters, P2, Post-Test	A-11
A-23	207/210 Forward Load on Seat Frame and Adjusters, P1, Pre-Test	A-12
A-24	207/210 Forward Load on Seat Frame and Adjusters, P1, Post-Test	A-12
A-25	207/210 Forward Load on Seat Frame and Adjusters, P2, Pre-Test	A-13
A-26	207/210 Forward Load on Seat Frame and Adjusters, P2, Post-Test	A-13
A-27	Floor Pan Anchors, P1 Overall, Pre-Test	A-14
A-28	Floor Pan Anchors, P1 Overall, Post-Test	A-14
A-29	Seat Anchors, P1 Overall, Pre-Test	A-15
A-30	Seat Anchors, P1 Overall, Post-Test	A-15
A-31	Floor Pan Anchor, P1, Pre-Test	A-16

## LIST OF PHOTOGRAPHS (Continued)

<u>Figure</u>		<u>Page</u>
A-32	Floor Pan Anchor, P1, Post-Test	A-16
A-33	Seat Anchor, P1, Pre-Test	A-17
A-34	Seat Anchor, P1, Post-Test	A-17
A-35	Floor Pan Anchor, P1, Pre-Test	A-18
A-36	Floor Pan Anchor, P1, Post-Test	A-18
A-37	Seat Anchor, P1, Pre-Test	A-19
A-38	Seat Anchor, P1, Post-Test	A-19
A-39	Floor Pan Anchor, P1, Pre-Test	A-20
A-40	Floor Pan Anchor, P1, Post-Test	A-20
A-41	Seat Anchor, P1, Pre-Test	A-21
A-42	Seat Anchor, P1, Post-Test	A-21
A-43	Floor Pan Anchor, P1, Pre-Test	A-22
A-44	Floor Pan Anchor, P1, Post-Test	A-22
A-45	Seat Anchor, P1, Pre-Test	A-23
A-46	Seat Anchor, P1, Post-Test	A-23
A-47	Shoulder Belt Anchor, P1, Pre-Test	A-24
A-48	Shoulder Belt Anchor, P1, Post-Test	A-24
A-49	Shoulder Belt Anchor, P1, Pre-Test	A-25
A-50	Shoulder Belt Anchor, P1, Post-Test	A-25
A-51	Belt Anchor, P1, Pre-Test	A-26
A-52	Belt Anchor, P1, Post-Test	A-26
A-53	Belt Anchor, P1, Pre-Test	A-27
A-54	Belt Anchor, P1, Post-Test	A-27
A-55	Floor Pan Anchors, P2 Overall, Pre-Test	A-28
A-56	Floor Pan Anchors, P2 Overall, Post-Test	A-28
A-57	Seat Anchors, P2 Overall, Pre-Test	A-29
A-58	Seat Anchors, P2 Overall, Post-Test	A-29
A-59	Floor Pan Anchor, P2, Pre-Test	A-30
A-60	Floor Pan Anchor, P2, Post-Test	A-30
A-61	Seat Anchor, P2, Pre-Test	A-31
A-62	Seat Anchor, P2, Post-Test	A-31

### LIST OF PHOTOGRAPHS (Continued)

<u>Figure</u>		<u>Page</u>
A-63	Floor Pan Anchor, P2, Pre-Test	A-32
A-64	Floor Pan Anchor, P2, Post-Test	A-32
A-65	Seat Anchor, P2 , Pre-Test	A-33
A-66	Seat Anchor, P2, Post-Test	A-33
A-67	Floor Pan Anchor, P2, Pre-Test	A-34
A-68	Floor Pan Anchor, P2, Post-Test	A-34
A-69	Seat Anchor, P2, Pre-Test	A-35
A-70	Seat Anchor, P2,Post-Test	A-35
A-71	Floor Pan Anchor, P2, Pre-Test	A-36
A-72	Floor Pan Anchor, P2, Post-Test	A-36
A-73	Seat Anchor, P2, Pre-Test	A-37
A-74	Seat Anchor, P2, Post-Test	A-37
A-75	Shoulder Belt Anchor, P2, Pre-Test	A-38
A-76	Shoulder Belt Anchor, P2, Post-Test	A-38
A-77	Shoulder Belt Anchor, P2, Pre-Test	A-39
A-78	Shoulder Belt Anchor, P2, Post-Test	A-39
A-79	Belt Anchor, P2, Pre-Test	A-40
A-80	Belt Anchor, P2, Post-Test	A-40
A-81	Belt Anchor, P2, Pre-Test	A-41
A-82	Belt Anchor, P2, Post-Test	A-41

### LIST OF DATA PLOTS

Data Plot		<u>Page</u>
B-1	FMVSS 207 Aft Moment (Front), Driver Seat	B-1
B-1	FMVSS 207 Aft Moment (Front), Passenger Seat	B-1
B-2	FMVSS 207 Aft Seat Frame and Adjusters (Front), Driver Seat	B-2
B-2	FMVSS 207 Aft Seat Frame and Adjusters (Front), Passenger Seat	B-2
B-3	FMVSS 207 Forward Seat Frame and Adjusters (Front), Driver Seat	B-3
B-3	FMVSS 207 Forward Seat Frame and Adjusters (Front), Passenger Seat	B-3
B-4	FMVSS 207/210 Front Seat, Driver Lap and Shoulder	B-4
B-4	FMVSS 207/210 Front Seat, Passenger Lap and Shoulder	B-4
B-5	FMVSS 207/210 Front Seat, Driver Seat	B-5
B-5	FMVSS 207/210 Front Seat, Passenger Seat	B-5
B-6	FMVSS 207/210 Front Seat, Center Lap	B-6

# SECTION 1 PURPOSE OF INDICANT TEST

#### 1. PURPOSE OF INDICANT TEST

Tests were conducted on a 2006 Ford Ranger 2-Door Extra Cab Truck, manufactured by Ford Motor Corporation to determine FMVSS 207, "Seating Systems" indicant data. The purpose of this standard is to reduce the number of deaths and injuries that may be caused by the failure of seats, their attachment hardware, and their installation when said failure results from the forces on the seat in a vehicle impact.

This project also collected indicant FMVSS 210 data and utilized the advancements made in the field of anthropomorphic dummies, a new test device that can be used to transfer loads between hydraulic cylinders and the seat belts installed in an automotive vehicle for the purpose of testing the seat belt anchorages. The new test device is intended to add a greater degree of realism to the current FMVSS 210 test methods and increase the repeatability of the test setup procedures.

All tests were conducted based on the current National Highway Traffic Safety Administration (NHTSA), Office of Vehicle Safety Indicant (OVSC) Laboratory Procedures, TP-207-09, dated June 18, 1992, and corresponding KARCO Engineering, LLC test procedure KTP-207, dated August 2, 2002. Detailed procedures for receiving, inspecting, testing and reporting of test results are described in the test procedures and are not repeated in this report.

This report is organized in sections containing pertinent test information and data tables as follows:

Section 2 - Indicant Test Procedure and Data Summary

Section 3 - Indicant Test Data

Section 4 - No Indicant Data (if applicable)

Appendix A - Photographs

Appendix B - Data Plots

Appendix C - Test Equipment List and Calibration Information

# SECTION 2 INDICANT TEST PROCEDURE and DATA SUMMARY

#### 2. INDICANT TEST PROCEDURE AND DATA SUMMARY

A 2006 Ford Ranger 2-Door Extra Cab Truck was subjected to FMVSS 207 Indicant testing on October 11 thru October 17, 2006. All tests were conducted at KARCO Engineering, LLC in Adelanto, California. Summary data is shown on Data Sheet No. 2. The following tests were performed:

- Receiving inspection
- Aft moment tests on front seat backs
- Aft load tests on front seat frames and adjusters
- Forward load tests on front seat frames and adjusters
- Forward load tests on front seat frames and adjusters, including FMVSS 210 Loads

The tests were conducted per the FMVSS 207 test procedure. The significant aspects of the test procedure are described in the following paragraphs.

- 2.1 <u>Test Vehicle Inspection.</u> The test vehicle was inspected to verify that all seat, restraint systems and seat belt assembly anchorage systems are complete and the seat adjusting mechanisms are working properly.
- 2.2 <u>Test Vehicle Preparation and Pre-test Measurements.</u> The test vehicle was securely mounted to the test fixture and connected to the appropriate number of hydraulic actuators. Lateral spacing of the individual seat anchorages were measured and all other angular and dimensional measurements were verified to be in Indicant with the requirements of the subject safety standards. The components were weighed and their centers of gravity determined.
- 2.3 Static Load Tests-General Performance Requirements.

When tested in accordance with S5, each occupant seat, other than a side-facing seat or a passenger seat on a bus, shall withstand the following forces:

(a) In any position to which it can be adjusted — 20 times the weight of the seat applied in a forward longitudinal direction;

#### 2. (Continued)

- (b) In any position to which it can be adjusted 20 times the weight of the seat applied in a rearward longitudinal direction;
- (c) For a seat belt assembly attached to the seat the force specified in subparagraph (a), if it is a forward facing seat, or subparagraph (b), if it is a rearward facing seat, in each case applied simultaneously with the forces imposed on the seat by the seat belt assembly when it is loaded in accordance with section S4.2 of Federal Motor Vehicle Safety Standard No. 210; and
- (d) In its rearmost position a force that produces a 3,300 inch-pound moment about the seating reference point (SRP) for each designated seating position (DSP) that the seat provides, applied to the upper cross-member of the seat back or the upper seat back, in a rearward longitudinal direction for forward-facing seats and in a forward longitudinal direction for rearward-facing seats.
- (e) To meet FMVSS 210 requirements, the anchorages, attachment hardware, and attachment bolts for all Type 2 and automatic seat belt assemblies that are installed to comply with Standard No. 208 (49 CFR 571.208) shall withstand 3,000 pound forces when tested in accordance with S5.2.

# SECTION 3 INDICANT TEST DATA

### 3. INDICANT TEST DATA

The results of FMVSS 207 Indicant tests that were conducted on the 2006 Ford Ranger 2-Door Extra Cab Truck on October 11 thru October 17, 2006, to determine Indicant with FMVSS 207, "Seating Systems" are presented in this section. No performance failures were identified with the vehicle tested.

# DATA SHEET NO. 1 TEST VEHICLE RECEIVING INSPECTION

VEHICLE				
YEAR	2006	MAKE	Ford	
MODEL	Ranger	BODY STYLE	2-Door Extra Cab Truck	
NHTSA NO.	C60207	VIN	1FTYR14U56PA17744	
BUILD DATE	09/05	TEST DATE 10/11/06 – 10/17/06		
TEST LABORATORY		KARCO Engineering, LLC.		

1.	First Indicant test by laboratory for this vehicle is S207 test.					
	Yes X No (Go to item 2)					
	* 1.	1 Label	 test vehicle with NHTSA Numb	er		
	* 1.	2 Verify	all options on the "window stic	ker" are pres	ent on the vehicle	
	* 1.	3 Verify	tires and wheel rims are new a	and the same	as listed	
	* 1.	4 Verify	there are no dents or other into	erior or exteri	or flaws	
	*1.		the glove box contains an own mer information, and extra key		warranty document,	
	* 1.	6 Verify	the vehicle is equipped with th	e proper fuel	filler cap	
	* 1.		vehicle has been delivered from rly prepared and is in running o		verify the vehicle has been	
2.	Verify seat a	djusters are	working			
	X Ye	s	No			
3.	Verify there	s a seat belt	at each seating position			
	X Ye	s	No			
4. DESI	Without disturbing the integrity of each seat belt and anchorage, verify that each seat belt is 4. attached to the anchorage. For seat belts that are attached to the seat, also verify the seats are attached to the seat anchors and the seat anchors are attached to the vehicle.  X Yes No					
KESI	JLIS OR RE	CEIVING II	NSPECTION:			
	PASS X					
	FAIL					
	CONDITIC	NAL				
DEM	ARKS:					
NEIVI.	_					
	* Vehic	le had previo	ously been tested to FMVSS 12	24.		
REC	ORDED BY:	RUPESH	B. PATEL	DATE:	10/17/06	
APPI	APPROVED BY: MATTHEW A. IVORY DATE: 10/17/06					

## DATA SHEET NO. 2 SEATING SYSTEM TEST RESULTS

VEHICLE				
YEAR	2006	MAKE	Ford	
MODEL	Ranger	BODY STYLE	2-Door Extra Cab Truck	
NHTSA NO.	C60207	VIN	1FTYR14U56PA17744	
BUILD DATE	09/05	TEST DATE 10/11/06 – 10/17/06		
TEST LABORATORY		KARCO Engineering, LLC.		

LEGEND: Wa - Weight of Seat Assembly

Wb - Weight of Seat Back
Wc - Weight of Seat Cushion

Z - Distance from Seat SRP to Uppermost Crossmember =  $\underline{16.0}$  "

FOR FRONT BUCKET SEATS - - LEFT SIDE

COMPONENT	LOAD DIRECTION	COMPONENT WEIGHT (lbs)	REQUIRED LOAD (lbs)	ACTUAL LOAD (lbs)	PEAK MOMENT (in-lbs)	ATTACHMENT (PASS/FAIL)
Seat Back	Forward	N/A	N/A	N/A	N/A	N/A
	Forward	Wa = <b>60</b>	20 x Wa = <b>1200</b>	1188.7	N/A	PASS
Seat Assy.	Rearward	Wa = <b>60</b>	20 x Wa = <b>1200</b>	1197.5	N/A	PASS
Seat Back Moment	Rearward	N/A	3275 in-lb/Z	203.5	3256.0	PASS

### FOR FRONT BUCKET SEATS - - RIGHT SIDE

COMPONENT	LOAD DIRECTION	COMPONENT WEIGHT (lbs)	REQUIRED LOAD (lbs)	ACTUAL LOAD (lbs)	PEAK MOMENT (in-lbs)	ATTACHMENT (PASS/FAIL)
Seat Back	Forward	N/A	N/A	N/A	N/A	N/A
	Forward	Wa = <b>46</b>	20 x Wa = <b>920</b>	916	N/A	PASS
Seat Assy.	Rearward	Wa = <b>46</b>	20 x Wa = <b>920</b>	917.1	N/A	PASS
Seat Back Moment	Rearward	N/A	3275 in-lb/Z	204.1	3265.6	PASS

### **DATA SHEET NO. 2 (Continued)**

## FOR FRONT BUCKET SEATS - - COMBINED

COMPONENT	LOAD DIRECTION	COMPONENT WEIGHT (lbs)	REQUIRED LOAD (lbs)	ACTUAL LOAD (lbs)	ATTACHMENT (PASS/FAIL)
Driver Lap Belt	Forward	N/A	3,000 lbs, +0, -50	2937.2	PASS
Driver Shoulder Belt	Forward	N/A	3,000 lbs, +0, -50	2946.8	PASS
Center Lap Belt	Forward	N/A	5,000 lbs, +0, -50	4982.9	PASS
Passenger Lap Belt	Forward	N/A	3,000 lbs, +0, -50	3001.9	PASS
Passenger Shoulder Belt	Forward	N/A	3,000 lbs, +0, -50	2993.6	PASS
Driver Seat Assembly	Forward	Wa = <b>60</b>	20 x Wa = 1200	1219.2	PASS
Passenger Seat Assembly	Forward	Wa = <b>46</b>	20 x Wa = 920	914.0	PASS

COMMENTS: - None

RECORDED BY: <b>RUPESH B. PATEL</b>		DA	ATE:	10/17/06
APPROVED BY:	<b>MATTHEW A. IVORY</b>	DA	ATE:	10/17/06

### DATA SHEET NO. 3 SEAT BACK ANGLES

VEHICLE				
YEAR	2006	MAKE	Ford	
MODEL	Ranger	BODY STYLE	2-Door Extra Cab Truck	
NHTSA NO.	C60207	VIN	1FTYR14U56PA17744	
BUILD DATE	09/05	TEST DATE	10/11/06 - 10/17/06	
TEST LABORATORY		KARCO Engineering, LLC.		

### LAP BELT ANCHORAGES:

SEAT	SEATING POSITION	SPECIFIED ANGLE RANGE ABOVE HORIZONTAL	MEASURED ANGLE I/B O/B		DOES BELT SECURELY FIT ON PELVIS?
	Left	30 to 75 degrees	47	45	YES
FRONT	Center	30 to 75 degrees	46	45	YES
	Right	30 to 75 degrees	48	48	YES
	Left	30 to 75 degrees	N/A	N/A	N/A
REAR	Center	30 to 75 degrees	N/A	N/A	N/A
	Right	30 to 75 degrees	N/A	N/A	N/A

### SHOULDER BELT ANCHORAGES:

SEAT	SEATING POSITION	SPECIFIED ANGLE RANGE ABOVE OR BELOW HORIZONTAL	MEASURED ANGLE
	Left	0 – 80 degrees above	30°
FRONT	Leit	0 – 40 degrees below	N/A
FRONT	Diabt	0 – 80 degrees above	N/A
	Right	0 – 40 degrees below	30°
	Left	0 – 80 degrees above	N/A
		0 – 40 degrees below	N/A
REAR	Center	0 – 80 degrees above	N/A
KEAK	Center	0 – 40 degrees below	N/A
	Diaht	0 – 80 degrees above	N/A
	Right	0 – 40 degrees below	N/A

RECORDED BY:	RUPESH B. PATEL	DATE:	10/17/06
APPROVED BY:	MATTHEW A. IVORY	DATE:	10/17/06

## DATA SHEET NO. 4 REPORT OF VEHICLE CONDITION AT THE COMPLETION OF TESTING

The following vehicle has been subjected to Indicant testing for FMVSS No. 207

VEHICLE					
NHTSA NO.	C60207	TEST DATE	10/11/06 – 10/17/06		
CONTRACT NO.	DTNH22-01-C-31025	VIN	1FTYR14U56PA17744		
SEAT CONFIGUR	ATION				
VEHICLE OR SEA	T MANUFACTURER	Ford Motor Corporation			
TEST LABORATO	RY	KARCO Engineer	ing, LLC.		

The vehicle was inspected upon arrival at the laboratory for the test and found to contain all of the equipment listed below. All variances have been reported within 2 working days of vehicle arrival, by letter, to the NHTSA Industrial Property Manager (NAD-30), with a copy to the OVSC COTR. The vehicle is again inspected, after the above test has been conducted, and all changes are noted below. The final condition of the vehicle is also noted in detail.

TEST VEHICLE INFORMATION					
Manufacturer	Ford Motor Corporation VIN		1FTYR14U56PA17744		
Manufacturing Date	09/05	Delivery Date	09/25/06		
Dealer	John Nolan Ford	NHTSA No.	C60207		
Odometer Reading (mi.)	262	Fuel Type	GAS		
Engine Displacement	3.6 Liter	Cylinders	V6		
Transmission	3-Speed Automatic	Final Drive	Rear		
Engine Placement	Longitudinal	Color	Yellow		
Tire Press./Max. Cap. Front	44 PSI	Cold Tire Press. Front	30 PSI		
Tire Press./Max. Cap. Rear	44 PSI	Cold Tire Press. Rear	30 PSI		
Recommend Tire Size	P235/70R16	Type of Spare	P235/70R16		
Tire Size on Vehicle	P235/70R16	Manufacturer	Continental		
GVWR	2600 Kg.	Cargo Capacity	625		
GAWR Front	1139 Kg.	GAWR Rear	1179 Kg.		
Air Conditioning	YES	Power Steering	YES		
Power Brakes	YES	AM/FM/Cassette	YES		
Disc Brakes (Front)	YES Disc Brakes (Rear)		NO		
Power Windows	NO	Tilt Steering	YES		
Anti-lock Brakes (ABS)	YES	Power Seats	NO		
Driver Airbag	YES	Passenger Airbag	YES		

Test Vehicle Condition at the end of testing: **FRONT OF VEHICLE WAS REMOVED, SEATS WERE TESTED.** 

RECORDED BY:	RUPESH B. PATEL	D/	ATE:	10/17/06
APPROVED BY:	MATTHEW A. IVORY	D/	ATE:	10/17/06

# APPENDIX A PHOTOGRAPHS



FIGURE 1. Left Front ¾ View, As Received



FIGURE 2. Left Side, As Received



FIGURE 3. Right Rear ¾ View, As Received



FIGURE 4. Right Side, As Received

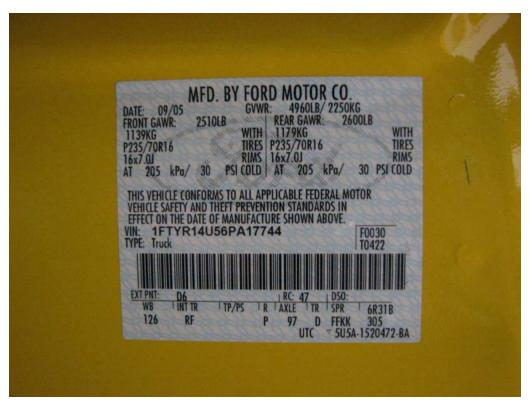


FIGURE 5. Manufacturer's Label



FIGURE 6. Vehicle Tire Placard



FIGURE 7. Vehicle Mounted in Test Fixture



FIGURE 8. Vehicle Mounted in Test Fixture



FIGURE 9. Vehicle Mounted in Test Fixture



FIGURE 10. Vehicle Mounted in Test Fixture



FIGURE 11. Aft Moment on Seat Back, P1, Pre-Test



FIGURE 12. Aft Moment on Seat Back, P1, Post-Test



FIGURE 13. Aft Moment on Seat Back, P2, Pre-Test



FIGURE 14. Aft Moment on Seat Back, P2, Post-Test

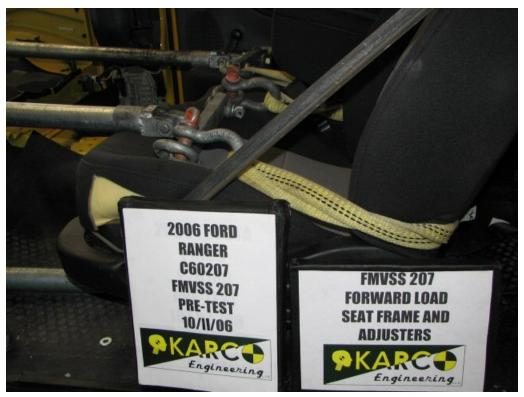


FIGURE 15. Forward Load on Seat Frame and Adjusters, P1, Pre-Test



FIGURE 16. Forward Load on Seat Frame and Adjusters, P1, Post-Test



FIGURE 17. Forward Load on Seat Frame and Adjusters, P2, Pre-Test



FIGURE 18. Forward Load on Seat Frame and Adjusters, P2, Post-Test



FIGURE 19. Aft Load on Seat Frame and Adjusters, P1, Pre-Test



FIGURE 20. Aft Load on Seat Frame and Adjusters, P1, Post-Test



FIGURE 21. Aft Load on Seat Frame and Adjusters, P2, Pre-Test



FIGURE 22. Aft Load on Seat Frame and Adjusters, P2, Post-Test



FIGURE 23. 207/210 Forward Load on Seat Frame and Adjusters, P1, Pre-Test



FIGURE 24. 207/210 Forward Load on Seat Frame and Adjusters, P1, Post-Test



FIGURE 25. 207/210 Forward Load on Seat Frame and Adjusters, P2, Pre-Test



FIGURE 26. 207/210 Forward Load on Seat Frame and Adjusters, P2, Post-Test



FIGURE 27. Floor Pan Anchors, P1 Overall, Pre-Test



FIGURE 28. Floor Pan Anchors, P1 Overall, Post-Test



FIGURE 29. Seat Anchors, P1 Overall, Pre-Test



FIGURE 30. Seat Anchors, P1 Overall, Post-Test



FIGURE 31. Floor Pan Anchor, P1, Pre-Test



FIGURE 32. Floor Pan Anchor, P1, Post-Test



FIGURE 33. Seat Anchor, P1, Pre-Test



FIGURE 34. Seat Anchor, P1, Post-Test



FIGURE 35. Floor Pan Anchor, P1, Pre-Test



FIGURE 36. Floor Pan Anchor, P1, Post-Test



FIGURE 37. Seat Anchor, P1, Pre-Test



FIGURE 38. Seat Anchor, P1, Post-Test



FIGURE 39. Floor Pan Anchor, P1, Pre-Test



FIGURE 40. Floor Pan Anchor, P1, Post-Test



FIGURE 41. Seat Anchor, P1, Pre-Test



FIGURE 42. Seat Anchor, P1, Post-Test



FIGURE 43. Floor Pan Anchor, P1, Pre-Test



FIGURE 44. Floor Pan Anchor, P1, Post-Test



FIGURE 45. Seat Anchor, P1, Pre-Test



FIGURE 46. Seat Anchor, P1, Post-Test



FIGURE 47. Shoulder Belt Anchor, P1, Pre-Test



FIGURE 48. Shoulder Belt Anchor, P1, Post-Test



FIGURE 49. Shoulder Belt Anchor, P1, Pre-Test



FIGURE 50. Shoulder Belt Anchor, P1, Post-Test



FIGURE 51. Belt Anchor, P1, Pre-Test



FIGURE 52. Belt Anchor, P1, Post-Test



FIGURE 53. Belt Anchor, P1, Pre-Test



FIGURE 54. Belt Anchor, P1, Post-Test



FIGURE 55. Floor Pan Anchors, P2 Overall, Pre-Test



FIGURE 56. Floor Pan Anchors, P2 Overall, Post-Test



FIGURE 57. Seat Anchors, P2 Overall, Pre-Test



FIGURE 58. Seat Anchors, P2 Overall, Post-Test



FIGURE 59. Floor Pan Anchor, P2, Pre-Test



FIGURE 60. Floor Pan Anchor, P2, Post-Test



FIGURE 61. Seat Anchor, P2, Pre-Test



FIGURE 62. Seat Anchor, P2, Post-Test



FIGURE 63. Floor Pan Anchor, P2, Pre-Test



FIGURE 64. Floor Pan Anchor, P2, Post-Test



FIGURE 65. Seat Anchor, P2, Pre-Test



FIGURE 66. Seat Anchor, P2, Post-Tes



FIGURE 67. Floor Pan Anchor, P2, Pre-Test



FIGURE 68. Floor Pan Anchor, P2, Post-Test



FIGURE 69. Seat Anchor, P2, Pre-Test



FIGURE 70. Seat Anchor, P2, Post-Test



FIGURE 71. Floor Pan Anchor, P2, Pre-Test



FIGURE 72. Floor Pan Anchor, P2, Post-Test



FIGURE 73. Seat Anchor, P2, Pre-Test



FIGURE 74. Seat Anchors, P2, Post-Test



FIGURE 75. Shoulder Belt Anchor, P2, Pre-Test



FIGURE 76. Shoulder Belt Anchor, P2, Post-Test



FIGURE 77. Shoulder Belt Anchor, P2, Pre-Test



FIGURE 78. Shoulder Belt Anchor, P2, Post-Test



FIGURE 79. Belt Anchor, P2, Pre-Test



FIGURE 80. Belt Anchor, P2, Post-Test



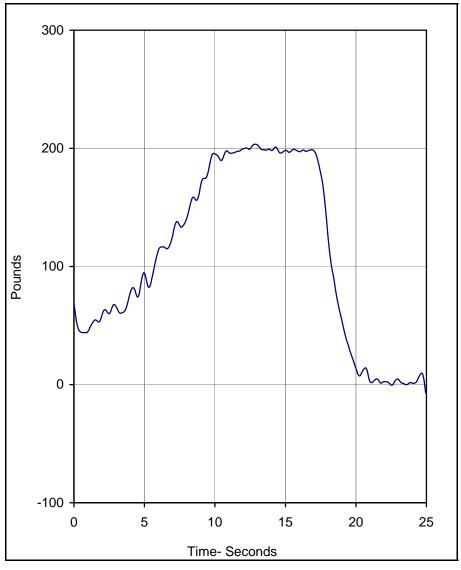
FIGURE 81. Belt Anchor, P2, Pre-Test

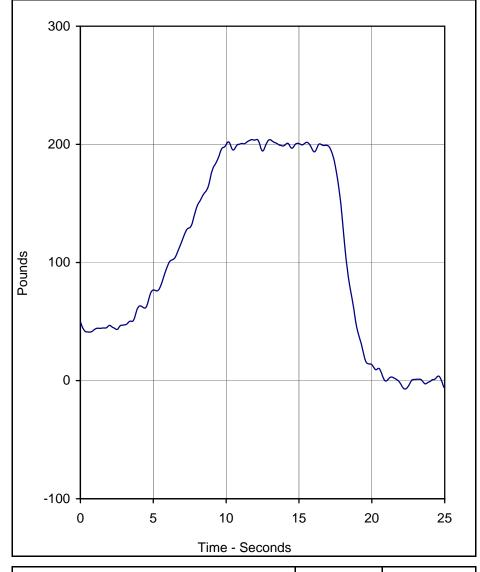


FIGURE 82. Belt Anchor, P2, Post-Test

APPENDIX B

**DATA PLOTS** 





Curve Description	CURNO	Туре
Driver Seat	001	FIL

Units	Max	Time	Min	Time	Filter (Hz)
Pounds	203.5	12.9	-7.2	25.0	1

Curve Description	CURNO	Type
Pass. Seat	002	FIL

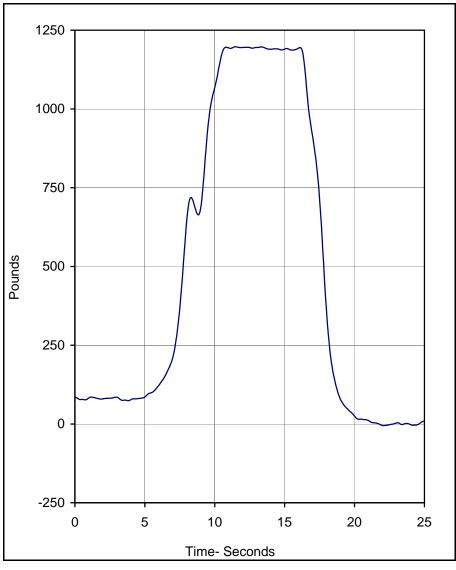
Units	Max	Time	Min	Time	Filter (Hz)
Pound	s 204.1	12.1	-7.1	22.3	1

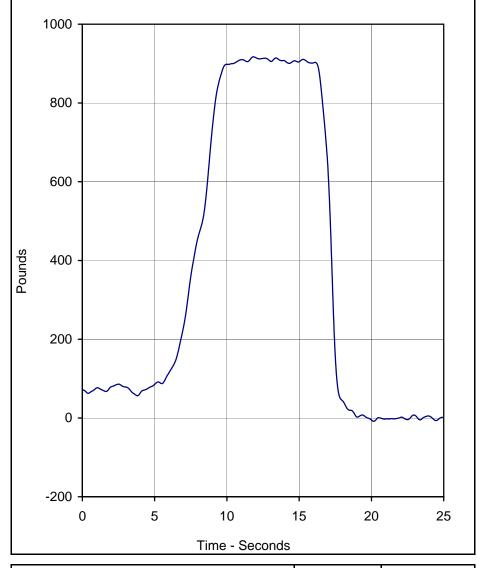
Test Program: FMVSS 207 Aft Moment (Front)

Test Vehicle: 2006 Ford Ranger 2-Door Extra Cab Truck

Test Date: 10/11/06
Project No.: C60207







Curve Description	CURNO	Туре
Driver Seat	001	FIL

Units	Max	Time	Min	Time	Filter (Hz)
Pounds	1197.5	11.5	-5.0	22.1	1

Curve Description		CURNO	Type
	Pass. Seat	002	FIL

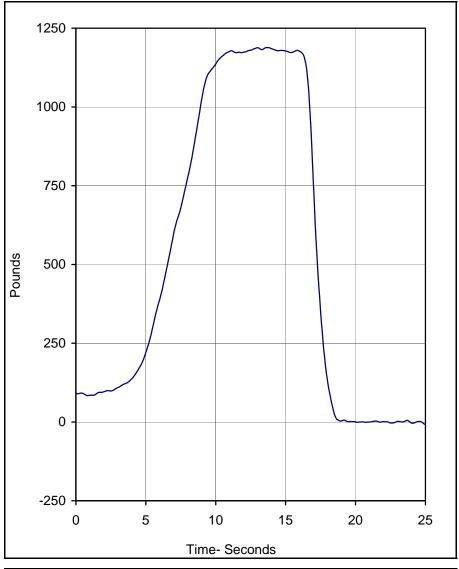
Units	Max	Time	Min	Time	Filter (Hz)
Pounds	917.1	11.9	-8.4	20.2	1

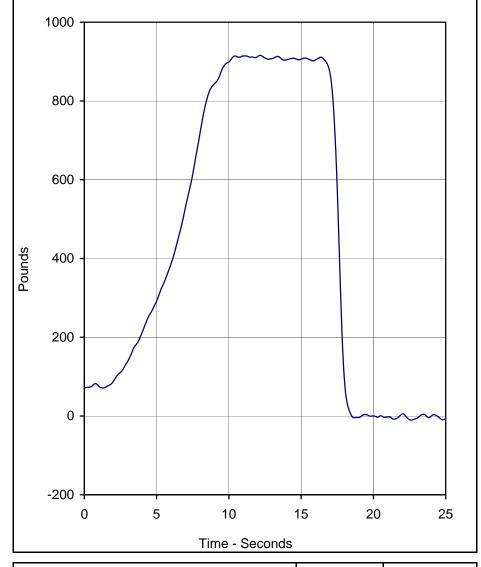
Test Program: FMVSS 207 Aft Seat Frame and Adj. (Front)

Test Vehicle: 2006 Ford Ranger 2-Door Extra Cab Truck

Test Date: 10/11/06
Project No.: C60207







Curve Description	CURNO	Туре
Driver Seat	001	FIL

Units	Max	Time	Min	Time	Filter (Hz)
Pounds	1188.7	13.7	-7.5	25.0	1

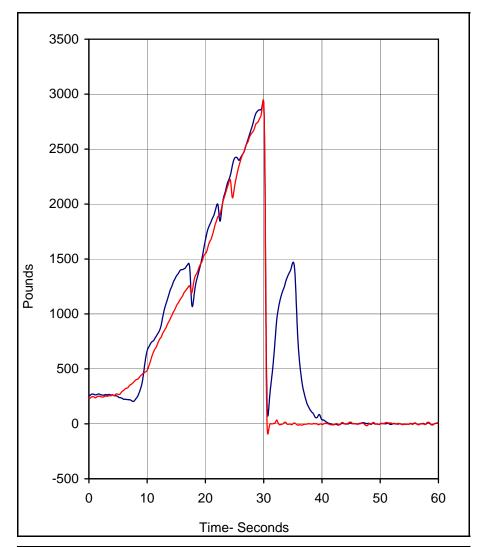
Curve Description	CURNO	Туре
Pass. Seat	002	FIL

U	Inits	Max	Time	Min	Time	Filter (Hz)
Ро	unds	916.0	12.2	-10.7	22.6	1

Test Program: FMVSS 207 Fwd Seat Frame and Adj. (Front)
Test Vehicle: 2006 Ford Ranger 2-Door Extra Cab Truck

Test Date: 10/11/06
Project No.: C60207





	3500						
	3000 -						
	2500 -						
	2000 -						
spu	1500 -		V				
Pounds	1000 -						
	500 <del>-</del>			\			
	0 -					-	
	-500 -		•		10		
	C	1	0 3 ime - Sec	0 onds	40	50	60

Curve Description	CURNO	Туре
Driver Lap Force	001	FIL
Driver Shoulder Force	002	FIL

Units	Max	Time	Min	Time	Filter (Hz)
Pounds	2937.2	29.9	-11.0	42.9	1
Pounds	2946.8	29.9	-92.3	30.7	1

Curve Description	CURNO	Type
Passenger Lap Force	004	FIL
Passenger Shoulder Force	005	FIL

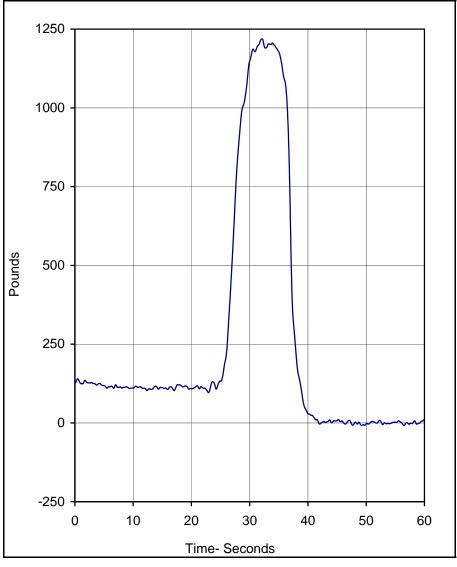
Units	Max	Time	Min	Time	Filter (Hz)
Pounds	3001.9	34.3	-5.8	49.1	1
Pounds	2993.6	31.8	-9.9	47.7	1

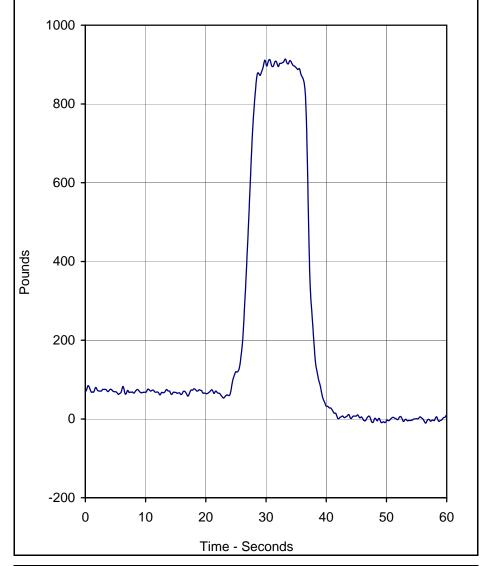
Test Program: FMVSS 207/210 Front Seats

Test Vehicle: 2006 Ford Ranger 2-Door Extra Cab Truck

Test Date: 10/17/06
Project No.: C60207







Curve Description	CURNO	Туре
Driver Seat Force	003	FIL

Units	Max	Time	Min	Time	Filter (Hz)
Pounds	1219.2	32.2	-8.7	56.5	1

Curve Description	CURNO	Type
Passenger Seat Force	006	FIL

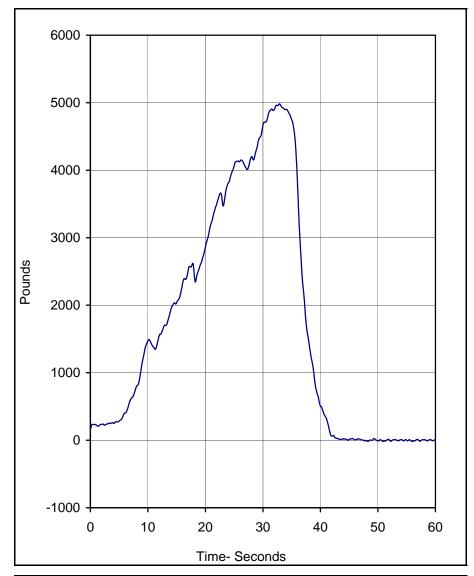
Units	Max	Time	Min	Time	Filter (Hz)
Pounds	914.0	33.2	-10.6	56.5	1

Test Program: FMVSS 207/210 Front Seats

Test Vehicle: 2006 Ford Ranger 2-Door Extra Cab Truck

Test Date: 10/17/06
Project No.: C60207





Curve Description	CURNO	Туре
Center Lap Force	007	FIL

Units	Max	Time	Min	Time	Filter (Hz)
Pounds	4982.9	32.9	-16.3	51.0	1

Test Program:
Test Vehicle:

FMVSS 207/210 Front Seats
2006 Ford Ranger 2-Door Extra Cab Truck

Test Date: Project No.: 10/17/06 C60207



## APPENDIX C TEST EQUIPMENT LIST AND CALIBRATION INFORMATION

#### 7

# 207-KAR-06-005-NC

### FMVSS 207 Test Equipment List 10/11/06

### 2006 Ford Ranger 2-Door Extra Cab Truck

Description	Manufacturer	Model No.	Serial No.	Limit	Accuracy	Cal. Date	Due Cal.
Hydraulic Pump	Lincoln	T-3825-C	2460952	8 gpm @ 2700 psi			
Computer	Panasonic	CF-71	8IMAA01852	N/A	N/A	N/A	N/A
TDAS	DTS	TDAS	DM0103	N/A	SAE J211	11/14/05	11/14/06
Load Cell	Interface	1220-FS	50k1	50K	± 1.0%	5/20/06	11/18/06
Load Cell	Interface	1220-FS	50k2	50K	± 1.0%	5/20/06	11/18/06
Load Cell	BLH	U3G1	49296	3K	± 1.0%	5/22/06	11/20/06
Load Cell	BLH	U-1C	N873	6K	± 1.0%	5/20/06	11/18/06
Load Cell	BLH	U-1C	11139	12K	± 1.0%	5/20/06	11/18/06
Load Cell	Alinco	342-E	22438-B	10K	± 1.0%	5/22/06	11/20/06
Load Cell	Alinco	342-E	22440-A	10K	± 1.0%	5/22/06	11/20/06
Load Cell	BLH	U3G1	81711A	10K	± 1.0%	5/22/06	11/20/06

