REPORT NUMBER 214-GTL-06-002

SAFETY COMPLIANCE TESTING FOR FMVSS NO. 214S SIDE IMPACT PROTECTION (STATIC)

FORD MOTOR CO. 2006 FORD FUSION, PASSENGER CAR NHTSA NO. C60202

GENERAL TESTING LABORATORIES, INC. 1623 LEEDSTOWN ROAD COLONIAL BEACH, VIRGINIA 22443



JULY 21, 2006

FINAL REPORT

PREPARED FOR

U. S. DEPARTMENT OF TRANSPORTATION NATIONAL HIGHWAY TRAFFIC SAFETY ADMINISTRATION ENFORCEMENT OFFICE OF VEHICLE SAFETY COMPLIANCE 400 SEVENTH STREET, SW ROOM 6111 (NVS-220) WASHINGTON, D.C. 20590 This publication is distributed by the U.S. Department of Transportation, National Highway Traffic Safety Administration, in the interest of information exchange. The opinions, findings and conclusions expressed in this publication are those of the author(s) and not necessarily those of the Department of Transportation or the National Highway Traffic Safety Administration. The United States Government assumes no liability for its contents or use thereof. If trade or manufacturers' names or products are mentioned, it is only because they are considered essential to the object of the publication and should not be construed as an endorsement. The United States Government does not endorse products or manufacturers.

Technical Report Documentation Page

			lechn	ical Report Documentation Page
1. Report No.	2. Government	Accessic	on No.	3. Recipient's Catalog No.
214-GTL-06-002	N/A	4		N/A
4. Title and Subtitle				5. Report Date
Final Report of FMV	'SS 214 Complia	nce Testi	ng of	July 21, 2006
2006 FORD FUSIO	N, PASSENGER	CAR		6. Performing Organ. Code
NHTSA No. C60202	<u>)</u>			GTL
7. Author(s)				8. Performing Organ. Rep#
Grant Farrand, Proje				GTL-DOT-06-214-002
Debbie Messick, Pro				
9. Performing Organ		d Addres	S	10. Work Unit No. (TRAIS)
General Testing L				N/A
1623 Leedstown				11. Contract or Grant No.
Colonial Beach, V				DTNH22-01-C-11025
12. Sponsoring Age		ddress		13. Type of Report and Period
U.S. Department of				Covered
National Highway T	raffic Safety Adm	in.		Final Test Report
Enforcement				June 28, 2006
Office of Vehicle Sa		(NVS-22)	0)	14. Sponsoring Agency Code
400 7 th Street, S.W.				NVS-220
Washington, DC 20				
15. Supplementary	Notes			
16. Abstract				
	ere conducted on	the subi	ect 2006 Ford	Fusion Passenger Car in
		•		afety Compliance Test
Procedure No. TP-2				
Test failures identifie				·
NONE				
17. Key Words			18. Distributio	n Statement
Compliance Testing			Copies of this	report are available from
Safety Engineering			NHTSA	
FMVSS 214				ormation Services (TIS)
			Room 2336 (I	,
			400 Seventh	
			Washington, I	
				o. (202) 366-4947
19. Security Classif.		21. No.	of Pages	22. Price
UNCLASSIFIED			48	
20. Security Classif.				
Form DOT F 1700.7	(8-72)			

Form DOT F 1700.7 (8-72)

TABLE OF CONTENTS

SECTION		PAGE
1 3 4 5	Introduction Test Procedure and Summary of Results Compliance Test Data Test Equipment List Photographs 5.1 Front View of Vehicle Pre-test 5.2 Left Side View of Vehicle Pre-test 5.3 Right Side View of Vehicle Pre-test 5.3 Right Side View of Vehicle Pre-test 5.4 Rear View of Vehicle Pre-test 5.5 3/4 Frontal View from Left Side of Vehicle Pre-test 5.6 3/4 Rear View from Right Side of Vehicle Pre-test 5.6 3/4 Rear View from Right Side of Vehicle Pre-test 5.7 Vehicle's Certification Label 5.8 Vehicle Tire Information Label 5.9 Vehicle VIN Plate 5.10 Instrumentation Setup 5.11 Rear Vehicle Tie Down - Test 1 5.12 Front Vehicle Tie Down - Test 1 5.13 Load Device against Door at Max Load Test 1 5.14 Load Device against Door at Max Load Test 1 5.15 Dial Indicator at Max Load Test 1 5.16 Post Test Door Inside Test 1 5.17 Post Test Door Inside Test 1 5.18 Rear Vehicle Tie Down - Test 2 5.20 Load Device Against Door at Max Load - Test 2 5.21 Load Device Against Door at Max Load - Test 2 5.22 Dial Indicator at Max Load - Test 2 5.23 Post Test Door Outside Test 2 5.24 Post Test Door Outside Test 2 5.25 Front View of Vehicle Post Test 5.26 Left Side View of Vehicle Post Test 5.27 Right Side View of Vehicle Post Test 5.28 Rear View of Vehicle Post Test 5.29 ¾ Frontal View From Left Side of Vehicle Post Test 5.29 ¾ Rear View from Right Side of Vehicle Post Test 5.30 ¾ Rear View from Right Side of Vehicle Post Test	1 2 4 10 11
6	Test Data Plots	42

1.0 PURPOSE OF COMPLIANCE TEST

A 2006 Ford Fusion 4-door passenger car was subjected to Federal Motor Vehicle Safety Standard (FMVSS) No. 214 testing to determine if the vehicle was in compliance with the requirements of the standard. FMVSS No. 214 establishes requirements for the side doors of a Motor Vehicle to minimize the safety hazard caused by intrusion into the passenger compartment as a result of a side impact accident.

1.1 TEST VEHICLE

The test vehicle was a 2006 Ford Fusion 4-door passenger car. Nomenclature applicable to the test vehicle are:

- A. Vehicle Identification Number: 3FAFP06Z56R135176
- B. <u>NHTSA No.</u>: C60202
- C. Manufacturer: FORD MOTOR COMPANY
- D. Manufacture Date: 12/05

The vehicle's front and rear seating systems were removed for this test. All vehicle windows were closed and all doors were locked for this test.

1.2 TEST DATE

The test vehicle was subjected to FMVSS No. 214 testing on June 28, 2006.

SECTION 2 TEST PROCEDURE AND SUMMARY OF RESULTS

2.0 TEST PROCEDURE

All tests were conducted in accordance with NHTSA, Office of Vehicle Safety Compliance (OVSC) Laboratory Procedure, TP-214S-05 dated 14 September 1993 and General Testing Laboratories, Inc. (GTL) Test Procedure, TP-214S-05, "Static – Side Impact Protection".

Each vehicle shall be able to meet the requirements of either, at the manufacturer's option, 2.1 or 2.2 when any of its side doors that can be used for occupant egress are tested.

2.1 OPTION ONE

With any seats that may affect load upon or deflection of the side of the vehicle removed from the vehicle, each vehicle must be able to meet the requirements of 2.1.1 through 2.1.3.

2.1.1 INITIAL CRUSH RESISTANCE

The initial crush resistance shall not be less than 2,250 pounds.

2.1.2 INTERMEDIATE CRUSH RESISTANCE

The intermediate crush resistance shall not be less than 3,500 pounds.

2.1.3 PEAK CRUSH RESISTANCE

The peak crush resistance shall not be less than two times the curb weight of the vehicle or 7,000 pounds, whichever is less.

2.2 OPTION TWO

With seats installed in the vehicle, and located in any horizontal or vertical position to which they can be adjusted and at any seat back angle to which they can be adjusted, each vehicle must be able to meet the requirements of 2.2.1 through 2.2.3.

2.2.1 INITIAL CRUSH RESISTANCE

The initial crush resistance shall not be less than 2,250 pounds.

2.2.2 INTERMEDIATE CRUSH RESISTANCE

The intermediate crush resistance shall not be less than 4,375 pounds.

2.2.3 PEAK CRUSH RESISTANCE

The peak crush resistance shall not be less than three and one half times the curb weight of the vehicle or 12,000 pounds, whichever is less.

SECTION 3 COMPLIANCE TEST DATA

DATA SHEET 1 TEST VEHICLE RECEIVING-INSPECTION

VEH. MOD YR/MAKE/MODEL/BODY: 2006 FORD FUSION PASSENGER CAR
VEH. NHTSA NO.: <u>C60202</u> ; VIN: <u>3FAFP06Z56R135176</u>
VEH. BUILD DATE: <u>12/05</u> ; TEST DATE: <u>JUNE 28, 2006</u>
TEST LABORATORY: GENERAL TESTING LABS
OBSERVERS: G. FARRAND, J. LATANE, J. GIBSON

- A. First compliance test by laboratory for this vehicle is the static FMVSS 214 test.
 - ____ Yes <u>X</u> No (Go to item 2)
 - X (1) Label test vehicle with NHTSA Number
 - X (2) Verify all options on the "window sticker" are present on the vehicle
 - X (3) Verify tires and wheel rims are new and the same as listed
 - X (4) Verify there are no dents or other interior or exterior flaws
 - X (5) Verify the glove box contains an owner's manual, warranty document, consumer information, and extra keys
 - X (6) Verify the vehicle is equipped with the proper fuel filler cap
 - X (7) If the vehicle has been delivered from the dealer, verify the vehicle has been properly prepared and is in running condition
- B. Verify seat adjusters are working <u>X</u> Yes <u>No</u>
- C. Verify there is a seat belt at each seating position <u>X</u> Yes <u>No</u>
- D. Without disturbing the integrity of each seat belt and anchorage, verify that each seat belt is attached to the anchorage. For seat belts that are attached to the seat, also verify the seats are attached to the seat anchors and the seat anchors are attached to the vehicle.
 - <u>X</u> Yes ___ No
- E. Curb Weight of Vehicle: <u>3280</u> LBS.
- F. COMMENTS: (Explain any problems here)

RECORDED BY: <u>G. FARRAND</u>

DATE: 06/28/06

APPROVED BY: <u>D. MESSICK</u>

DATA SHEET 2 PRETEST PREPARATION

VEH.	MOD YR/MAKE/MODEL/BODY: 2006 FORD FUSION PASSENGER CAR NHTSA NO.: <u>C60202</u> ; VIN: <u>3FAFP06Z56R135176</u>	_	
	BUILD DATE: <u>12/05</u> ; TEST DATE: <u>JUNE 28, 2006</u> LABORATORY: <u>GENERAL TESTING LABS</u>	-	
	RVERS: G. FARRAND, J. LATANE, J. GIBSON	-	
	to testing the following will be accomplished:	- <u>TE</u>	<u>ST</u> 2
A.	Check the manufacturers certification statement to determine if the vehicle should be tested with or without seats installed.	<u>X</u>	<u>X</u>
В.	Remove all seats unless the vehicle has been certified with the seats installed. If the seats remain in the vehicle, they are to be adjusted per the COTR's instructions.	<u>X</u>	<u>_X</u>
C.	Close all windows	<u>X</u>	<u>X</u>
D.	Lock All doors	<u>X</u>	<u>X</u>
E.	State door tested	<u>LF</u>	<u>RR</u>
F.	State the length of a horizontal line drawn on door through a point 5 inches vertically above lowest point of test door	43.0	<u>29.0</u>
G.	State vertical distance from the lowest part of test door to bottom of loading device	_5"	<u>5"</u>
Н.	State position of vertical centerline of loading device on the midpoint of line determined step F	21.5	<u>14.5</u>
I.	Determine that the vertical axis of the loading device is perpendicular to the longitudinal and lateral axis of the test vehicle	<u>X</u>	<u>_X</u>
J.	Determine that the top of the loading device is above the door window opening but not touching any structure above the window opening	<u>X</u>	<u>X</u>
RECC	DRDED BY: <u>G. FARRAND</u> DATE: <u>06/28/0</u>	<u>)6</u>	
APPR	OVED BY: <u>D. MESSICK</u>		

DATA SHEET 3 STATIC LOAD TEST - BACK-UP SYSTEM DATA

VEH. MOD YR/MAKE/MODEL/BODY: 2006 FORD FUSION PASSENGER CAR VEH. NHTSA NO.: C60202 ; VIN: 3FAFP06Z56R135176 VEH. BUILD DATE: 12/05 ; TEST DATE: JUNE 28, 2006 TEST LABORATORY: GENERAL TESTING LABS OBSERVERS: G. FARRAND, J. LATANE, J. GIBSON

<u>RESULTS</u>: Plots of load versus displacement and time versus displacement obtained from the back-up data (attach plots to data sheet) showed that:

TEST #1 - GTL #5581 (LEFT FRONT DOOR)

A. The initial crush resistance was <u>2889</u> lbs.

B. The intermediate crush resistance was <u>5108</u> lbs.

- C. The peak crush resistance was <u>12,043</u> lbs at <u>12.60</u> inches
- D. The rate of loading was <u>.2"/sec</u>

The dial indicator and the inclinometer showed the following deflections.

LOADING DEVICE TRAVEL DIAL INDICATOR

INCLINOMETER

	0 inches	0.0000		0
	2 inches	0.0230		0
	4 inches	0.0890		0
	6 inches	0.0990		0
	12 inches	0.3250		0
12.6	_ Inches (full travel)	0.3370		0
0	Inches (removal)	0.0657	_	0

TEST #2 - GTL #5582 (RIGHT REAR DOOR)

A. The initial crush resistance was <u>3194</u> lbs.

B. The intermediate crush resistance was <u>6425</u> lbs.

C. The peak crush resistance was <u>12,762</u> lbs at <u>11.90</u> inches

D. The rate of loading was <u>.2"/sec</u>

DATA SHEET 3 CONTINUED STATIC LOAD TEST - BACK-UP SYSTEM DATA

The dial indicator and the inclinometer showed the following deflections.

LOADING DEVICE TRAVEL	DIAL INDICATOR	INCLINOMETER
0 inches 2 inches 4 inches 6 inches 12 inches <u>12.50</u> Inches (full travel)	0.0000 0.0015 0.0030 0.0052 0.1910 0.2488 0.1227	
<u>0</u> Inches (removal)	0.1227	0

RECORDED BY: <u>G. FARRAND</u>

DATE: 06/28/06

APPROVED BY: <u>D. MESSICK</u>

DATA SHEET 4 DATA REDUCTION

VEH. MOD YR/MAKE/MODEL/BODY: 2006 FORD FUSION PASSENGER CAR
VEH. NHTSA NO.: <u>C60202</u> ; VIN: <u>3FAFP06Z56R135176</u>
VEH. BUILD DATE: <u>12/05</u> ; TEST DATE: <u>JUNE 28, 2006</u>
TEST LABORATORY: GENERAL TESTING LABS
OBSERVERS: G. FARRAND, J. LATANE, J. GIBSON

Data from the primary data systems will be analyzed and the plots attached to the data sheet.

RESULTS - The load versus displacement plot showed that - -

TEST #1 - GTL #5581 (LEFT FRONT DOOR)

- Α. The initial crush resistance was 2899 lbs.
- The intermediate crush resistance was <u>5130</u> lbs. Β.
- The peak crush resistance was <u>12,047</u> lbs at <u>12.60</u> inches C.

The time versus displacement plot showed that - -

The rate of loading was ______.2"/sec

TEST #2 - GTL #5582 (RIGHT REAR DOOR)

- The initial crush resistance was <u>3196</u> lbs. The intermediate crush resistance was <u>6458</u> lbs. Α.
- Β.
- The peak crush resistance was <u>12,782</u> lbs at <u>11.80</u> inches C.

The time versus displacement plot showed that - -

The rate of loading was .2"/sec

Comparison of the ABOVE DATA with the BACKUP DATA indicates the following - -

Primary and Backup data agree.

RECORDED BY: <u>G. FARRAND</u>

DATE: 06/28/06

APPROVED BY: D. MESSICK

SECTION 4

TEST EQUIPMENT LIST

EQUIPMENT	DESCRIPTION	MODEL/ SERIAL NO.	CAL. DATE	NEXT CAL. DATE
COMPUTER	AT&T	486DX266	N/A	N/A
TEST FIXTURE	GTL 214	214	N/A	N/A
A/D INTERFACE	METRABYTE	DAS-16(F)	BEFORE USE	BEFORE USE
SCALES	FAIRBANKS	N/A	BEFORE USE	BEFORE USE
SIGNAL CONDITIONER	METRABYTE	EXP-RES	BEFORE USE	BEFORE USE
LOAD CELLS	REVERE REVERE	44243A 44243B	12/05	12/06
LINEAR POT.	WALDALE WALDALE	123456A 123456B	BEFORE USE	BEFORE USE
INCLINOMETER	STARRETT	360/002	05/06	05/07
DIAL INDICATOR	ΜΙΟΤΟ	0001-2	BEFORE USE	BEFORE USE

SECTION 5

PHOTOGRAPHS



FIGURE 5.1 FRONT VIEW OF VEHICLE PRE-TEST



FIGURE 5.2 LEFT SIDE VIEW OF VEHICLE PRE-TEST



FIGURE 5.3 RIGHT SIDE VIEW OF VEHICLE PRE-TEST



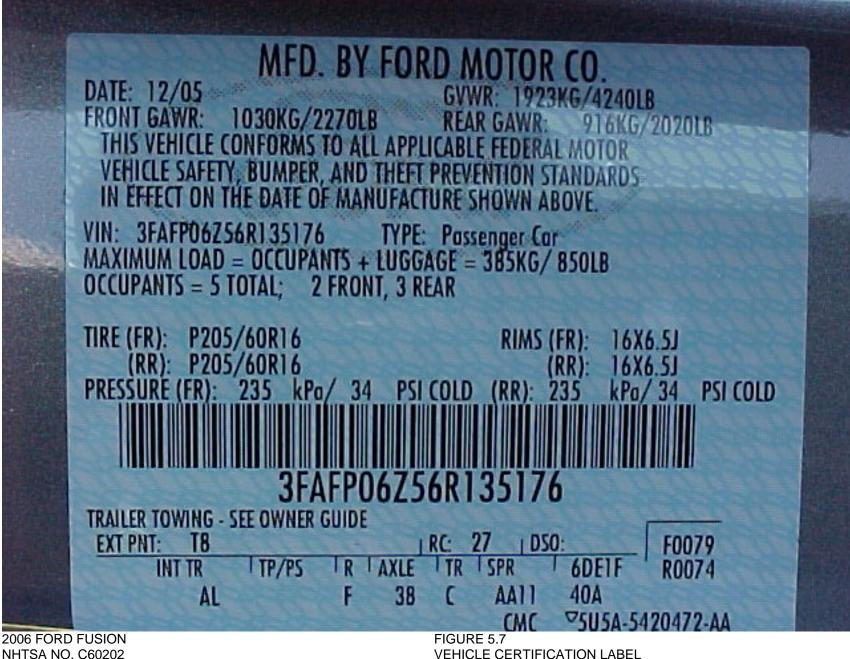
FIGURE 5.4 REAR VIEW OF VEHICLE PRE-TEST



FIGURE 5.5 ¾ FRONTAL VIEW FROM LEFT SIDE OF VEHICLE PRE-TEST



FIGURE 5.6 ¾ REAR VIEW FROM RIGHT SIDE VIEW OF VEHICLE PRE-TEST



18

NHTSA NO. C60202 FMVSS NO. 214

			LOADING		
۲h	e combin	EATING CAPACITY ned weight of occ rgo should never	TOTAL: 5 FRONT	c 2 REAR: 3	
	TIRE	size	COLD TIRE PRESSURE	SEE OWNERS	3F
	FRONT	P205/60R16	235 KPA, 34 PSI	MANUAL FOR	AFP06Z56R1
	REAR	P205/60R16	235 KPA, 34 PSI	ADDITIONAL	iR135
CHIEN HEDD AN /THIN	SPARE	T145/80D16	415 KPA, 60 PSI	INFORMATION	5176

FIGURE 5.8 VEHICLE TIRE INFORMATION LABEL



20

2006 FORD FUSION NHTSA NO. C60202 FMVSS NO. 214 FIGURE 5.9 VEHICLE VIN PLATE



FIGURE 5.10 INSTRUMENTATION SET-UP



FIGURE 5.11 REAR VEHICLE TIE DOWN – TEST 1



FIGURE 5.12 FRONT VEHICLE TIE DOWN – TEST 1



FIGURE 5.13 LOAD DEVICE AGAINST DOOR – PRE-TEST 1



FIGURE 5.14 LOAD DEVICE AGAINST DOOR @ MAX LOAD -TEST 1



FIGURE 5.15 DIAL INDICATOR AT MAX LOAD – TEST 1



FIGURE 5.16 POST TEST DOOR OUTSIDE – TEST 1



FIGURE 5.17 POST TEST DOOR INSIDE – TEST 1



FIGURE 5.18 REAR VEHICLE TIE DOWN – TEST 2



FIGURE 5.19 FRONT VEHICLE TIE DOWN – TEST 2



FIGURE 5.20 LOAD DEVICE AGAINST DOOR – PRE-TEST 2



FIGURE 5.21 LOAD DEVICE AGAINST DOOR @ MAX LOAD -TEST 2



FIGURE 5.22 DIAL INDICATOR AT MAX LOAD – TEST 2



FIGURE 5.23 POST TEST DOOR OUTSIDE – TEST 2



FIGURE 5.24 POST TEST DOOR INSIDE – TEST 2



FIGURE 5.25 FRONT VIEW OF VEHICLE POST TEST



FIGURE 5.26 LEFT SIDE VIEW OF VEHICLE POST TEST



FIGURE 5.27 RIGHT SIDE VIEW OF VEHICLE POST TEST



FIGURE 5.28 REAR VIEW OF VEHICLE POST TEST



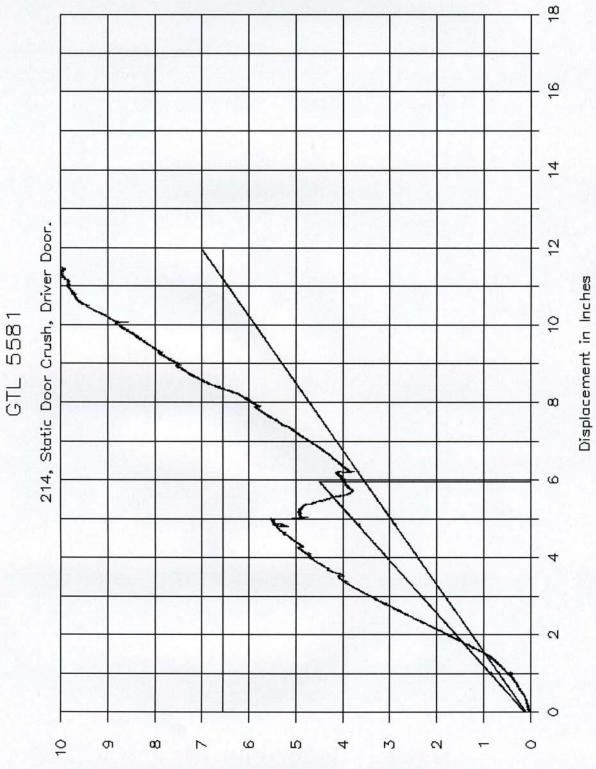
FIGURE 5.29 ¾ FRONTAL VIEW FROM LEFT SIDE OF VEHICLE POST TEST



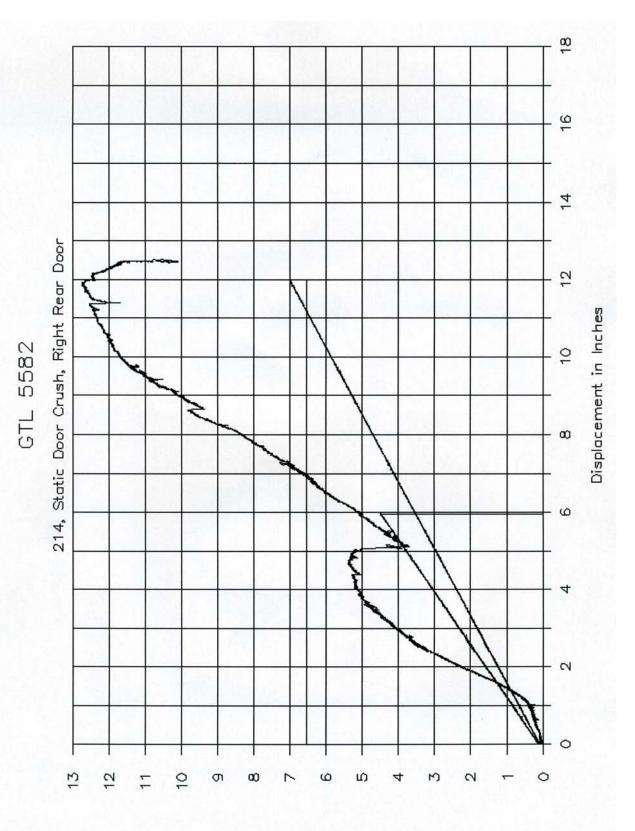
FIGURE 5.30 ¾ REAR VIEW FROM RIGHT SIDE OF VEHICLE POST TEST

SECTION 6

TEST DATA PLOTS



sbnuog ni bool) Load in Pounds)



sbnuog ni bool (Thousands)