# SAFETY COMPLIANCE TESTING FOR FMVSS NO. 111 REARVIEW MIRRORS

HONDA OF CANADA MFG., DIVISION OF HONDA CANADA INC. 2006 HONDA RIDGELINE, TRUCK NHTSA NO. C65300

# GENERAL TESTING LABORATORIES, INC. 1623 LEEDSTOWN ROAD COLONIAL BEACH, VIRGINIA 22443



JULY 28, 2006

**FINAL REPORT** 

PREPARED FOR

U. S. DEPARTMENT OF TRANSPORTATION
NATIONAL HIGHWAY TRAFFIC SAFETY ADMINISTRATION
ENFORCEMENT
OFFICE OF VEHICLE SAFETY COMPLIANCE
400 SEVENTH STREET, SW
ROOM 6111 (NVS-220)
WASHINGTON, D.C. 20590

This publication is distributed by the U.S. Department of Transportation, National Highway Traffic Safety Administration, in the interest of information exchange. The opinions, findings and conclusions expressed in this publication are those of the author(s) and not necessarily those of the Department of Transportation or the National Highway Traffic Safety Administration. The United States Government assumes no liability for its contents or use thereof. If trade or manufacturers' names or products are mentioned, it is only because they are considered essential to the object of the publication and should not be construed as an endorsement. The United States Government does not endorse products or manufacturers.

Prepared By:

Approved By:

Approval Date:

FINAL REPORT ACCEPTANCE BY OVSC:

Accepted By:

Acceptance Date:

|                                   |                  |                    | Technica                             | I Report Documentation Page   |  |
|-----------------------------------|------------------|--------------------|--------------------------------------|-------------------------------|--|
| 1. Report No.                     | 2. Government    | Accessio           | n No.                                | 3. Recipient's Catalog No.    |  |
| 111-GTL-06-005 N/A                |                  |                    |                                      | N/A                           |  |
| 4. Title and Subtitle             |                  |                    | 5. Report Date                       |                               |  |
| Final Report of FMV               | SS 111 Compliar  | nce Testi          | ng of                                | July 28, 2006                 |  |
| 2006 HONDA RIDGI                  | ELINE, TRUCK     |                    |                                      | 6. Performing Organ. Code     |  |
| NHTSA No. C65300                  |                  |                    |                                      | GTL                           |  |
| 7. Author(s)                      |                  |                    |                                      | 8. Performing Organ. Rep#     |  |
| Grant Farrand, Proje              | ct Engineer      |                    |                                      | GTL-DOT-06-111-005            |  |
| Debbie Messick, Pro               | ject Manager     |                    |                                      |                               |  |
| 9. Performing Organ               | ization Name an  | d Addres           | S                                    | 10. Work Unit No. (TRAIS)     |  |
| General Testing L                 |                  |                    |                                      | N/A                           |  |
| 1623 Leedstown F                  |                  |                    |                                      | 11. Contract or Grant No.     |  |
| Colonial Beach, V                 | a 22443          |                    |                                      | DTNH22-01-C-11025             |  |
| 12. Sponsoring Ager               | ncy Name and Ad  | ddress             |                                      | 13. Type of Report and Period |  |
| U.S. Department of                |                  |                    |                                      | Covered                       |  |
| National Highway Tr               |                  | in.                |                                      | Final Test Report             |  |
| Enforcement                       | •                |                    |                                      | June 22-23, 2006              |  |
| Office of Vehicle Saf             | ety Compliance   | (NVS-22            | O)                                   | 14. Sponsoring Agency Code    |  |
| 400 7 <sup>th</sup> Street, S.W., |                  | `                  | ,                                    | NVS-220                       |  |
| Washington, DC 20                 |                  |                    |                                      |                               |  |
| 15. Supplementary N               | lotes            |                    |                                      |                               |  |
| 16. Abstract                      |                  |                    |                                      |                               |  |
|                                   | ure conducted on | tha suhi           | ect 2006 Hone                        | da Ridgeline Truck in         |  |
|                                   |                  |                    |                                      | afety Compliance Test         |  |
| Procedure No. TP-1                |                  |                    |                                      |                               |  |
| Test failures identifie           |                  |                    |                                      | TTT compliance.               |  |
| 1 cot failares facilities         | a were as ronow  | 3. 1 <b>1</b> 0110 |                                      |                               |  |
| 17. Key Words                     |                  |                    | 18. Distribution                     | on Statement                  |  |
| Compliance Testing                |                  |                    |                                      | report are available from     |  |
| Safety Engineering                |                  |                    | NHTSA                                |                               |  |
| FMVSS 111                         |                  |                    | Technical Information Services (TIS) |                               |  |
|                                   |                  |                    | Room 2336 (I                         | ` ,                           |  |
|                                   |                  |                    | 400 7 <sup>th</sup> St., S.          |                               |  |
|                                   |                  |                    | Washington,                          |                               |  |
|                                   |                  |                    | •                                    | o. (202) 366-4947             |  |
| 19. Security Classif.             | (of this report) | 21. No.            | of Pages                             | 22. Price                     |  |
| UNCLASSIFIED                      | ,                |                    | 52                                   |                               |  |
| 20. Security Classif.             | (of this page)   |                    |                                      |                               |  |

UNCLASSIFIED
Form DOT F 1700.7 (8-72)

# TABLE OF CONTENTS

| SECTION |   | PAGE |
|---------|---|------|
| 1       | Purpose of Compliance Test  | 1    |
| 2       | Compliance Test Procedure and Results Summary   | 2    |
| 3       | Compliance Test Data  | 4    |
| 4       | Test Equipment List   | 21   |
| 5       | Photographs   | 22   |
|         | <ul> <li>5.1 Left Side View of Vehicle</li> <li>5.2 Right Side View of Vehicle</li> <li>5.3 ¾ Frontal View From Left Side of Vehicle</li> <li>5.4 ¾ Rear View From Right Side of Vehicle</li> <li>5.5 Vehicle Certification Label</li> <li>5.6 Vehicle Tire Information Label</li> <li>5.7 Driver Side Rearview Mirror and Mounting</li> <li>5.8 Passenger Side Rearview Mirror and Mounting</li> <li>5.9 Inside Rearview Mirror and Mounting</li> <li>5.10 Photo of Vehicle in Test Set-up with Viewing Instrument</li> <li>5.11 Reflectance Test Set-up</li> <li>5.12 Breakaway Test Set-up</li> <li>5.13 Inside Mirror Right Eye Field of View</li> <li>5.14 Inside Mirror Left Eye Field of View</li> <li>5.15 Outside Mirror Left Eye Field of View</li> <li>5.16 Outside Mirror Left Eye Field of View</li> </ul> |      |
| 6       | Force vs. Displacement Plots  | 39   |
| 7       | Eye Point Locations Submitted by the Vehicle Manufacturer   | 47   |

#### **SECTION 1**

#### PURPOSE OF COMPLIANCE TEST

#### 1.0 PURPOSE OF COMPLIANCE TEST

A 2006 Honda Ridgeline Truck was subjected to Federal Motor Vehicle Safety Standard (FMVSS) No. 111 testing to determine if the vehicle was in compliance with the requirements of the standard. All tests were conducted in accordance with NHTSA, Office of Vehicle Safety Compliance (OVSC) Laboratory Procedure, TP-111V-00 dated 28 October 1999 and General Testing Laboratories, Inc. (GTL) Test Procedure, "Rearview Mirrors – Passenger Vehicles, Mulitpurpose Vehicles, Trucks, Buses and Motorcycles".

#### 1.1 <u>TEST VEHICLE</u>

The test vehicle was a 2006 Honda Ridgeline Truck. Nomenclature applicable to the test vehicle are:

A. Vehicle Identification Number: 2HJYK16206H531467

B. NHTSA No.: C65300

C. Manufacturer: HONDA OF CANADA MFG., DIVISION OF HONDA CANADA INC.

D. Manufacture Date: 07/05

#### 1.2 TEST DATE

The test vehicle was subjected to FMVSS No. 111 testing on June 22-23, 2006.

#### SECTION 2

#### COMPLIANCE TEST PROCEDURE AND SUMMARY OF RESULTS

#### 2.0 COMPLIANCE TEST PROCEDURE

The Honda Ridgeline was subjected to FMVSS 111 compliance testing on June 22-23, 2006. The following tests were conducted using the FMVSS 111 test procedure.

#### 2.1 INSPECTION

Inspected the installation of the inside and outside rearview mirrors. Made note of mirror types and any evidence of defects or imperfections that could influence test results.

#### 2.2 MOUNTING ADEQUACY TEST

#### **INSIDE MIRROR (S5.1.2)**

Determined that the mirror was securely mounted and measured the positive and negative angles of adjustment for both the vertical and horizontal directions.

#### OUTSIDE MIRRORS (S5.2.2 and S5.3)

Determined that the mirrors were securely mounted and that the driver's side mirror could be tilted in both horizontal and vertical directions from the driver's seating position. Determined that the passenger's side mirror could be horizontally and vertically adjusted and measured the positive and negative horizontal and vertical angles of adjustment for all outside mirrors. Inspected all outside mirrors to ensure they were free of sharp points or edges that could contribute to pedestrian injury.

#### 2.3 FIELD OF VIEW TEST

#### INSIDE REARVIEW MIRROR (\$5.1.1)

Determined that the mirror provided a field of view with an included horizontal angle measured from the projected eye point of at least 20 degrees, and a sufficient vertical angle to provide a view of a level road surface extending to the horizon beginning at a point not greater than 61m (200 feet) to the rear of the vehicle when the vehicle was occupied by the driver and four passengers or the designed occupant capacity, if less.

#### **SECTION 2 CONTINUED**

#### OUTSIDE REARVIEW MIRROR - DRIVER'S SIDE (S5.2)

Determined that the mirror provided the driver a view of a level road surface extending to the horizon from a line, perpendicular to a longitudinal plane tangent to the driver's side of the vehicle at the widest point, extending 2.4 meters (8 feet) out from the tangent plane 10.7 meters (35 feet) behind the driver's eyes, with the seat in the rearmost position.

Verified that the mirror was not obscured by the un-wiped portion of the windshield.

#### 2.4 <u>REFLECTANCE TEST</u>

The average reflectance of each mirror was determined in accordance with SAE Recommended Practice J954, OCT 84. Reflectance of the inside rear view mirror was determined for both the day and night mode settings.

#### 2.5 BREAKAWAY TEST

#### **INSIDE REARVIEW MIRROR (S5.1.2)**

The mirror was subjected to longitudinal forces not exceeding 400 N (90 lb) to verify that the mirror mounting would deflect, collapse, or breakaway without leaving sharp edges.

#### 2.6 UNIT MAGNIFICATION AND CONVEX MIRROR TESTS

#### PASSENGER CARS (S5.3 AND S5.4)

Utilizing a spherometer, the radius of curvature of all mirrors was measured. The test verified that the driver's side rearview mirror and inside rearview mirror were flat mirrors of unit magnification.

The passenger's side mirror was a convex mirror and was properly marked at the lower edge of the mirror's reflective surface with the words, "Objects in Mirror Are Closer Than They Appear."

#### 2.7 <u>SUMMARY OF RESULTS</u>

Based on the tests performed, the test vehicle appears to be in compliance with the requirements of FMVSS 111.

# SECTION 3

## COMPLIANCE TEST DATA

# 3.0 <u>TEST RESULTS</u>

The following data sheets document the results of testing on the 2006 Honda Ridgeline.

#### DATA SUMMARY SHEET FMVSS 111 – REARVIEW MIRRORS

VEH. MOD YR/MAKE/MODEL/BODY: 2006 HONDA RIDGELINE TRUCK

VEH. NHTSA NO: <u>C65300</u>; VIN: <u>2HJYK16206H531467</u>

VEH. BUILD DATE:07/05 TEST DATE: JUNE 22-23, 2006

TEST LABORATORY:GENERAL TESTING LABORATORIES

OBSERVERS: GRANT FARRAND, JIMMY LATANE

#### OUTSIDE DRIVER SIDE MIRROR

|                                       | PASS | FAIL | COMMENTS   |
|---------------------------------------|------|------|--|
| STABLE SUPPORT                        | Х    |      | See Remarks  |
| DOES NOT PROTRUDE BEYOND VEHICLE BODY | Х    |      | Mirror does protrude farther than the widest part of the vehicle body but the protrusion is required to meet the field of view requirements. |
| NOT OBSCURED BY UNWIPED PORTION       |      |      |  |
| OF WINDSHIELD                         | Х    |      |  |
| ADJUSTABLE BY TILTING                 | Х    |      |  |
| ADJUSTABLE FROM DRIVER SEAT           | Х    |      |  |
| FREE OF SHARP EDGES                   | Х    |      |  |
| FIELD-OF-VIEW                         | Х    |      |  |
| REFLECTANCE                           | Х    |      |  |
| UNIT MAGNIFICATION                    | Х    |      |  |

#### INSIDE REARVIEW MIRROR

|                       | PASS | FAIL | COMMENTS    |
|-----------------------|------|------|-------------|
| STABLE SUPPORT        | Х    |      | See Remarks |
| ADJUSTABLE BY TILTING | Х    |      |             |
| FIELD-OF-VIEW         | Х    |      |             |
| REFLECTANCE           | Х    |      |             |
| BREAKAWAY             | Х    |      |             |
| UNIT MAGNIFICATION    | Х    |      |             |

OUTSIDE PASSENGER SIDE MIRROR (if required)

|                       | PASS | FAÍL | COMMENTS    |
|-----------------------|------|------|-------------|
| STABLE SUPPORT        | Х    |      | See Remarks |
| ADJUSTABLE BY TILTING | Х    |      |             |
| REFLECTANCE           | Х    |      |             |
| FREE OF SHARP EDGES   | Χ    |      |             |
| UNIT MAGNIFICATION or |      |      |             |
| CONVEX                | Х    |      |             |

REMARKS: The Honda Ridgeline which is a truck is tested to the requirements of a passenger car.

This vehicle is equipped with an outside passenger side rear view mirror that is not required by FMVSS No. 111. Each passenger car whose inside rear view mirror does not meet the field of view requirements of the standard shall have an outside mirror of unit magnification or a convex mirror installed on the passenger's side.

# DATA SHEET 1 (1 of 2) VEHICLE INSPECTION AND IDENTIFICATION

| VEH. MOD YR/MAKE/MODEL/BODY: <u>2006 HONDA RIDGELINE TRUCK</u>   |
|--|
| VEH. NHTSA NO: <u>C65300</u> ; VIN: <u>2HJYK16206H531467</u>   |
| VEH. BUILD DATE: <u>07/05</u> TEST DATE: <u>JUNE 22-23, 2006</u>   |
| TEST LABORATORY: GENERAL TESTING LABORATORIES  |
| OBSERVERS: GRANT FARRAND, JIMMY LATANE   |
| TYPES OF REARVIEW MIRRORS:   |
| INSIDE REARVIEW: FLAT GLASS MIRROR WITH MANUAL ADJUST  |
|  |
| DRIVER'S SIDE OUTSIDE: FLAT GLASS 4-WAY ELECTRICALLY ADJUSTABLE  |
| PASSENGER'S SIDE OUTSIDE: CONVEX 4-WAY ELECTRICALLY ADJUSTABLE   |
| OTHER:   |
| DESIGNATED SEATING CAPACITY: 5   |
| LOCATION AND DESCRIPTION OF MANUFACTURER PROVIDED REFERENCE POINT FOR EYE POINT MEASUREMENT: FRONT DRIVER OUTBOARD SEAT MOUNTING BOLT CENTERLINE |
| LOCATION OF DRIVER SEATING REFERENCE POINT (SRP): N/A  |

REMARKS: No defects or imperfections of the mirrors were noted.

## DATA SHEET 1 (2 of 2)

## MANUFACTURER EYE POINT LOCATION COORDINATES (SEE SECTION 7)

|           | X      | Y      | Z      |
|-----------|--------|--------|--------|
| LEFT EYE  | 390 mm | 174 mm | 995 mm |
| RIGHT EYE | 390 mm | 239 mm | 995 mm |

| I | R  | F | SI           | Ш | TS    | OF  | RF | CF       | IV/IN    | JG | INS      | PF   | CTI          | ON | ۱. |
|---|----|---|--------------|---|-------|-----|----|----------|----------|----|----------|------|--------------|----|----|
| 1 | ı١ | _ | $\mathbf{v}$ | - | - 1 0 | OI. | 11 | $\sim$ L | 1 V II ' | v  | $\cdots$ | '' - | $\mathbf{c}$ |    | ч. |

| PASS        | <u> X</u> |
|-------------|-----------|
| FAIL        |           |
| CONDITIONAL |           |

#### **CONDITIONS:**

## **GENERAL VEHICLE INFORMATION:**

| GVWR:             | 2745_kg        |
|-------------------|----------------|
| FRONT GAWR:       | 1410 kg        |
| REAR GAWR:        | <u>1475</u> kg |
| UNLOADED WEIGHT:  | <u>2036</u> kg |
| CARGO WEIGHT:     | 350 kg         |
| TOTAL RATED LOAD: | 690 kg         |
|                   |                |

#### **REMARKS**:

RECORDED BY: Grant Farrand DATE: 06/23/06

APPROVED BY: <u>Debbie Messick</u>

# DATA SHEET 2 (1 of 2) FMVSS 111 MOUNTING ADEQUACY TEST

| EH. MOD YR/MAKE/MODEL/BODY: 2006 HONDA RIDGELINE TRUCK  EH. NHTSA NO: C65300: VIN: 2H IVK16206H531467 |   |                 |                                 |  |  |  |  |
|---|---|-----------------|---------------------------------|--|--|--|--|
| ·   | NO: <u>C65300</u> ; VIN: <u>2HJYK16206H531467</u><br>DATE: 07/05 TEST DATE: JUNE 22, 2006 |                 |                                 |  |  |  |  |
| EST LABORATORY:GENERAL TESTING LABORATORIES   |   |                 |                                 |  |  |  |  |
| OBSERVERS: GRANT FARRAND, JIMMY LATANE  |   |                 |                                 |  |  |  |  |
| OBOLITVEITO. GIVINI I TITUTUILE   | , OHVIIVIT LACIATIVE  | _               |                                 |  |  |  |  |
| MIRROR MOUNTING PROVIDES A STABLE SUPPORT:  |   |                 |                                 |  |  |  |  |
|   | PASS  | FAIL            | CONDITIONAL                     |  |  |  |  |
| INSIDE REARVIEW MIRROR  | Х   |                 |                                 |  |  |  |  |
| DRIVER'S SIDE OUTSIDE MIRROR  | Х   |                 |                                 |  |  |  |  |
| PASSENGER SIDE OUTSIDE MIRROR   | Х   |                 |                                 |  |  |  |  |
| CONDITIONS:   |   |                 |                                 |  |  |  |  |
|   |   |                 |                                 |  |  |  |  |
|   |   |                 |                                 |  |  |  |  |
|   |   |                 |                                 |  |  |  |  |
| OUTSIDE MIRRORS FREE OF SH  | HARP POINTS OF  | R EDGES (PASS/  | (FAIL): PASS                    |  |  |  |  |
| OUTSIDE MIRRORS FREE OF SH  | IARP POINTS OF  | R EDGES (PASS/  | (FAIL):PASS                     |  |  |  |  |
| OUTSIDE MIRRORS FREE OF SH<br>MIRRORS ARE ADJUSTABLE IN I   |   | ,               | ,                               |  |  |  |  |
|   | BOTH THE VERT   | TICAL AND HORIZ | ZONTAL DIRECTIONS:              |  |  |  |  |
|   |   | ,               | ,                               |  |  |  |  |
|   | BOTH THE VERT   | TICAL AND HORIZ | ZONTAL DIRECTIONS:              |  |  |  |  |
| MIRRORS ARE ADJUSTABLE IN I   | BOTH THE VERT   | TICAL AND HORIZ | ZONTAL DIRECTIONS:              |  |  |  |  |
| MIRRORS ARE ADJUSTABLE IN I   | PASS X  | TICAL AND HORIZ | ZONTAL DIRECTIONS:              |  |  |  |  |
| MIRRORS ARE ADJUSTABLE IN I   | PASS  X X   | TICAL AND HORIZ | ZONTAL DIRECTIONS:              |  |  |  |  |
| MIRRORS ARE ADJUSTABLE IN I   | PASS  X X   | TICAL AND HORIZ | ZONTAL DIRECTIONS:              |  |  |  |  |
| MIRRORS ARE ADJUSTABLE IN I   | PASS  X X   | TICAL AND HORIZ | ZONTAL DIRECTIONS:              |  |  |  |  |
| MIRRORS ARE ADJUSTABLE IN I   | PASS  X X X   | FAIL            | ZONTAL DIRECTIONS:  CONDITIONAL |  |  |  |  |
| INSIDE REARVIEW MIRROR  DRIVER'S SIDE OUTSIDE MIRROR  PASSENGER SIDE OUTSIDE MIRROR  CONDITIONS:      | PASS  X X X   | FAIL            | ZONTAL DIRECTIONS:  CONDITIONAL |  |  |  |  |

## DATA SHEET 2 (2 of 2)

| ADJUSTMENT ANGLE              | V+    | V-   | H+         | H-  |
|-------------------------------|-------|------|------------|-----|
| INSIDE REARVIEW MIRROR        | 33°   | 60°  | 30°        | 22° |
| DRIVER'S SIDE OUTSIDE MIRROR  | 14.5° | 7.0° | <b>9</b> ° | 11° |
| PASSENGER SIDE OUTSIDE MIRROR | 14.4° | 9°   | <b>8</b> ° | 10° |

CONDITIONS: OUTSIDE MIRRORS ARE REFERENCED TO THE REAR EDGE OF THE HOUSING.

| TEST RESULTS: | PASS_ | X | FAIL |
|---------------|-------|---|------|
| REMARKS:      |       |   |      |

RECORDED BY: <u>Grant Farrand</u> DATE: <u>06/23/06</u>

APPROVED BY: <u>Debbie Messick</u>

# DATA SHEET 3 (1 of 2) FMVSS 111 FIELD-OF-VIEW TEST

| VEH. MOD YR/MAKE/MODEL/BO      | DDY: <u>2006 HONDA RIDGELINE TRUCK</u> |
|--------------------------------|--|
| VEH. NHTSA NO: <u>C65300</u> ; | VIN: 2HJYK16206H531467                 |
| VEH. BUILD DATE:07/05          | TEST DATE: JUNE 23, 2006               |
| TEST LABORATORY: GENERAL       | TESTING LABORATORIES                   |
| OBSERVERS: GRANT FARRAN        | ID, JIMMY LATANE                       |

## **INSIDE REARVIEW MIRROR (S5.1.1)**

| E = Distance from center of mirror to projected eye point=              | .682 m  |
|---|---------|
| A = Distance from rear of vehicle to projected eye point location=      | 3.60 m  |
| X1 = Distance from rear of vehicle to field to view grid =              | 7.75 m  |
| Z1 = Vertical distance to lowest point of field of view at distance X1: | = .84 m |
| Z2 = Height of center of mirror = 1.56 m                                |         |

X2 = Distance from rear of vehicle where the road surface is first visible

$$X2 = [(Z2 \times X1) + (Z1 \times A)]/(Z2 - Z1) = 21.0 \text{ m} (61 \text{ m maximum})$$

YL,YR = Distance to driver's left or right of vehicle's centerline at the location of the field of view grid or markers

| MONOCULAR DATA (ALR & ARL Are Angles) |        |        |       |       |
|---------------------------------------|--------|--------|-------|-------|
| EYE LOCATION                          | YL     | YR     | ALR   | ARL   |
| LEFT EYE POINT                        | 1.98 m | 2.04 m |       | 10.2° |
| RIGHT EYE POINT                       | 2.98 m | 1.38 m | 14.7° |       |

**REMARKS:** 

# DATA SHEET 3 (2 of 2)

# CALCULATED HORIZONTAL AMBINOCULAR VIEW ANGLE (AB)

| $ALR = TAN - [1YLR/(X1 + A)] \qquad ARL = TAN - [1YRL/(X1 + A)]$  |
|---|
| ANGLE AB = ANGLE ALR + ANGLE ARL = 24.9° (20 degrees minimum)   |
| TEST RESULTS: PASS X FAIL FAIL  |
| DRIVER SIDE MIRROR (S5.2)   |
| MIRROR OBSCURED BY UNWIPED PORTION OF WINDSHIELD? (Y/N) NO  |
| HEIGHT OF TARGET DISC ON MIRROR: 1308 mm  |
| DISTANCE OF TARGET DISC ON MIRROR FROM VEHICLE TANGENT PLANE: 914mm   |
| TARGET DISC LOCATION RELATIVE TO VEHICLE TANGENT PLANE: outboard Inboard  |
| ENTIRE TRIANGULAR TEST TARGET AREA ON SCREEN VISIBLE? (Y/N) NO*   |
| *Bottom inside corner of triangle is obscured by left rear fender flare. FMVSS 111 allows the area to be partially obscured by the rear body contour. |
| MIRROR PROTRUDES BEYOND VEHICLE TANGENT PLANE? (Y/N) YES  |
| PROTRUSION REQUIRED TO MEET FIELD OF VIEW REQUIREMENTS? (Y/N) YES   |
| TEST RESULTS PASS X FAIL FAIL   |
| PASSENGER SIDE MIRROR (S5.3 OR MFG. OPTION) – MFG. OPTION   |
| PASSENGER SIDE MIRROR TYPE (convex or unit magnification) CONVEX  |
| REMARKS:  |
|   |
|   |
|   |
| RECORDED BY: Grant Farrand DATE: 06/22/06   |
| APPROVED BY: Debbie Messick   |

## DATA SHEET 4 (1 of 4) FMVSS 111 REFLECTANCE TEST

| VEH. MOD YR/MAKE/MODEL/BODY: 2006 HONDA RIDGELINE TRUCK   |  |  |
|---|--|--|
| VEH. NHTSA NO: <u>C65300</u> ; VIN: <u>2HJYK16206H531467</u>  |  |  |
| VEH. BUILD DATE: <u>07/05</u>   |  |  |
| TEST LABORATORY: GENERAL TESTING LABORATORIES   |  |  |
| OBSERVERS: GRANT FARRAND, JIMMY LATANE  |  |  |
|   |  |  |
| INSIDE MIRROR:  |  |  |
| TYPE OF MIRROR:   |  |  |
| 2 POSITION PRISMATIC X; ELECTROCHROMATIC  |  |  |
| ELECTRO/MECHANICAL; LIQUID CRYSTAL  |  |  |
| OTHER: (Specify)  |  |  |
| DESCRIPTION OF TEST APPARATUS: GTL REFLECTOMETER  |  |  |
|   |  |  |
| MIRROR DESCRIPTION: 250 mm X 57 mm HIGH FLAT GLASS MIRROR WITH 2  |  |  |
| POSITION DAY/NIGHT  |  |  |
| VOLTAGE READING FROM CALIBRATION (Average Value): 10.000  |  |  |
| VOLTACE DE ADINO EDOM LICUT DEEL ECTED DV DAV MIDDOD (Average Velve).   |  |  |
| VOLTAGE READING FROM LIGHT REFLECTED BY DAY MIRROR (Average Value):9.030  |  |  |
| 3.030   |  |  |
| REFLECTANCE (Day) = Voltage (Refl)/Voltage (Cal) = 0. 903 x 100 = 90 percent (Minimum Requirement = 35 percent) |  |  |
| VOLTAGE READING FROM CALIBRATION (Average Value) = 10.000   |  |  |
| VOLTAGE READING FROM LIGHT REFLECTED BY NIGHT MIRROR (Average Value): 2.434                                     |  |  |
| PEELECTANCE (Night) - Voltage (Pofl)/Voltage (Cal) - 0, 243, v 100 - 24, percent                                |  |  |

REFLECTANCE (Night) = Voltage (Refl)/Voltage (Cal) = 0. 243 x 100 = 24 percent (Minimum Requirement = 4 percent)

NOTE: If meter reading directly in percent is used, record only percent

# DATA SHEET 4 (2 of 4)

# INSIDE MIRROR WITH MULTIPLE REFLECTANCE LEVELS:

| Does the mirror have a manual adjustment to achieve day mode operation?  |  |  |
|--|--|--|
| YESX NO  |  |  |
| If "NO" above, test for reflectance in the event of electrical failure:  |  |  |
| VOLTAGE READING FROM CALIBRATION (Average Value)= N/A  |  |  |
| VOLTAGE READING FROM LIGHT REFLECTED BY ELECTRICALLY FAILED MIRROR (Average Value):  N/A   |  |  |
| REFLECTANCE (Failed electrical, manually adjusted) = Voltage (Refl)/Voltage (Cal) = 0 x 100 = percent (Minimum Requirement = 35 percent) |  |  |
| NOTE: If meter reading directly in percent is used, record only percent  |  |  |
| OBSERVATIONS:  |  |  |
|  |  |  |
| TEST RESULTS FOR INSIDE MIRROR:  |  |  |
| PASS <u>X</u> FAIL   |  |  |

# DATA SHEET 4 (3 of 4)

| DRIVER'S SIDE MIRROR:   |                                     |                |  |
|---|-------------------------------------|----------------|--|
| TYPE OF MIRROR:   | UNIT MAGNIFICATION X                | _              |  |
| OTHER (Specify):  |                                     |                |  |
|   | ım WIDE X 155 mm HIGH FLAT G        |                |  |
| 4-WAY POWER ADJUSTMENT.   |                                     |                |  |
| VOLTAGE READING FROM CAL  | _IBRATION (Average Value):          | 10.000         |  |
| VOLTAGE READING FROM LIG<br>6.040   | HT REFLECTED BY MIRROR (A           | verage Value): |  |
| REFLECTANCE = Voltage (Refl)/Voltage (Cal) = 0. 604 x 100 = 60 percent (Minimum Requirement = 35 percent) |                                     |                |  |
| NOTE: If meter reading directly in  | n percent is used, record only perc | ent            |  |
| OBSERVATIONS:   |                                     |                |  |
|   |                                     |                |  |
| TEST RESULTS FOR DRIVER S   | SIDE MIRROR:                        |                |  |
| PASS <u>X</u> FAIL_   |                                     |                |  |
| REMARKS:  |                                     |                |  |

# DATA SHEET 4 (4 of 4)

| PASSENGER'S SIDE MIRRO                                   | R:                 |                               |                       |            |
|--|--------------------|-------------------------------|-----------------------|------------|
| TYPE OF MIRROR:  | UNIT MAGI          | NIFICATION                    | CONVEX X              |            |
| OTHER (Specify):   |                    |                               |                       |            |
| DESCRIPTION OF TEST API                                  | PARATUS:           | GTL REFLECTOME                | <u>TER</u>            |            |
| MIRROR DESCRIPTION: 20<br>4-WAY POWER ADJUST.            | 0 mm WIDE X 1      | 155 mm HIGH CONVE             | X GLASS MIRROR W      | <u>ITH</u> |
| VOLTAGE READING FROM                                     | CALIBRATION        | (Average Value):              | 10.000                |            |
| VOLTAGE READING FROM                                     |                    |                               | verage Value):        |            |
| REFLECTANCE (Day) = Volta<br>(Minimum Requirement = 35 p |                    | ge (Cal) = 0. <u>527</u> x 10 | 0 = <u>53</u> percent |            |
| NOTE: If meter reading direct                            | ly in percent is u | used, record only perc        | ent                   |            |
| OBSERVATIONS:  |                    |                               |                       |            |
| TEST RESULTS FOR PASSE                                   |                    | IRROR:                        |                       |            |
| PASS <u>X</u> FA   | .IL                |                               |                       |            |
| REMARKS:   |                    |                               |                       |            |
|  |                    |                               |                       |            |
|  |                    |                               |                       |            |
|  |                    |                               |                       |            |
|  |                    |                               |                       |            |
|  |                    |                               |                       |            |
|  |                    |                               |                       |            |
|  |                    |                               |                       |            |
| RECORDED BY: Grant Fai                                   | rand               | DATE: 06/2                    | 3/06                  |            |
| APPROVED BY: Debbie M                                    | essick             |                               |                       |            |

### DATA SHEET 5 FMVSS 111 BREAKAWAY TEST

VEH. MOD YR/MAKE/MODEL/BODY: <u>2006 HONDA RIDGELINE TRUCK</u> VEH. NHTSA NO: C65300; VIN: 2HJYK16206H531467

VEH. BUILD DATE: 07/05 TEST DATE: JUNE 23, 2006

TEST LABORATORY: GENERAL TESTING LABORATORIES

OBSERVERS: GRANT FARRAND, JIMMY LATANE

MOUNTING OF MIRROR (INSIDE) DESCRIPTION:

MIRROR IS MOUNTED TO WINDSHIELD GLASS THROUGH A DUAL BALL LINK JOINT.

THE WINDSHIELD MOUNT IS ATTACHED TO GLASS WITH HIGH STRENGTH ADHESIVE.

THE BALL LINK IS ATTACHED TO THE WINDSHIELD MOUNT WITH A SPRING CLIP.

Requirement: the mirror shall deflect, collapse or break away when it is subjected to a force of 400 N or less.

| TEST NO    | LOAD DIRECTION (Vertical/Horizontal) | MAXIMUM FORCE (N) | PASS | FAIL |
|------------|--------------------------------------|-------------------|------|------|
| 1          |                                      |                   |      |      |
| (GTL 5572) | 0°/90°                               | 44                | Χ    |      |
| 2          |                                      |                   |      |      |
| (GTL 5573) | +45°/90°                             | 44                | X    |      |
| 3          |                                      |                   |      |      |
| (GTL 5574) | +45°/+45°                            | 160               | X    |      |
| 4          |                                      |                   |      |      |
| (GTL 5575) | +45°/-45°                            | 124               | X    |      |
| 5          |                                      |                   |      |      |
| (GTL 5576) | -45°/-45°                            | 155               | Χ    |      |
| 6          |                                      |                   |      |      |
| (GTL 5577) | -45°/90°                             | 69                | Χ    |      |
| 7          |                                      |                   |      |      |
| (GTL 5578) | -45°/+45°                            | 111               | Χ    |      |

REMARKS: WINDSHIELD RAKE 34° SPRING MOUNTING CLIP BENT ON TEST #5573 AND WAS STRAIGHTENED BEFORE TEST # 5574

DESCRIPTION OF MIRROR MOVEMENT (DEFLECT, COLLAPSE OR BREAKAWAY): BALL LINK JOINTS MOVE OR LINK SEPARATES FROM WINDSHIELD MOUNT DUE TO SPRING CLIP RELEASING.

| X-Y PLOTTER DA | TA I.D. NUMBER | GTL TEST #5572 THROUGH 5578 |
|----------------|----------------|-----------------------------|
| TEST RESULTS:  | PASS <u>X</u>  | _ FAIL                      |
| RECORDED BY:_  | Grant Farrand  | DATE: 06/23/06              |
| APPROVED BY:   | Debbie Messick | _                           |

# DATA SHEET 6 (1 of 3) FMVSS 111 UNIT MAGNIFICATION AND CONVEX MIRROR TESTS

| VEH. MOD YR/MAKE/MODEL/BO        | SODY: <u>2006 HONDA RIDGELINE TRUCK</u> |
|----------------------------------|---|
| VEH. NHTSA NO: <u>C65300</u> ;   | VIN: 2HJYK16206H531467                  |
| VEH. BUILD DATE:07/05            | TEST DATE: JUNE 23, 2006                |
| TEST LABORATORY: GENERAL         | L TESTING LABORATORIES                  |
| OBSERVERS: GRANT FARRAN          | ND, JIMMY LATANE                        |
|                                  |   |
| <b>DESCRIPTION OF TEST APPAR</b> | RATUS: GTL SPHEROMETER                  |
|                                  |   |
|                                  |   |

## DRIVER'S SIDE and INSIDE REARVIEW MIRRORS:

## DRIVER SIDE MIRROR:

| TEST     | DIAL     |
|----------|----------|
| POSITION | READINGS |
| 1        | .0000    |
| 2        | .0000    |
| 3        | .0000    |
| 4        | .0000    |
| 5        | .0000    |
| 6        | .0000    |
| 7        | .0000    |
| 8        | .0000    |
| 9        | .0000    |
| 10       | .0000    |

## **INSIDE MIRROR:**

| TEST     | DIAL     |
|----------|----------|
| POSITION | READINGS |
| 1        | .0000    |
| 2        | .0000    |
| 3        | .0000    |
| 4        | .0000    |
| 5        | .0000    |
| 6        | .0000    |
| 7        | .0000    |
| 8        | .0000    |
| 9        | .0000    |
| 10       | .0000    |

| All dial indicator rea | adings for | unit ma | agnification mirrors n | nust be zero. |
|------------------------|------------|---------|------------------------|---------------|
| TEST RESULTS:          | PASS       | Χ       | FAIL                   |               |

# DATA SHEET 6 (2 of 3)

#### PASSENGER'S SIDE REARVIEW MIRROR:

# CONVERSION DATA TABLE FROM SPHEROMETER DIAL READING TO RADIUS OF CURVATURE

| TEST<br>POSITION   | DIAL READINGS<br>(Inches) | RADIUS OF<br>CURVATURE<br>(mm)                                  | DEVIATION BETWEEN THE AVERAGE RADIUS OF CURVATURE AND THE TEST POSITION RADIUS OF CURVATURE (mm) | PERCENT DEVIATION FROM THE AVERAGE RADIUS OF CURVATURE |
|--|---------------------------|---|--|--|
| 1  | .0055                     | 1290  |  |  |
| 2  | .0059                     | 1206  |  |  |
| 3  | .0053                     | 1333  | +93.5  | +7.5%  |
| 4  | .0061                     | 1170  | -69.5  | -5.6%  |
| 5  | .0055                     | 1290  |  |  |
| 6  | .0060                     | 1178  |  |  |
| 7  | .0058                     | 1231  |  |  |
| 8  | .0058                     | 1231  |  |  |
| 9  | .0059                     | 1206  |  |  |
| 10   | .0057                     | 1260  |  |  |
| Average Radius of Curvature – A summation of Column 3 divided by 10: 1239.5 (mm) |                           | Greatest percent Deviation From Of Curvature – From Column 5: 7 |  |  |

| IF CONVEX, A<br>THE MIRROR |           | ANY DISC          | CONTINUITIES IN THE SLOPE OF THE SURFACE OF |
|----------------------------|-----------|-------------------|---|
| YES                        |           | NO <u>X</u>       |   |
| IF CONVEX, A<br>APPEAR" PR |           | ORDS, " <b>OI</b> | BJECTS IN THE MIRROR ARE CLOSER THAN THEY   |
| YES                        | X         | NO                |   |
| IF CONVEX, N               | MEASURE L | ETTER HE          | EIGHT OF ABOVE WORDS: 5.0 mm                |
| IF CONVEX, L               | ETTERS AF | RE NOT LE         | ESS THAN 4.8 mm OR MORE THAN 6.4 mm HIGH    |
| YES                        | X         | NO                |   |
| IF CONVEX, T<br>NOT MORE T |           |                   | IS OF CURVATURE IS NOT LESS THAN 889 mm AND |
| YES                        | Χ         | NO                |   |

# DATA SHEET 6 (3 of 3)

|                | E GREATEST PEI<br>± 12.5 PERCENT |                | N FROM THE AVE | RAGE RADIUS OF |
|----------------|----------------------------------|----------------|----------------|----------------|
| YES <u>X</u>   | NO                               |                |                |                |
| IF UNIT MAGNIF | TICATION, ALL DIA                | AL READINGS AR | E ZERO +/_0.   |                |
| YES            | NO                               | N/A            | X              |                |
| TEST RESULTS   | :                                |                |                |                |
| PASS <u>X</u>  | FAIL                             |                |                |                |
|                |                                  |                |                |                |
|                |                                  |                |                |                |
|                |                                  |                |                |                |
|                |                                  |                |                |                |
|                |                                  |                |                |                |
|                |                                  |                |                |                |
|                |                                  |                |                |                |
|                |                                  |                |                |                |
|                |                                  |                |                |                |
|                |                                  |                |                |                |
|                |                                  |                |                |                |
|                |                                  |                |                |                |
|                |                                  |                |                |                |
|                |                                  |                |                |                |
| RECORDED BY:   | Grant Farrand                    |                | DATE: 06/23/06 | _              |
| APPROVED BY:   | Debbie Messic                    | :k             |                |                |

# DATA SHEET 7 FMVSS 111 MIRROR REFLECTIVE SURFACE AREA TEST

| VEH. MOD YR/MAKE/MODEL/BO      | ODY: <u>2006 HONDA RIDGELINE TRUCK</u> |
|--------------------------------|--|
| VEH. NHTSA NO: <u>C65300</u> ; | VIN: 2HJYK16206H531467                 |
| VEH. BUILD DATE:07/05          | TEST DATE: JUNE 23, 2006               |
| TEST LABORATORY: GENERAL       | TESTING LABORATORIES                   |
| OBSERVERS: GRANT FARRAN        | ID, JIMMY LATANE                       |
|                                |  |

## DATA TABLE FOR SURFACE AREA

| MIRRORS           | AREA                | REQUIREMENT MPVs,<br>TRUCKS, BUSES<br>(OTHER THAN<br>SCHOOL),<br>GVWR ≤ 4536 kg | REQUIREMENT MPVs,<br>TRUCKS, BUSES<br>(OTHER THAN<br>SCHOOL),<br>GVWR 4536 kg | PASS/FAIL |
|-------------------|---------------------|---|---|-----------|
| Driver Outside    | 290 cm <sup>2</sup> | 126 cm <sup>2</sup>   | 323 cm <sup>2</sup>   | PASS      |
| Passenger Outside | 290 cm <sup>2</sup> | 126 cm <sup>2</sup>   | 323 cm <sup>2</sup>   | PASS      |

| MIRRORS LOCATED SO | AS TO PROVIDE DI | RIVER A VIE | W TO THE REAR:<br>LEFT SIDE (Y/N)<br>RIGHT SIDE (Y/N)_ |  |
|--------------------|------------------|-------------|--|--|
| TEST RESULTS:      | PASS <u>X</u>    | FAIL        | _  |  |
| REMARKS:           |                  |             |  |  |

| RECORDED BY: | Grant Farrand  | DATE:_ | 06/23/06 |
|--------------|----------------|--------|----------|
| APPROVED BY: | Debbie Messick | ·      |          |

# SECTION 4 INSTRUMENTATION AND EQUIPMENT LIST

## TABLE 1 - INSTRUMENTATION & EQUIPMENT LIST

| EQUIPMENT                    | DESCRIPTION | MODEL/<br>SERIAL NO. | CAL. DATE  | NEXT CAL.<br>DATE |
|------------------------------|-------------|----------------------|------------|-------------------|
| COMPUTER                     | AT&T        | U86D66               | BEFORE USE | BEFORE USE        |
| CAMERA MOUNT<br>TEST FIXTURE | GTL         | N/A                  | BEFORE USE | BEFORE USE        |
| A/D INTERFACE                | METRABYTE   | CT91                 | BEFORE USE | BEFORE USE        |
| SIGNAL<br>CONDITIONER        | METRYBYTE   | EXP-RES              | BEFORE USE | BEFORE USE        |
| LOAD CELL                    | SENSOTEC    | 41/571-07<br>257818  | 01/06      | 01/07             |
| INCLINOMETER                 | MITUTOYO    | PRO360               | BEFORE USE | BEFORE USE        |
| LINEAR<br>POTENTIOMETER      | CELESCO     | 15/369               | BEFORE USE | BEFORE USE        |
| PRECISION STEEL SCALE        | STARRETT    | C416R                | 05/06      | 05/07             |
| CAMERA                       | NIKON       | N/A                  | N/A        | N/A               |
| REFLECTOMETER                | GTL         | N/A                  | BEFORE USE | BEFORE USE        |
| SPHEROMETER                  | GTL         | N/A                  | BEFORE USE | BEFORE USE        |

## **SECTION 5**

## **PHOTOGRAPHS**



FIGURE 5.1 LEFT SIDE VIEW OF VEHICLE



FIGURE 5.2 RIGHT SIDE VIEW OF VEHICLE



FIGURE 5.3 3/4 FRONTAL VIEW FROM LEFT SIDE OF VEHICLE



FIGURE 5.4 3⁄4 REAR VIEW FROM RIGHT SIDE OF VEHICLE

MFD. IN CANADA BY HONDA OF CANADA HONDA CANADA INC. (3105LBS)P245/65R17 17X7.5J 15LBS) P245/65R17 17X7.5J APPLICABLE

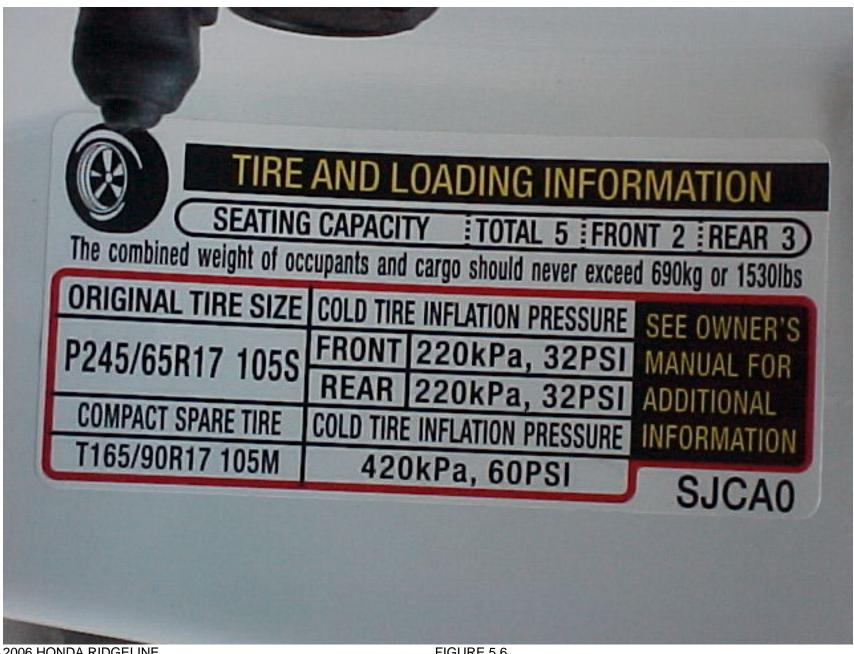


FIGURE 5.6 VEHICLE TIRE INFORMATION LABEL



2006 HONDA RIDGELINE NHTSA NO. C65300 FMVSS NO. 111

FIGURE 5.7 DRIVER SIDE REARVIEW MIRROR AND MOUNTING



FIGURE 5.8 PASSENGER SIDE REARVIEW MIRROR AND MOUNTING



FIGURE 5.9
INSIDE REARVIEW MIRROR AND MOUNTING



2006 HONDA RIDGELINE NHTSA NO. C65300 FMVSS NO. 111

FIGURE 5.10 PHOTO OF VEHICLE IN TEST SET-UP WITH VIEWING INSTRUMENT



FIGURE 5.11 REFLECTANCE TEST SET-UP




FIGURE 5.12 BREAK-AWAY TEST SET-UP




FIGURE 5.13 INSIDE MIRROR RIGHT EYE FIELD OF VIEW





FIGURE 5.14 INSIDE MIRROR LEFT EYE FIELD OF VIEW



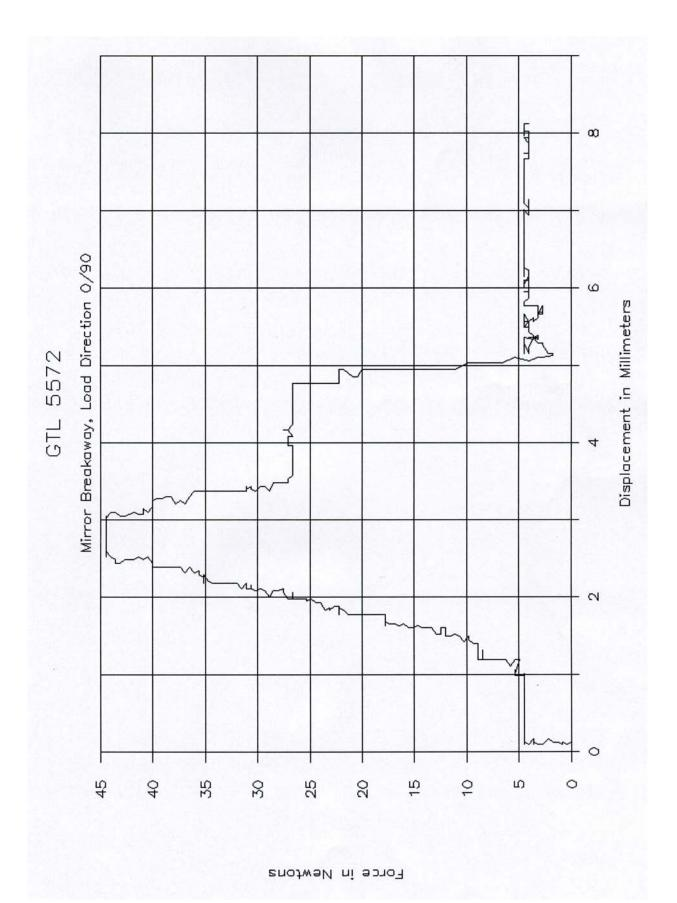
2006 HONDA RIDGELINE NHTSA NO. C65300 FMVSS NO. 111

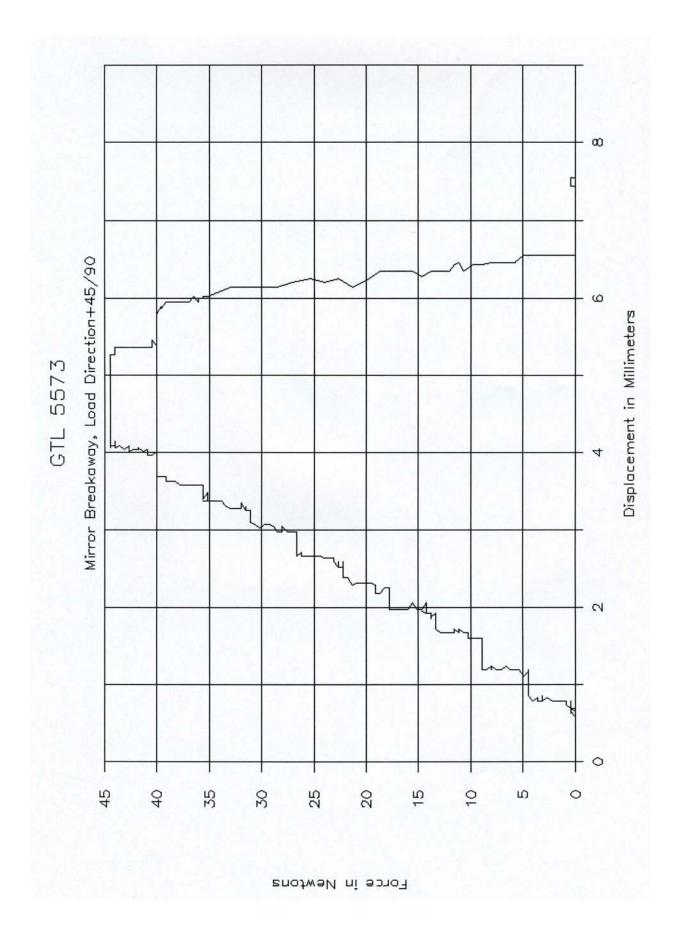
FIGURE 5.15 OUTSIDE MIRROR RIGHT EYE FIELD OF VIEW

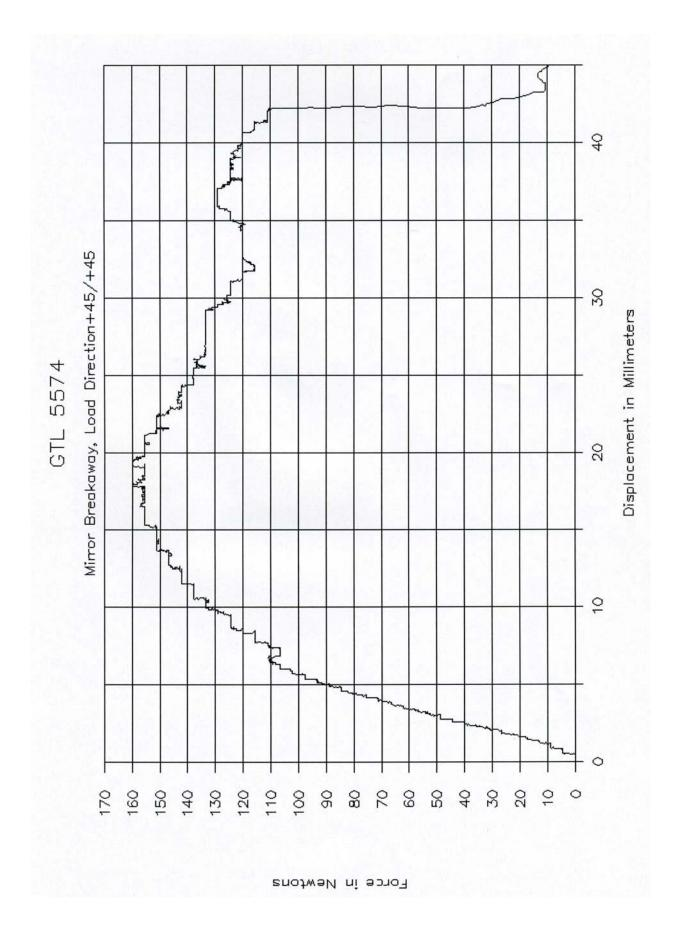


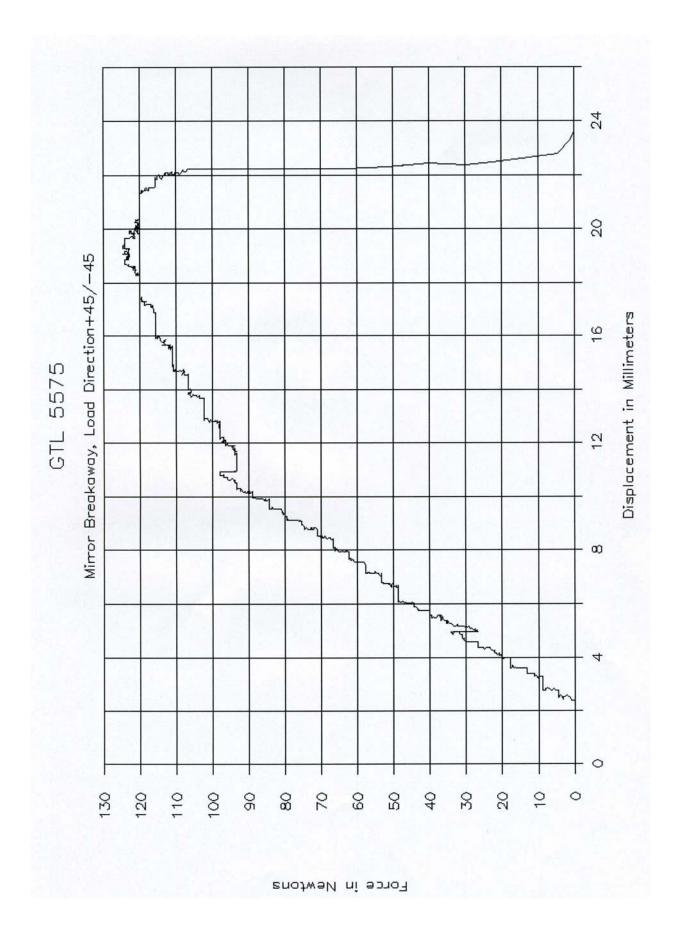
FIGURE 5.16 OUTSIDE MIRROR LEFT EYE FIELD OF VIEW

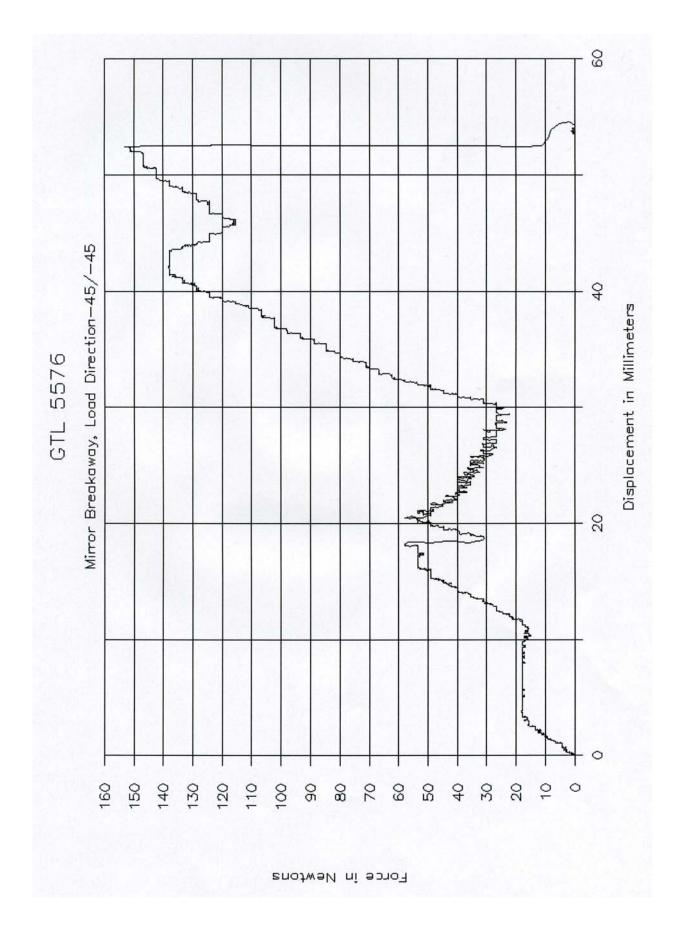
# SECTION 6 FORCE VS. DISPLACEMENT PLOTS

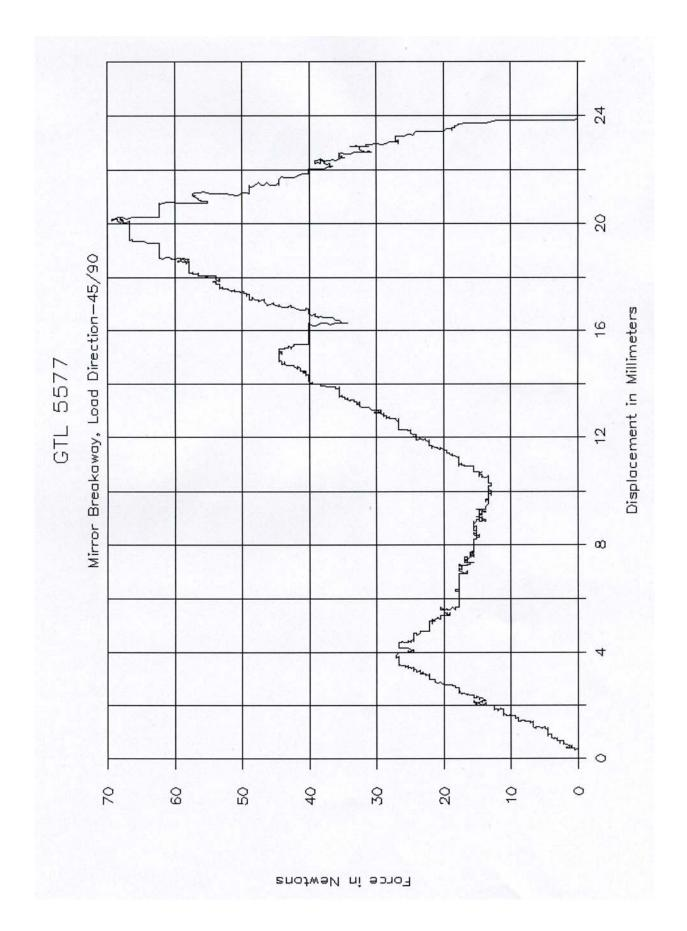


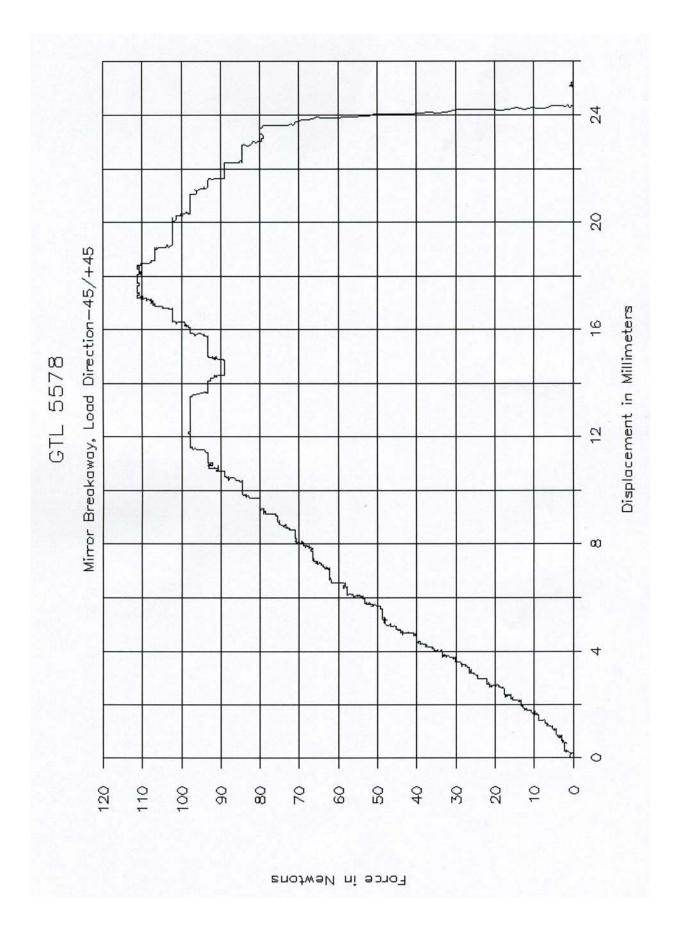












# SECTION 7

# EYE POINT LOCATIONS SUBMITTED BY THE VEHICLE MANUFACTURER

FORM 11 10/11/01

### **FMVSS 111 EYE POINT LOCATIONS**

| Make: HONDA | Model: RIDGELINE | Year: 2006 |  |
|-------------|------------------|------------|--|

### Coordinate System:

X = Longitudinal Dimension

Y = Lateral Dimension

Z = Vertical Dimension

### Positive Values are as follows:

X = Forward of Reference Point

Y = Outboard of Reference Point (to driver's side)

Z = Above Reference Point

Provide Reference/Body Fiducial Point that dimensions below are measured from. Point must be easily accessible and usable by test laboratory personnel, i.e. seat track mounting bolt, seat belt anchorage bolt, door latch "B" pillar striker. (Provide sketch of reference point if necessary.)

| COORDINATES*         | LEFT<br>SIDE<br>MIRROR  |                    | INSIDE MIRROR   |     | RIGHT<br>SIDE<br>MIRROR  |     |
|----------------------|---|--------------------|---|-----|--|-----|
|                      | LE1<br>(left eye)   | RE1<br>(right eye) | LE2   | RE2 | LE3  | RE3 |
| x                    | 390   | 390                | 390   | 390 | 390  | 390 |
| Y                    | 174   | 239                | 174   | 239 | 174  | 239 |
| z                    | 995   | 995                | 995   | 995 | 995  | 995 |
| Mirror Mfr.,         | MMUS  |                    | DONNELY   |     | MMUS   |     |
| Model<br>( Part No). | LX <usa><br/>(76250-SJC-A012-M2)<br/>EX<usa><br/>(76250-SJC-A112-M2)</usa></usa>  |                    | LX <usa,canada><br/>EX,EX+S/R <usa><br/>EX+L <canada><br/>(76400-SJC-A010-M5)</canada></usa></usa,canada> |     | LX <usa><br/>(76200-SJC-A012-M2)</usa>                                   |     |
|                      |   |                    |   |     | EX <usa><br/>(76200-SJC-A112-M2)</usa>                                   |     |
|                      | EX , EX+S/R <usa><br/>EX+L<canada><br/>(76250-SJC-A212-M2)<br/>LX<canada><br/>(76250-SJC-C011-M2)</canada></canada></usa> |                    | EX , EX+S/R <usa><br/>EX+L<canada><br/>(76400-SJC-A111-M5)</canada></usa>                                 |     | EX, EX+S/R <usa><br/>EX+L<canada><br/>(76200-SJC-A212-M2)</canada></usa> |     |
|                      |   |                    |   |     | LX <canada><br/>(76200-SJC-C011-M2)</canada>                             |     |

<sup>\*</sup> All dimensions in mm