

INDIANA UNIVERSITY

TRANSPORTATION RESEARCH CENTER

School of Public and Environmental Affairs 222 West Second Street Bloomington, Indiana 47403-1501 (812) 855-3908 Fax: (812) 855-3537

ON-SITE CERTIFIED ADVANCED 208-COMPLIANT VEHICLE INVESTIGATION

CASE NUMBER - IN-04-021 LOCATION - TEXAS VEHICLE - 2003 Chevrolet C1500 Tahoe CRASH DATE - May 2004

Submitted:

August 28, 2007



Contract Number: DTNH22-01-C-07002

Prepared for:

U.S. Department of Transportation National Highway Traffic Safety Administration National Center for Statistics and Analysis Washington, D.C. 20590-0003

DISCLAIMERS

This document is disseminated under the sponsorship of the Department of Transportation in the interest of information exchange. The United States Government assumes no responsibility for the contents or use thereof.

The opinions, findings, and conclusions expressed in this publication are those of the authors and not necessarily those of the National Highway Traffic Safety Administration.

The crash investigation process is an inexact science which requires that physical evidence such as skid marks, vehicular damage measurements, and occupant contact points be coupled with the investigator's expert knowledge and experience of vehicle dynamics and occupant kinematics in order to determine the pre-crash, crash, and post-crash movements of involved vehicles and occupants.

Because each crash is a unique sequence of events, generalized conclusions cannot be made concerning the crashworthiness performance of the involved vehicle(s) or their safety systems.

Technical Report Documentation Page

				cumentation Pag
1.	<i>Report No.</i> IN-04-021	2. Government Accession No.	3. Recipient's Catalo	og No.
4.	<i>Title and Subtitle</i> On-Site Certified Advanced 208 Vehicle - 2003 Chevrolet C1: Location - Texas	8-Compliant Vehicle Investigation 500 Tahoe	 Report Date: August 28, 200 Performing Organ 	
7.	Author(s) Special Crash Investigations 7	Team #2	8. Performing Organ	ization Report No.
9.	Performing Organization Name and Transportation Research Cen	l Address	10. Work Unit No. (Th	RAIS)
	Indiana University 222 West Second Street Bloomington, Indiana 47403-	1501	11. Contract or Grant DTNH22-01-C	
12.	Sponsoring Agency Name and Addr U.S. Department of Transpor National Highway Traffic Sat National Center for Statistics	rtation (NPO-122) fety Administration	 13. Type of Report and Technical Report Crash Date: M 14. Sponsoring Agence 	ort 1ay 2004
	Washington, D.C. 20590-000			
15.	On-site air bag deployment inves	stigation involving a 2003 Chevrolet (nt advanced air bags, and a 2002 Chr		-
16.	This report covers an on-site invevenicle) and a 2002 Chrysler Tow	stigation of an air bag deployment cras). This crash is of speci	al interest because th
16.	This report covers an on-site invervenicle) and a 2002 Chrysler Tow case vehicle was equipped with m advanced 208-compliant air bags, female) sustained only minor soft traveling was a seven-lane, divide approaching a four-leg intersection had three through lanes, and the was traveling was a four-lane, us approaching the same four-leg intersection. The was traveling north in the outside trafficways. The left front half or result, the case vehicle and the Chrwest-northwestward movement, the event). The Chrysler traveled offits front right (i.e., 3 rd event). The northwest corner of the intersection its front left. About the same time (i.e., 5 th event). Finally, a bus sto Both vehicles came to rest in the passenger supplemental restraint is seated with her seat track located position. She was restrained by). This crash is of speci a System (AOPS) featur DR) and the case vehicle The trafficway on which st-west direction, and h, both the eastbound and n lane. The trafficway of north-south direction, a resection, there were two center westbound through becurred in the four-leging the right rear corner of the right rear corner of on and impacted an ember orthwesterly travel direct etal protective corner of ion of the case vehicle as er the case vehicle's drive e crash sequence. The or- le tilt steering wheel was gral lap-and-shoulder, s	al interest because the es, including certified 's driver (41-year-old h the case vehicle way the case vehicle way on which the Chrysler and the Chrysler way through lanes in both gh lane. The Chrysler intersection of the two (i.e., 1 st event). As a resection. During their the Chrysler (i.e., 2 ⁿ bedded steel post with ction, traveling off the st (i.e., 4 th event) with f a concrete bus bench s it continued forward ver nor the front righ driver was most likely as located in its center safety belt system and dy. <i>ment</i>
	This report covers an on-site inverventicle) and a 2002 Chrysler Tow case vehicle was equipped with m advanced 208-compliant air bags, female) sustained only minor soft traveling was a seven-lane, divis approaching a four-leg intersection had three through lanes, and the w was traveling was a four-lane, u approaching the same four-leg intersection. The was traveling north in the outside trafficways. The left front half or result, the case vehicle and the Ch west-northwestward movement, the event). The Chrysler traveled offits front right (i.e., 3 rd event). The northwest corner of the intersection its front left. About the same time (i.e., 5 th event). Finally, a bus stop Both vehicles came to rest in the passenger supplemental restraint is seated with her seat track located position. She was restrained by sustained, according to her medice <i>Key Words</i>	In and Country minivan (other vehicle multiple <u>A</u> dvanced <u>O</u> ccupant <u>P</u> rotection as well as an <u>Event Data R</u> ecorder (EI tissue trauma as a result of the crash. ided, city street, traversing in an ea n. On the eastern leg of the intersection westbound roadway had a left-hand tur undivided, city street, traversing in a ersection. On the south leg of the inter- e case vehicle was traveling west in the northbound through lane. The crash of the case vehicle was impacted by the trysler were redirected toward the nort he case vehicle's left rear side slapped of the northwest corner of the intersection on. The case vehicle and impacted a mo e, the front right bumper collided with p sign post impacted the right rear port convenience store parking lot. Neither systems (air bags) deployed during the l in a position near the middle, and th her available, active, three-point, inte- cal records, minor soft tissue injuries to	b. This crash is of specified System (AOPS) feature (AOPS) for the case vehicle of the case vehicle of the four-leg of the four-leg of the four of the Chrysler (AOPS) for the four of the four-leg of the four of the Chrysler (AOPS) for the four of the f	al interest because the es, including certified 's driver (41-year-old h the case vehicle wa the case vehicle wa d westbound roadway on which the Chrysle and the Chrysler wa o through lanes in both gh lane. The Chrysle intersection of the two (i.e., 1 st event). As a resection. During thei the Chrysler (i.e., 2 ⁿ bedded steel post with ction, traveling off the st (i.e., 4 th event) with f a concrete bus bench s it continued forward ver nor the front righ driver was most likely as located in its cente safety belt system and dy. <i>ment</i>

Form DOT 1700.7 (8-72)

Reproduction of completed page authorized

TABLE OF CONTENTS

IN-04-021

Page No.

BACKGROUND .	
SUMMARY	
CRASH CIRCUMS	TANCES
CASE VEHICLE:	2003 Chevrolet C1500 Tahoe
CASE VEHICL	е D амаде
AUTOMATIC I	Restraint System 13
Crash Data	Recording
CASE VEHICL	E DRIVER KINEMATICS
CASE VEHICL	e Driver Injuries
OTHER VEHICLE:	2002 Chrysler Town & Country extended Minivan 15
Event Data Re	$CORDER DATA \dots 17$
Crash Diagram	
Selected Photo	OGRAPHS
Figure 1:	Case vehicle's westbound travel path in center through lane of
	western roadway of divided trafficway 3
Figure 2:	Case vehicle's westbound travel path in center through lane
	near beginning of left-hand turn lane 3
Figure 3:	Chrysler's northbound travel path in outside northbound lane
	approaching four-leg intersection
Figure 4:	Case vehicle's westbound travel path in center through lane
	into four-leg intersection 4
Figure 5:	Chrysler's northbound travel path in outside northbound lane
	just prior to four-leg intersection
Figure 6:	Case vehicle's initial (1 st event) left side damage from impact
	by front of Chrysler
Figure 7:	Case vehicle's initial (1^{st} event) left side damage showing C_1
	through C_5 crush positions

TABLE OF CONTENTS (CONTINUED)

iv

SELECTED PHOTOGRAPHS (Continued)

Figure 8:	Case vehicle's post-crash travel path toward northwest corner	
	of intersection	5
Figure 9:	Chrysler's west-northwest travel path toward northwest corner	
	of intersection	5
Figure 10:	Case vehicle's left side slap damage (2 nd event) from impact	
	with Chrysler's right side	6
Figure 11:	Case vehicle's follow-up impacts with post, bench, and bus	
	stop sign post and final rest position	6
Figure 12:	Case vehicle's impact (4^{th} event) with protective corner post	6
Figure 13:	Case vehicle's impact (5 th event) with corner of bus bench $\ldots \ldots$	7
Figure 14:	East-southeast view from case vehicle's approximate final rest	
	position showing believed location of objects	7
Figure 15:	Case vehicle's right quarter panel damage (6 th event) most likely from	
	impact with bus stop sign post	8
Figure 16:	Case vehicle's front right corner and right side damage	8
Figure 17:	Northwest corner of intersection showing case vehicle's impact	
	with post and final rest positions of case vehicle and Chrysler	8
Figure 18:	Case vehicle's left side slap impact damage (2 nd event) viewed	
	from left of back	9
Figure 19:	Overhead view of case vehicle's frontal impacts (i.e., post	
	and bench)	9
Figure 20:	Case vehicle's right quarter panel damage (6 th event) most	
	likely from impact with bus stop sign post	9
Figure 21:	Case vehicle's driver seating area viewed from right showing	
	contacts on driver's door and blood on driver's seat	11
Figure 22:	Close-up of possibly body fluid and/or contact on case vehi-	
	cle's driver door	11
Figure 23:	Close-up of area where case vehicle's driver door handle was	
	broken off	11
Figure 24:	Broken off door handle from case vehicle's driver door	11
Figure 25:	Blood stains on front right portion of case vehicle's driver seat	12
Figure 26:	Close-up of blood stains on front right and right front portions	
	of case vehicle's driver seat	12

IN-04-021

Page No.

TABLE OF CONTENTS (CONTINUED)

IN-04-021

Page No.

SELECTED PHOTOGRAPHS (Continued)

Figure 27:	Vertical view of case vehicle's driver seating area showing
	non-deployed driver air bag, intrusion, and blood evidence 13
Figure 28:	Case vehicle's front right seating area showing non-deployed
	front right air bag and no obvious contact evidence 13
Figure 29:	Case vehicle's driver seat belt webbing showing loading
	evidence
Figure 30:	EDR-Speed, brake switch status, restraint usage, and Delta V 17
Figure 31:	EDR-Case vehicle's pre-crash travel speed and brake switch
	status
Figure 32:	EDR-Case vehicle's Delta V versus Delta T 18

BACKGROUND

This investigation was brought to NHTSA's attention on or before June 18, 2004 by NASS CDS/GES sampling activities. This crash involved a 2003 Chevrolet Tahoe (case vehicle) and a 2002 Chrysler Town and Country minivan (other vehicle). The crash occurred in May 2004 at 6:52 a.m., in Texas and was investigated by the applicable city police department. This crash is of special interest because the case vehicle was equipped with multiple <u>A</u>dvanced <u>O</u>ccupant <u>P</u>rotection <u>S</u>ystem (AOPS) features, including certified advanced 208-compliant air bags, as well as an <u>Event Data Recorder (EDR)</u> and the case vehicle's driver [41-year-old, White (Hispanic) female] sustained only minor soft tissue trauma as a result of the crash. This contractor inspected the scene and case vehicle on June 29, 2004 and downloaded the data from the onboard EDR. This contractor was unable to interview the case vehicle's driver. This report is based on the Police Crash Report, scene and case vehicle inspections, occupant kinematic principles, occupant medical records, and this contractor's evaluation of the evidence.

SUMMARY

The trafficway on which the case vehicle was traveling was a seven-lane, divided, city street, traversing in an east-west direction, and the case vehicle was approaching a four-leg intersection. On the eastern leg of the intersection, both the eastbound and westbound roadways had three through lanes, and the westbound roadway had a left-hand turn lane. The trafficway on which the Chrysler was traveling was a four-lane, undivided, city street, traversing in a north-south direction, and the Chrysler was approaching the same four-leg intersection. On the south leg of the intersection, there were two through lanes in both the north and south directions. At the time of the crash the light condition was daylight, the atmospheric condition was cloudy, and the road pavement was dry; see CRASH DIAGRAM at end.

The case vehicle was traveling west in the center westbound through lane. The Chrysler was traveling north in the outside northbound through lane. Based on the available information, the case vehicle's driver braked, attempting to avoid the crash. The crash occurred in the four-leg intersection of the two trafficways.

The left front half of the case vehicle was impacted by the front of the Chrysler (i.e., 1st event). Neither the case vehicle's driver nor the front right passenger supplemental restraint systems (air bags) deployed during the initial impact. As a result of the initial impact, the case vehicle and the Chrysler were redirected toward the northwest corner of the intersection.

During their west-northwestward movement toward the northwest corner of the intersection, the case vehicle's left rear side slapped the right rear corner of the Chrysler (i.e., 2nd event). The exact trajectory of the Chrysler toward final rest is unknown but, based on the available evidence, the Chrysler traveled off the northwest corner of the intersection and most likely impacted an embedded steel post with its front right (i.e., 3rd event). As a result the Chrysler most likely rotated approximately 180 degrees clockwise and came to rest in a convenience store lot on the northwest corner of the intersection, heading in an east-southeasterly direction.

Summary (Continued)

The case vehicle continued in its west-northwesterly travel direction, traveling off the northwest corner of the intersection. The case vehicle most likely departed the northwest corner of the intersection, and its front left impacted a metal protective corner post (i.e., 4^{th} event). About the same time, the front right bumper collided with the southeast corner of a concrete bus bench (i.e., 5^{th} event). Once again, neither of the case vehicle's frontal air bags deployed. The case vehicle moved the bench clockwise as it continued along its west-northwest travel path. Furthermore, the bus stop sign post impacted the right rear portion (i.e., 6^{th} event) of the case vehicle as the case vehicle continued forward. The case vehicle came to rest in the convenience store parking lot, heading northwest.

The 2003 Chevrolet Tahoe was a rear wheel drive (4x2), four-door sport utility vehicle (VIN: 1GNEC13Z33R-----) and was <u>CERTIFIED ADVANCED 208-COMPLIANT</u>. The case vehicle was equipped with advanced driver and right front passenger supplemental restraint systems (air bags) which did not deploy as a result of the left front impact.

Based on the vehicle inspection the CDCs for the case vehicle were determined to be: 10-LYEW-3 (300 degrees) for the initial (i.e., 1st event) and most severe impact, 09-LBEW-1 (270 degrees) for the side slap impact (i.e., 2nd event), 12-FLEN-1 (0 degrees) for the protective corner pole impact (i.e., 4th event), 12-FRLN-1 (0 degrees) for the bench impact (i.e., 5th event); and 01-RZES-1 (20 degrees) for the right sideswipe impact (i.e., 6th event). The WinSMASH reconstruction program, missing vehicle algorithm, was used on the case vehicle's highest severity, initial impact (i.e., 1st event). The case vehicle was towed due to damage.

The data downloaded from the case vehicle's **EDR** showed that the case vehicle was traveling at a speed of 77 km.p.h. (48 m.p.h.), the driver's seat belt status was buckled and, for the non-deployment event (1st event), the Delta V was 4.49 km.p.h. (2.79 m.p.h.) at the 150 millisecond mark of recorded data.

The 2002 Chrysler Town and Country was a front wheel drive, four-door minivan (VIN: 2C4GP44302R-----). The Chrysler was equipped with four wheel, anti-lock brakes and redesigned driver and front right passenger air bags which deployed as a result this vehicle's impact.


The driver of the case vehicle (41-year-old, female) was most likely seated with her seat track located in a position near the middle, and the tilt steering wheel was located in its center position. She was restrained by her available, active, three-point, integral lap-and-shoulder, safety belt system and sustained, according to her medical records, minor soft tissue injuries to the left side of her body.

Chrysler's Occupants: According to the Police Crash Report, the Chrysler's driver [34-year-old, unknown race (Hispanic) female]; back left passenger [4-year-old, (unknown race and/or ethnic origin) male]; and back right passenger [9-year-old, (unknown race and/or ethnic origin) female] were all restrained by their available active, three-point, lap-and-shoulder, safety belt systems. The driver was transported by ambulance to the hospital. She sustained police-reported "A" (incapacitating) injuries, but her treatment status and exact injuries are unknown. The back left

Summary (Continued)

and back right passengers refused transport to the hospital, and they did not sustain any policereported injuries as a result of this crash.

CRASH CIRCUMSTANCES



Crash Environment: The trafficway on which the case vehicle was traveling was a seven-lane, divided, city street, traversing in an east-west direction, and the case vehicle was approaching a four-leg intersection (**Figure 1**). On the eastern leg of the intersection, both the eastbound and westbound roadways had three through lanes, and the westbound roadway had a left-hand turn lane (**Figure 2**). The trafficway on which the Chrysler was traveling was a four-lane, undivided, city street, traversing in a north-south direction, and the Chrysler was approaching the same four-leg intersection (**Figure 3**). On the south leg of the intersection, there were two through lanes in both the north and south directions.



(igure 2: Case vehicle's westbound travel path in center through lane of western roadway near beginning of left-hand turn lane (case photo #01a)



side northbound lane approaching four-leg intersection (case photo #11)

The case vehicle's city roadway was straight and level at the area of impact. The pavement was bituminous but polished, and the width of the center westbound through lane was 3.0 meters (9.8 feet). The westbound roadway was bordered by barrier curbs with the curb on the south associated with an unprotected, raised concrete median (**Figure 2**). The median at the mouth of the intersection was approximately 1.1 meters (3.6 feet) wide, separating the east and westbound roadways. Pavement markings consisted of a single solid white lane line that separated the westbound left-hand turn lane from the inside through lane while the three through lanes were divided by dashed white lines (**Figure 2** above). In addition, no edge line was present on the north side and no centerline was present just prior to the southern median curb. The estimated

Crash Circumstances (Continued)

coefficient of friction was 0.65. Traffic controls consisted of three on-colors, pre-timed, vertically mounted traffic control signals that were located on the western leg of the intersection. One was mounted on a pole in the median, a second was mounted on a pole on the northwestern corner of the intersection, and the third was hanging from a traffic control arm over the center through lane (**Figure 4**). The speed limit was 56 km.p.h. (35 m.p.h.). No regulatory speed limit sign was posted near the crash site.






Figure 5: Chrysler's northern travel path in outside northbound lane just prior to four-leg intersection; Note: arrow shows approximate area of impact (case photo #13)

The Chrysler's city roadway was straight and level at the area of impact. The pavement was bituminous but polished, and the width of the outside northbound lane was 3.1 meters (10.2 feet). The north-south roadway was bordered by barrier curbs with associated concrete rain gutters. Pavement markings consisted of a double solid yellow centerline for both north and southbound traffic, and a single broken white lane line that separated the outside northbound through lane from the inside through lane. In addition, no edge lines were present (**Figure 3** above). The estimated coefficient of friction was 0.65. Traffic controls consisted of two on-colors, pre-timed, traffic

control signals that were located on the northeast quadrant of the four-leg intersection. One signal was horizontally mounted on the signal pole and the other was vertically mounted a signal pole arm (**Figure 5**). The speed limit was 48 km.p.h. (30 m.p.h.). No regulatory speed limit sign was posted near the crash site.

At the time of the crash the light condition was daylight, the atmospheric condition was cloudy, and the road pavement was dry. Traffic density was most likely light-to-moderate, and the crash scene area was a combination of urban residential and commercial; see **CRASH DIAGRAM** at end.



Figure 6: Case vehicle's initial (1st event) left side damage from impact by front of Chrysler (case photo #27)

Crash Circumstances (Continued)

Pre-Crash: The case vehicle was traveling west in the center westbound through lane and intended to continue straight ahead (**Figure 4** above). The Chrysler was traveling north in the outside northbound through lane and intended to continue straight ahead (**Figure 5** above). Based

on the available information, the case vehicle's driver braked, attempting to avoid the crash. The crash occurred in the four-leg intersection of the two trafficways.

Crash: The left front half (**Figure 6** above and **Figure 7**) of the case vehicle was impacted by the front of the Chrysler (i.e., 1^{st} event). Neither the case vehicle's driver nor the front right passenger supplemental restraint systems (air bags) deployed during the initial impact. As a result of the initial impact, the case vehicle (**Figure 8**) and the Chrysler (**Figure 9**) were redirected toward the northwest corner of the intersection.






Figure 7: Case vehicle's initial (1^{st} event) left side damage showing C₁ through C₅ crush positions with contour gauge positioned above sill level (case photo #29)



toward northwest corner of intersection following initial impact with case vehicle (case photo #14)

Post-Crash: During their west-northwestward movement toward the northwest corner of the intersection, the case vehicle's left rear (**Figure 10** below) side slapped the right rear corner of the Chrysler (i.e., 2^{nd} event). The exact trajectory of the Chrysler toward final rest is unknown but, based on the available evidence, the Chrysler traveled off the northwest corner of the intersection and most likely impacted an embedded steel post with its front right (i.e., 3^{rd} event). As a result the Chrysler most likely rotated approximately 180 degrees clockwise and came to rest in a convenience store lot on the northwest corner of the intersection, heading in an east-southeasterly direction.

The case vehicle continued in its west-northwesterly travel direction, traveling off the northwest corner of the intersection (Figure 11 below). Based on the crush damage to the case

Crash Circumstances (Continued)

vehicle, the most likely scenario is that after the case vehicle departed the northwest corner of the intersection, the front left impacted a metal protective corner post (Figure 12–4th event–Note: metal post was not present during scene inspection) while at about the same time the front right bumper collided with the southeast corner of a concrete bus bench (Figure 11 and Figure 13 below-5th event). Once again, neither of the case vehicle's frontal air bags deployed. The case vehicle moved the bench clockwise as it continued along its west-northwest travel path. Furthermore, the bus stop sign post (Figure 14 below-Note: bus stop sign post has most likely been replaced since crash because current post shows no damage) impacted the right rear portion (Figures 15 and 16 below-6th event) of the case vehicle as the case vehicle continued forward. The case vehicle came to rest in the convenience store parking lot, heading northwest (Figure 17 below).



Figure 11: Case vehicle's follow-up impacts with post (arrow), bench, and bus stop sign post, and final rest position; Note: this contractor believes the southeast corner of the bench was on the south side of the bus stop sign post at time of crash (case photo #06)

CASE VEHICLE

The 2003 Chevrolet Tahoe was a rear wheel drive (4x2), five-passenger, four-door sport utility vehicle (VIN: 1GNEC13Z33R-----) equipped with a 5.3L, V-8 engine and a four-speed



Figure 10: Case vehicle's left side slap damage (2nd event) from impact with Chrysler's right side (case photo #33)



Figure 12: Case vehicle's impact (4th event) with protective corner post (case photo #22)

IN-04-021

Case Vehicle (Continued)

automatic transmission. Braking was achieved by a power-assisted, front and rear disc, four-wheel, anti-lock system. The case vehicle's wheelbase was 295 centimeters (116.0 inches), and the odometer reading at inspection is unknown because the case vehicle was equipped with an electronic odometer.

The case vehicle was **CERTIFIED ADVANCED 208-COMPLIANT** and was equipped with dual stage driver and front right passenger air bag inflators, and driver and front right passenger seat belt buckle switch sensors. Furthermore, there was an occupant detection and automatic air bag suppression system for the front right passenger seating position. The various sensors in the case vehicle's advanced occupant restraint system analyze a combination of factors including the predicted crash severity and driver and front right passenger seat belt usage to determine the front air bag inflation level appropriate for the severity of the crash. For the front right seating position, an occupant pressure sensor and a seat belt tension sensor provide data to the electronic control The electronic control module (a) module. compares the seat pressure and seat belt tension data to threshold values, (b) determines if the front right air bag should be suppressed or enabled, and (c) communicates the decision to the air bag control module. The air bag will be suppressed when the seat pressure is at or below the established threshold or there is above normal tension on the safety belt (e.g., a secured child seat). The air bag will be enabled if the pressure is above the threshold *and* the seat belt tension is normal (e.g., a restrained adult occupant) or below (e.g., unrestrained occupant). Front seat back-mounted side impact air bags and poweradjustable pedals were optional for this model, but this vehicle was not so equipped. Finally, the case




Figure 13: Case vehicle's impact (5th event) with corner of concrete bus bench (case photo #20)




Figure 14: East-southeast view from case vehicle's approximate final rest position; Note: arrow indicates approximate impact with post and this contractor believes southeast corner of bench was on south side of bus stop sign post at time of crash (case photo #08)

vehicle was also equipped with a LATCH system for securing child safety seats and an $\underline{\mathbf{E}}$ vent $\underline{\mathbf{D}}$ ata $\underline{\mathbf{R}}$ ecorder (EDR).

IN-04-021

Case Vehicle (Continued)



Inspection of the vehicle's interior revealed adjustable front bucket seats with adjustable head restraints; a non-adjustable split back bench seat with adjustable head restraints for the back outboard seating positions; continuous loop, three-point, integrated lap-and-shoulder, safety belt systems at the front outboard and second seat center seating positions; and continuous loop, three-point, lap-and-shoulder, safety belts at the back outboard seating positions. The case vehicle was not equipped with any upper anchorage adjustors. The vehicle was equipped with knee bolsters for both the driver and front right seating positions, neither of which showed evidence of occupant contact or deformation. Automatic restraint was provided by a Supplemental Restraint System (SRS) that consisted of an advanced frontal air bag for the driver and front right passenger seating positions. Neither frontal air bag deployed as a result of any of the case vehicle's frontal decelerations.

CASE VEHICLE DAMAGE



Figure 16: Case vehicle's impact with corner of concrete bus bench (arrow), unknown damagecurrent versus prior, near right "A"-pillar, and damage to right quarter panel from bus stop sign post (case photo #44)




Figure 17: Northwest corner of intersection showing case vehicle's impact with post-red arrow, case vehicle's approximate final rest location-blue arrows, and Chrysler's approximate final rest location-grape arrows (case photo #16)

Exterior Damage: The case vehicle's initial

contact with the Chrysler (i.e., 1^{st} event) involved the front half of the left side (**Figures 6** and 7 above). Direct damage began 87 centimeters (34.3 inches) forward of the left rear axle and extended 243 centimeters (95.7 inches) forward along the left side of the vehicle. The Field L measured 260 centimeters (102.4 inches). Residual maximum crush was measured as 22 centimeters (8.7 inches) at C₃ (**Figure 7** above). The case vehicle's left fender, left front wheel assembly, left front door, left outside rearview mirror, and a small area of the left rear door were

Case Vehicle Damage (Continued)

directly damage and crushed inward. As a result of the initial impact, there was induced damage to the left side of the windshield (cracked but in place), and the left front window's glazing was disintegrated.

The case vehicle's left side slap with the Chrysler (i.e., 2^{nd} event) involved the rear half of the left side (**Figure 10** above). Direct damage began 31 centimeters (12.2 inches) forward of the left rear axle and extended 139 centimeters (54.7 inches) rearward. Residual maximum crush was measured as 4 centimeters (1.6 inches) at C₁ (**Figure 18**). The case vehicle's left quarter panel, left rear bumper, and left rear tail/stop light and turn signal assemblies were directly damaged and crushed inward. There was induced damage to the left rear door.

The case vehicle had two frontal impacts-4th and 5th events, and the damage (i.e., direct and induced) was distributed across the entire front (Figures 12 and 13 above). The first frontal impact (i.e., 4th event) was with a metal sign post and involved the left portion of the bumper. Direct damage began 18 centimeters (7.1 inches) inward from the front left bumper corner and extended 25 centimeters (9.8 inches) rightward along the front bumper. Residual maximum crush was measured as 21 centimeters (8.3 inches) at C_2 (Figure 19). The case vehicle's front upper and lower bumper fascia, grille, hood, and left front headlight and turn signal assemblies were directly damaged and crushed rearward. There was induced damage to the entire front bumper. No remote buckling was noted. The second frontal impact (i.e., 5th event) was with the concrete bus bench and involved the right portion of the front bumper. Direct damage began 29 centimeters (11.4 inches) inward of the front right bumper corner and extended 6 centimeters (2.4 inches) leftward along the front bumper. Residual maximum crush was measured as 9 centimeters

Figure 18: Case vehicle's left side slap damage (2nd event) viewed from left of back (case photo #36)



Figure 19: Overhead view of case vehicle's frontal impacts (i.e., post-blue arrows, bench-grape arrow) with contour gauge positioned at bumper level (case photo #23)



Figure 20: Case vehicle's right quarter panel damage (6th event) most likely from impact with bus stop sign post viewed from right of back (case photo #38)

(3.5 inches) at C_5 . The case vehicle's front right bumper fascia was directly damaged and crushed rearward. Once again, the entire front bumper sustained induced damage.

Case Vehicle Damage (Continued)

The case vehicle's right sideswipe impact- 6^{th} event, with the bus stop sign post involved approximately the rear one-third of the right side (**Figure 15** above). Direct damage began 56 centimeters (22.0 inches) forward of the right rear axle and extended 156 centimeters (61.4 inches) rearward. Residual maximum crush was measured as 4 centimeters (1.6 inches) at C₂ and C₃ (**Figure 20** above). The case vehicle's right rear door, right quarter panel, and rear bumper were directly damaged and crushed inward. There was damage to the right front door, but it could not be determined if this damage was related to this crash or prior damage. There was no obvious induced damage or remote buckling noted as a result of this impact.

		Direct Da	image								Direct	Field L
Units	Event	Width CDC	Max Crush	Field L	C ₁	C ₂	C ₃	C ₄	C ₅	C_6	±D	±D
cm	1	243	22	260	0	10	22	15	7	0	67	74
in	1	95.7	8.7	102.4	0.0	3.9	8.7	5.9	2.8	0.0	26.4	29.1
cm		139	4	139	4	3	2	0	3	0	-184	-184
in	2	54.7	1.6	54.7	1.6	1.2	0.8	0.0	1.2	0.0	-72.4	-72.4
cm	4.0.5	25 ¹	21	180	0	21 ²	4	3	9 ³	0	-57 ⁴	0
in	4&5	9.8	8.3	70.9	0.0	8.3	1.6	1.2	3.5	0.0	-22.4	0.0
cm		156	4	156	0	4	4	3	1	0	-169	-169
in	6	61.4	1.6	61.4	0.0	1.6	1.6	1.2	0.4	0.0	-66.5	-66.5

The table below shows the case vehicle's crush profiles.

The wheelbase on the case vehicle's left side was shortened 3 centimeters (1.2 inches) while the right side was shortened 1 centimeter (0.4 inches). No obvious induced damage or remote buckling was noted to the remainder of the case vehicle's exterior. The recommended tire size was: P265/70R16, and the case vehicle tires were the recommended size. The case vehicle's tire data are shown in the table below. In addition, the case vehicle's left front tire sustained a slight sidewall damage debeading it from the rim.

¹ This direct damage width was for the pole impact. The direct damage width for the impact with the concrete bench was 6 centimeters (2.4 inches). Field L was 169 centimeters (66.5 inches), but the undeformed end width was 180 centimeters (70.9 inches).

² This crush measurement reflects the crush from the pole impact.

³ This crush measurement reflects the crush from the impact with the concrete bench.

⁴ This direct damage offset was for the pole impact. The direct damage offset for the impact with the concrete bench was +58 centimeters (+22.8 inches).

Case Vehicle Damage (Continued)

Tire	Measi Press		Recom Press		Tread Depth		Damage	Restricted	Deflated
	kpa	psi	kpa	psi	milli- meters	32 nd of an inch			
LF	0	0	241	35	7	9	Sidewall cut	No	Yes
RF	221	32	241	35	6	8	None	No	No
LR	241	35	241	35	6	8	None	No	No
RR	228	33	241	35	6	8	None	No	No



Figure 21: Case vehicle's driver seating area viewed from right showing contact evidence on driver's door (yellow tape) and blood on driver's seat (case photo #51)





Figure 22: Close-up of possible body fluid and/or contact on case vehicle's driver door (case photo #52)

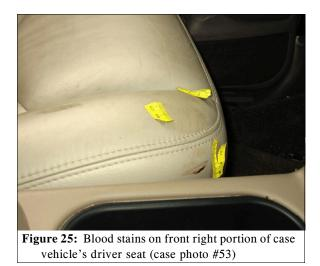


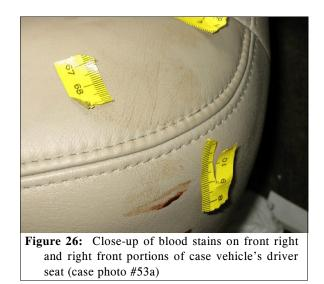
Figure 24: Broken off door handle from case vehicle's driver door (case photo #57)

Interior Damage: Inspection of the case vehicle's interior revealed contacts to the left front door (**Figure 21**). It appears as if there is some type of fluid on the left front door panel (**Figure 22**) and the door handle was broken off (**Figures 23** and **24**), most likely by the left hip or thigh of the

Case Vehicle Damage (Continued)

driver as she moved leftward along a path opposite the case vehicle's **300** degree Direction of Principal Force. Furthermore, blood stains were found on the front right portion of the driver's seat (**Figures 25** and **26**). The case vehicle sustained multiple intrusions the driver's seating area. There were lateral intrusions to the interior surface of the driver's door, the side panel forward of the left "A"-pillar, and to the left instrument panel/driver's knee bolster. Furthermore, there was a longitudinal intrusion to the toe pan area, and a vertical intrusion to the driver's knee bolster. The greatest intrusion was measured as 19 centimeters (7.5 inches) laterally to the driver's door. Finally, there was no evidence of compression of the energy absorbing shear capsules in the base of the steering column and no deformation to the steering wheel rim.





Damage Classification: Based on the vehicle inspection the CDCs for the case vehicle were determined to be: 10-LYEW-3 (300 degrees) for the initial (i.e., 1st event) and most severe impact, 09-LBEW-1 (270 degrees) for the side slap impact (i.e., 2nd event), 12-FLEN-1 (0 degrees) for the protective corner pole impact (i.e., 4th event), **12-FRLN-1** (0 degrees) for the bench impact (i.e., 5th event); and **01-RZES-1** (20 degrees) for the right sideswipe impact (i.e., 6th event). The WinSMASH reconstruction program, missing vehicle algorithm, was used on the case vehicle's highest severity, initial impact (i.e., 1st event). The Total, Longitudinal, and Lateral Delta Vs are, respectively: 13.0 km.p.h. (8.1 m.p.h.), -6.5 km.p.h. (-4.0 m.p.h.), and +11.3 km.p.h. (+7.0 m.p.h.). Furthermore, the WinSMASH reconstruction program, missing vehicle algorithm, was used on the case vehicle's left side slap impact (i.e., 2nd event). The Total, Longitudinal, and Lateral Delta Vs are, respectively: 5.0 km.p.h. (3.1 m.p.h.), 0.0 km.p.h. (0.0 m.p.h.), and +5.0 km.p.h. (+3.1 m.p.h.). In addition, the WinSMASH reconstruction program, barrier algorithm, was used on the case vehicle's combined frontal impacts (i.e., 4th and 5th events). The calculated Total, Longitudinal, and Lateral Delta Vs for the combined effect of these two frontal impacts are, respectively: 17.0 km.p.h. (10.6 m.p.h.), -17.0 km.p.h. (-10.6 m.p.h.), and 0.0 km.p.h. (0.0 m.p.h.). This barrier calculation is provided only for comparison purposes. In other words, the Delta Vs indicate the velocity change that would have resulted if the measured crush was a result of an impact with a rigid barrier. The frontal impacts do not fit the reconstruction model because (1) the crush pattern is a result of two impacts which had overlapping damage and (2) both objects yielded. Finally, no reconstruction program was used

Case Vehicle Damage (Continued)

on the case vehicle's right sideswipe impact because this impact was outside the scope of the program. This contractor's visually estimated Delta V for both frontal impacts and the right sideswipe impact is minor [2-13 km.p.h. (1-8 m.p.h.)]. The case vehicle was towed due to damage.

AUTOMATIC RESTRAINT SYSTEM

The case vehicle was equipped with a Supplemental Restraint System (SRS) that contained advanced (i.e., dual stage inflators) frontal air bags at the driver and front right passenger positions. The driver's air bag was located in the steering wheel hub (Figure 27) and the front right passenger's air bag was located in the middle of the instrument panel (Figure 28). Neither of these air bags deployed in this crash's initial impact or in either of the subsequent frontal impacts because the case vehicle's crash sensing algorithm apparently determined that the developing longitudinal component of Delta-V would not be severe enough to require their deployment. This observation is supported for initial impact (i.e., 1st event) by the results of the WinSMASH reconstruction that is presented While the case vehicle's specific above. deployment threshold zone for the front air bags is not known, a typical range is 13 to 22 km.p.h. (8 to 14 m.p.h.) for unbelted occupants, and likely higher for belted occupants.

CRASH DATA RECORDING

This contractor believes that the data downloaded from the case vehicle's **EDR** was recorded during the case vehicle's initial impact (i.e., 1st event). The data show the vehicle's SIR warning lamp status, driver's seat belt buckle

status, vehicle's speed and brake switch status for the five recorded sample periods preceding the **ALGORITHM ENABLE**, ignition cycles at non-deployment, time from algorithm enable to maximum **SDM** (i.e., *SENSING AND DIAGNOSTIC MODULE*) recorded velocity change, and velocity change (i.e., Delta V). Downloaded data of interest indicated the following. The case vehicle was traveling at a speed of 77 km.p.h. (48 m.p.h.), the driver's seat belt status showed it was buckled,



Figure 27: Vertical view of case vehicle's driver seating area showing non-deployed driver air bag, intrusion to lower instrument panel, and blood on front right edge of driver's seat (case photo #48)



Figure 28: Case vehicle's front right seating area showing non-deployed front right air bag, and no obvious contact evidence to instrument panels or greenhouse areas (case photo #50)

IN-04-021

Crash Data Recording (Continued)

and the Delta V was 4.49 km.p.h. (2.79 m.p.h.) at the 150 millisecond mark of recorded data; see **EVENT DATA RECORDER DATA** (Figures 30 through 32 below. This contractor believes that the recorded Delta V seems reasonable considering the primary amount of deformation was to the case vehicle's left side.

CASE VEHICLE DRIVER KINEMATICS

The exact posture of the case vehicle's driver [41-year-old, White (Hispanic) female; of unknown height and weight] immediately prior to the crash is unknown, but she was most likely seated with her back against the seat back, her left foot on the floor, her right foot on the brake, and at least one of her hands on the steering wheel; however, the position of her hand(s) is unknown. Her seat track was located in a position near the middle [i.e., the front edge of her seat cushion was 64 centimeters (25.2 inches) from the left "B"-pillar], the seat back was slightly reclined, and the tilt steering wheel was located in its center position.

Based on this contractor's vehicle inspection and supported by the **EDR** data, the case vehicle's driver was restrained by her available, active, three-point, integral lap-and-shoulder, safety belt system. Inspection of the driver's seat belt webbing, shoulder belt guide, and latch plate showed only trace evidence (i.e., waffling) of loading (**Figure 29**).

Based on the available evidence, the case vehicle's driver activated the brake, attempting to avoid the crash. As a result of this attempted avoidance maneuver and the use of her available safety belts, the driver's pre-impact body position most likely did not significantly change just prior



showing loading evidence-waffling (case photo #61)

to impact. The case vehicle's primary impact with the Chrysler enabled the case vehicle's driver to continue slightly forward and leftward along a path opposite the case vehicle's **300** degree Direction of Principal Force as the case vehicle decelerated. As a result, she loaded the interior surface of the intruding driver's door (**Figures 21** through **24** and **27** above) and was certainly contacted by the door's disintegrating glazing (**Figure 7** above). After this initial impact, the driver likely rebounded rightward and slightly rearward toward her seat back. The case vehicle's left side slap impact (i.e., 2^{nd} event) with the Chrysler most likely enabled her to move leftward toward the case vehicle's **270** degree Direction of Principal force. As the vehicles separated, the driver most likely rebounded rightward toward the center console and slightly backward as the case vehicle continued forward toward the northwest corner of the intersection where the vehicle departed the roadway and jumped the curb. The front of the case vehicle impacted first a metal pole (i.e., 4th event) and shortly thereafter (i.e., 5th event) a concrete bench. These impacts enabled the driver to continue slightly forward along a path opposite the case vehicle's **0** degree Direction of Principal Force as the case vehicle decelerated. As a result, the driver most likely loaded her safety belts and may have contacted her steering wheel and hub. As the case vehicle

Case Vehicle Driver Kinematics (Continued)

continued forward, the driver's posture most likely did not change. The case vehicle's right sideswipe contact with the bus stop sign pole most likely did not have any significant effect on the driver's posture. As the case vehicle came to rest, the driver most likely rebounded backward toward her seat back. Her use of her safety belts enabled her to remain near her pre-crash seating position throughout the crash sequence. Her exact posture at final rest is unknown.

CASE VEHICLE DRIVER INJURIES

The driver was transported by ambulance to the hospital. She sustained minor injuries and was treated and released. According to her medical records, the injuries sustained by the case vehicle's driver involved soft tissue trauma to her left side.

Injury Number	Injury Description (including Aspect)	NASS In- jury Code & AIS 90	Injury Source (Mechanism)	Source Confi- dence	Source of Injury Data
1	Contusions {soft tissue trauma} left side of chest	minor 490402.1,2	Left side interior surface, excluding hardware and/or armrest	Probable	Emergency room records
2	Contusions {soft tissue trauma} left side of abdomen	minor 590402.1,2	Left side interior hardware and/or armrest	Probable	Emergency room records
3	Contusions {soft tissue trauma} left arm, not further specified	minor 790402.1,2	Left side interior surface, excluding hardware and/or armrest	Probable	Emergency room records
4	Contusions {soft tissue trauma} left leg, not further specified	minor 890402.1,2	Left side interior surface, excluding hardware and/or armrest-forward of left "A"-pillar	Probable	Emergency room records

OTHER VEHICLE

Based on the VIN and manufacturer's specifications, the 2002 Chrysler Town and Country was a front wheel drive, seven-passenger, four-door extended minivan (VIN: 2C4GP44302R-----) equipped with a 3.3L, V-6 engine and a four-speed automatic transmission. Braking was achieved by a power-assisted, front disc and rear drum, four-wheel, anti-lock system. The Chrysler's wheelbase was 303 centimeters (119.3 inches), and the odometer reading is unknown because the Chrysler was not inspected. Furthermore, the vehicle was equipped with redesigned driver and front right passenger air bags which deployed as a result this vehicle's impact.

Other Vehicle (Continued)

Based on the available information, the vehicle was equipped with manual, three-point, lapand-shoulder, safety belt systems for the front, second seat, and back outboard seating positions. The second seat center seat had a manual, two-point, lap belt. Standard interior equipment included bucket seats for the driver and front right passenger, and a non-adjustable second and back bench seats.

Damage Classification: With no available vehicle photographs, the CDCs for the Chrysler are not estimable. The WinSMASH reconstruction program, missing vehicle algorithm, was used on the Chrysler's highest severity impact (i.e., initial–1st event). The Total, Longitudinal, and Lateral Delta Vs are, respectively: 14.0 km.p.h. (8.7 m.p.h.), -12.1 km.p.h. (-7.5 m.p.h.), and -7.0 km.p.h. (-4.3 m.p.h.). In addition, the WinSMASH reconstruction program, missing vehicle algorithm, was used on the Chrysler's right side slap impact (i.e., 2nd event). The Total, Longitudinal, and Lateral Delta Vs are, respectively: 6.0 km.p.h. (3.7 m.p.h.), 0.0 km.p.h. (0.0 m.p.h.), and -6.0 km.p.h. (-3.7 m.p.h.). The Chrysler was towed due to damage.

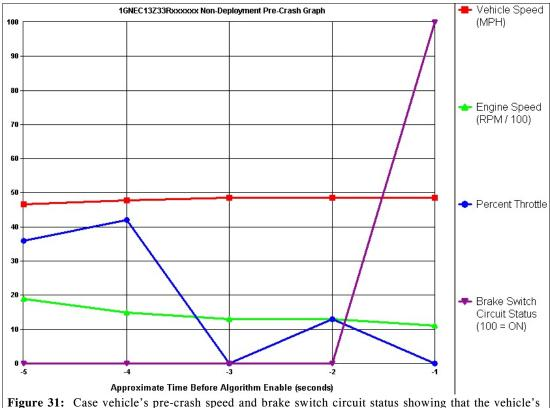
Chrysler's Occupants: According to the Police Crash Report, the Chrysler's driver [34-year-old, unknown race (Hispanic) female]; back left passenger [4-year-old, (unknown race and/or ethnic origin) male]; and back right passenger [9-year-old, (unknown race and/or ethnic origin) female] were all restrained by their available active, three-point, lap-and-shoulder, safety belt systems. The driver was transported by ambulance to the hospital. She sustained police-reported "A" (incapacitating) injuries, but her treatment status and exact injuries are unknown. The back left and back right passengers refused transport to the hospital, and they did not sustain any police-reported injuries as a result of this crash.

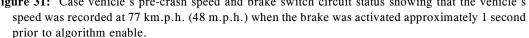
EVENT DATA RECORDER DATA

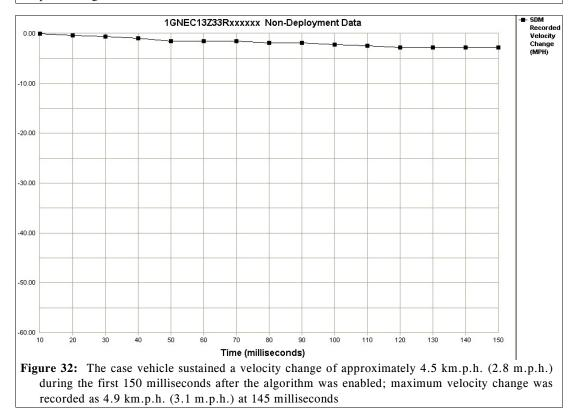
IN-04-021

					1GNE	C13Z33	Rxxxxx	xx Sv	stem S	tatus /	At Non	-Deple	ovmen	t	
SIR Warning Lamp Stati	us									OF					
Driver's Belt Switch Cir	cuit Status									BU	CKLED				
Ignition Cycles At Non-I	Deployment									52	24				
Ignition Cycles At Inves	stigation									52	26				
Maximum SDM Recorde	ed Velocity Ch	ange (MF	H)							-3.0	05				
Algorithm Enable to Max	ximum SDM Re	ecorded \	/elocity	y Change	(msec)					14	5				
Event Recording Compl	ete									Ye	s				
Multiple Events Associa	ated With This	Record								No					
One Or More Associate	ed Events Not	Recorde	ł							No					
 									1						
I	inge (MPH)		20		40 50 -0.93 -1.:	60 55 -1.55	70	80	90 -1.86	100	110	120	130	140	150 -2.79
Time (milliseconds)	inge (MPH)							-1.86	-1.86	-2.17		-	-		
Time (milliseconds)		0.00	0.31	-0.62		55 -1.55		-1.86 PRE-C		-2.17 ATA	-2.48	-2.79	-		
Time (milliseconds) Recorded Velocity Cha		0.00	0.31	-0.62	-0.93 -1.3 eed (RPM	55 -1.55	-1.55	-1.86 PRE-C	-1.86	-2.17 ATA	-2.48 Circuit S	-2.79	-		
Fime (milliseconds) Recorded Velocity Cha Seconds Before AE	Vehicle Sp	0.00	0.31	-0.62	-0.93 -1.2 eed (RPM 20	55 -1.55	-1.55	-1.86 PRE-C	-1.86	-2.17 ATA witch C	-2.48	-2.79	-		
Fime (milliseconds) Recorded Velocity Cha Seconds Before AE -5	Vehicle Sp	0.00 eed (MP 7 8	0.31	-0.62 ngine Sp 19	-0.93 -1.2 eed (RPM 20 72	55 -1.55	t Thrott 36	-1.86 PRE-C	-1.86	-2.17 ATA witch C	-2.48 Circuit S	-2.79	-		
Time (milliseconds) Recorded Velocity Cha Seconds Before AE -5 -4	Vehicle Sp 4	0.00 eed (MP 7 8 8	0.31	-0.62 ngine Sp 19 14	-0.93 -1.: eed (RPM 20 72 44	55 -1.55	t Thrott 36 42	-1.86 PRE-C	-1.86	-2.17 ATA witch C OFF	-2.48 Circuit 5	-2.79	-		

Figure 30: Case vehicle's non-deployment data including: pre-crash speed, brake switch status, restraint system status, time (in milliseconds) from algorithm enable to maximum SDM recorded velocity change, and the case vehicle's change in velocity (Delta V) over the first 150 milliseconds post algorithm enablement







CRASH DIAGRAM

