LO 5-3805-237-12

LUBRICATION ORDER 9 JAN 84

(Supersedes LO 5-3805-237-12 -1, JANUARY 1974; AND -12-2, AND -3, 1 MAY 1967)

## GRADER, ROAD, MOTORIZED: DIESEL ENGINE DRIVEN; 13,300 LB PRESSURE AT BLADE; 12 FT BLADE; 6 WHEELS, 4 DRIVING, 2 STEERABLE; LEANING FRONT WHEELS; W/SCARIFIER (LETOURNEAU-WESTINGHOUSE MODEL 440 HA) NSN 3805-00-931-7881

Reference: TM 5-3805-237-12, and FEDERAL SUPPLY CATALOG C9100-1L.

Intervals (on-condition or hard time) and the related man-hour times are based on normal operation. The man-hour time specified is the time you need to do all the services prescribed for a particular interval. On condition (OC) oil sample intervals shall be applied unless changed by the Army Oil Analysis Program (AOAP) laboratory. Change the hard time interval if your lubricants are contaminated or if you are operating the equipment under adverse operating conditions, including longer-than-usual operating hours. The hard time interval may be extended during periods of low activity. If extended, adequate preservation precautions must be taken. Hard time intervals will be applied in the event AOAP laboratory support is not available.

## WARNING

Dry cleaning fluid is flammable. Do not use near a flame or excessive heat. Use only with adequate ventilation. Avoid prolonged breathing of vapors and minimize skin contact Clean parts or fittings with dry cleaning solvent (SD), Type II or equivalent. Dry before lubricating. Dotted arrow shafts indicate lubrication on both sides of equipment. A dotted circle indicates a drain below. Relubricate all items found contaminated after fording or washing.

The lowest level of maintenance authorized to lubricate a point is indicated by one of the following symbols as appropriate: Operator/Crew (C) ; and Organizational Maintenance (O).

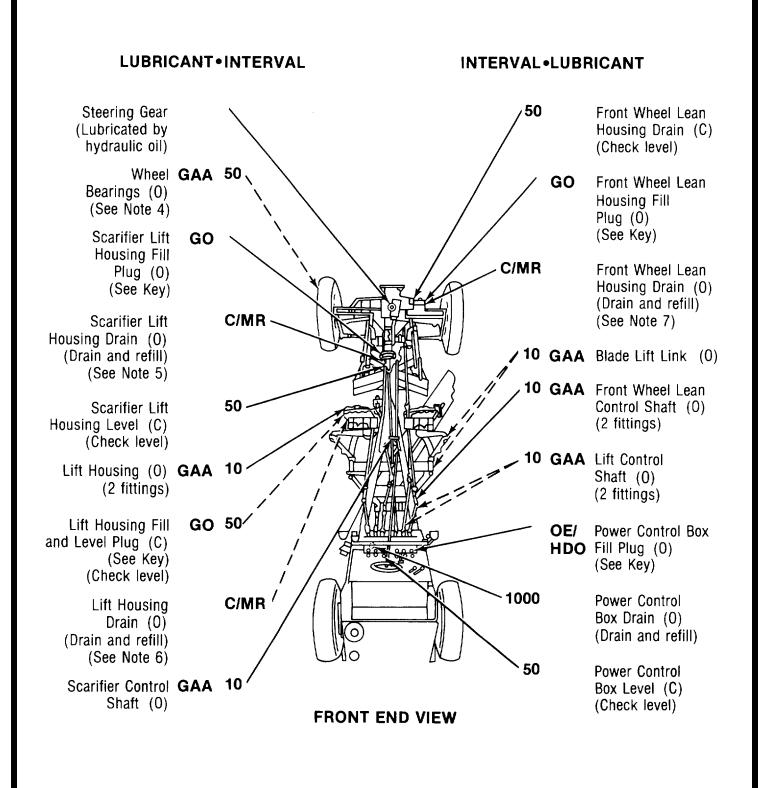
Reporting errors and recommending improvements.

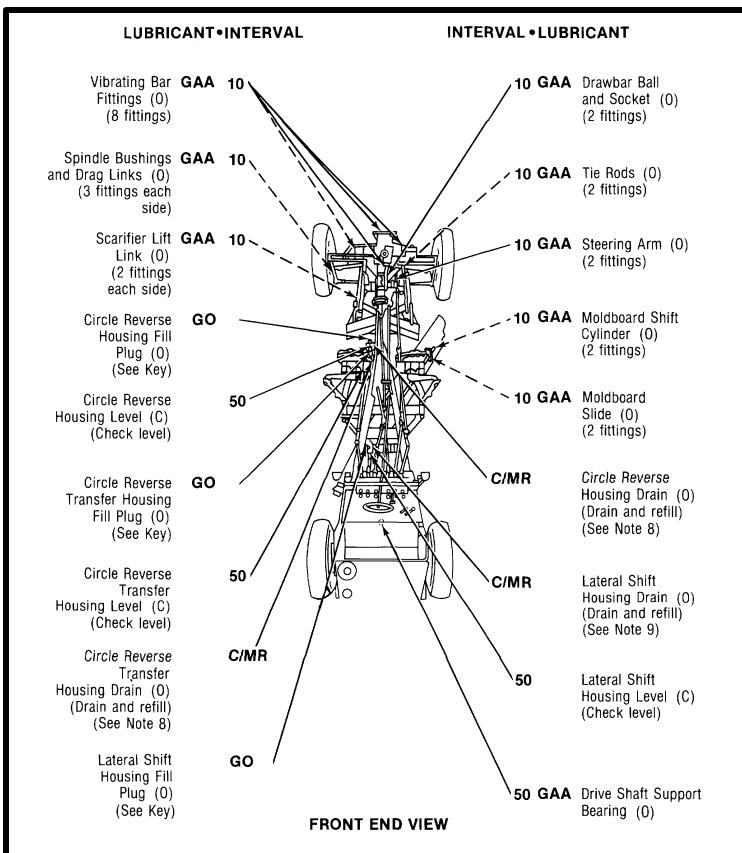
You can help improve this manual. If you find any mistakes, or if you know of a way to improve the procedures, please let us know. Mail your letter or DA Form 2028 (Recommended Changes to Publications and Blank Forms) direct to: Commander, US Army Tank-Automotive Command, ATTN: DRSTA-MB, Warren, MI 48090. A reply will be furnished to you.

\*The time specified is the time required to perform all services at the particular interval (on-condition or hard times).

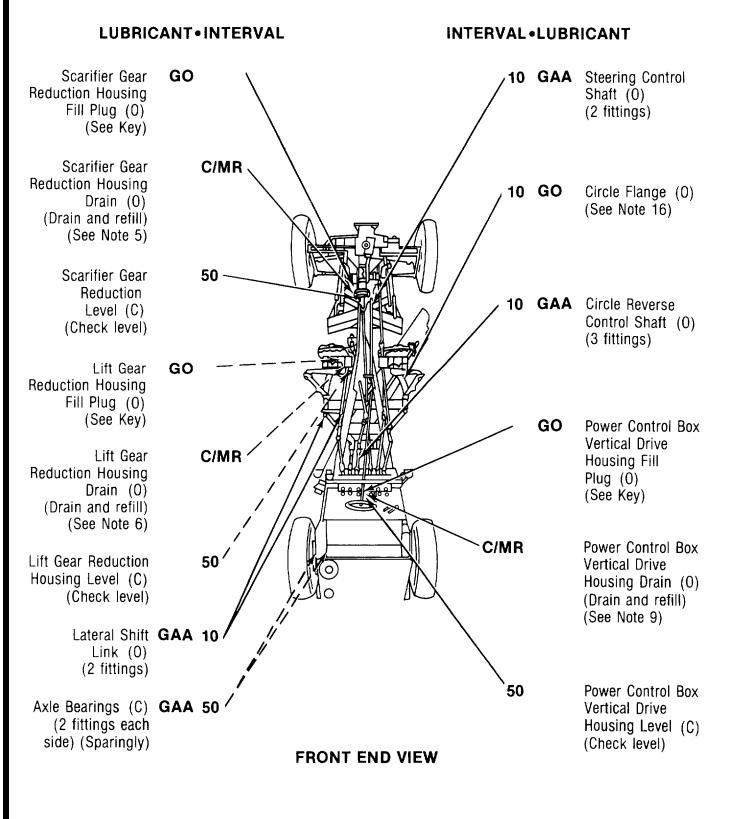
AN-HOURS	TOTAL MA	<b>*TOTAL MAN-HOURS*</b>		
MAN-HOURS	INTERVAL	MAN-HOURS	INTERVAL	
3.5	250	1.6	10	
1.0	500	.2	50	
3.0	1000	1.0	100	

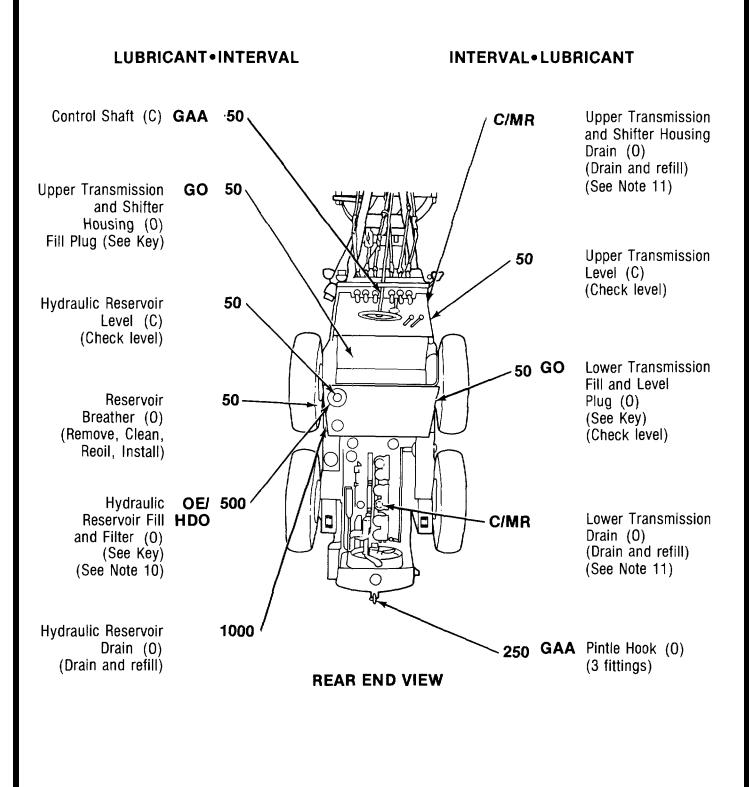
**CARD 1 OF 10** 



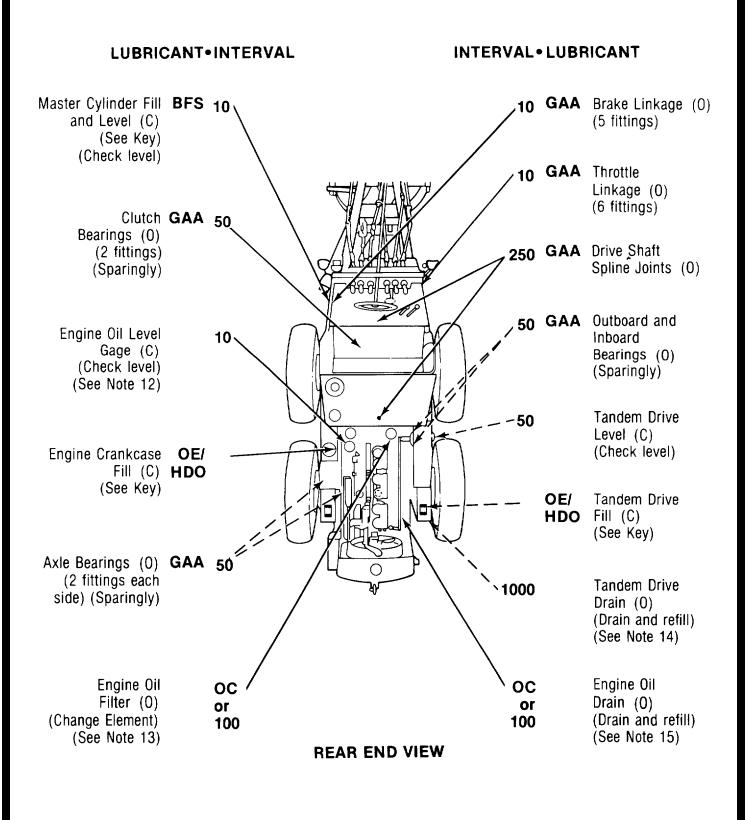


CARD 3 OF 10





CARD 5 OF 10



CARD 6 OF 20

			*- K	KEY -			
			EXPE	CTED TEMPERAT	URES		t
LUBI	RICANTS	CAPACITY	Above +15°F (Above -9°)	+ 40°F to -15° F (+ 4° to -26°)	+40°F to -65°F (+4° to -54°)		INTERVALS
C E	ubricating nternal ombustion ngine, Tac- cal Service		<b>OE/HDO</b> 30	<b>OE/HDO</b> 10			C/MR - Condition Monitor OC - On Condition (AOAP)
C	ubricating iil, Internal ombustion, rctic				OEA (See Note 2)		
Po No - El C - Po tro - Ta	il Can oints (See ote 3) ngine rankcase ower Con- ol Box andem rives	17 qts (16 L) 3 qts (2.83 L) 26 gts. ea (24.60 L)				For Arctic operation refer to FM 9-207	Intervals given are in hours of normal
Ta GO - Lu O	ydraulic ank ubricating il, Gear lultipurpose	16 qts. (13.3 L)	<b>GO</b> 85W/140	<b>GO</b> 80W/90	<b>GO</b> 75W	For Arctic ope	operation.
R H - Ci R Ti H - Li Li R H - Li S	ircle everse ousing ircle everse ransfer ousing ront Wheel ean Housing ateral Shift ousing ift Gear eduction ousing ift Housing carifier ear Reduction Housing	2 qts (2.89 L) 3/8 qt. (0.35 L) 1-1/2 qts. (1.42 L) 8 qts. (7.57 L) 1-1/2 qts. 1 qt. (0.946 L) 1/2 qt. (0.47 L)					

### LO 5-3805-237-12

*- KEY-						
		EXPECTED TEMPERATURES9-207				
LUBRICANTS	CAPACITY	Above +15°F (Above -9°)	+ 40°F to -15° F (+ 4° to -26°)	+40°F to -65°F (+4° to -54°)		INTERVALS
OE/ - Lubricating Oil, Gear Multipurpose - Scarifier Lift Housing - Power Box Vertical Drive Shaft Housing	12-1/2 qts. (11.83 L) 4 qts (3.78 L)	<b>GO</b> 85W/140	GO 80W/90	GO 75W	operation refer to FM -	C/MR - Condition Monitor OC - On Condition (AOAP) Intervals
<ul> <li>Upper Transmission</li> <li>Lower Transmission</li> </ul>	11 qts. (10.40 L) 50 qts. (47.73 L)					given are in hours
BFS - Brake, Fluid Silicone Automotive		ALL TEMPERATURES		For Arctic	of normal operation.	
- Master Cylinder	1-1/4 QTS. (1.18 L)					
GAA - Grease Auto- motive and Artillery		A	ALL TEMPERATURE	S		

\* See Note 7 for lubricant specification number.

## NOTES:

1. ARMY OIL ANALYSIS PROGRAM (AOAP). For Active Army units, obtain samples from engine every 50 hours of operation or 60 days (whichever comes first). Reserve and National Guard activities will use 50 hours or 120 days as the prescribed sample intervals. Reserve and National Guard equipment in frequent use during active training period will adhere to the schedule for Active Army units. As a minimum, one sample from each units' two week active training period will be submitted for each item of equipment. Send these samples to the nearest AOAP laboratory. Refer to TB 43-0210 for sampling instructions. When or if AOAP laboratory support is unavailable, hard time intervals will apply.

## NOTE

- Do not hold oil samples. Submit oil samples as soon as they have been taken.
- Seasonal oil changes will be made due to expected temperatures. (See Key.)

2. FOR OPERATION OF EQUIPMENT IN PROTRACTED COLD TEMPERATURES BELOW -15°F (-26°C). Remove lubricants prescribed in Key for temperatures above -15°F (-26°C). Relubricate with lubricants specified in Key for temperatures below -15°F (-26°C). If OEA lubricant is required

TA 220143

NOTES - CONTINUED:

to meet the temperature ranges prescribed in the Key, OEA lubricant is to be used in place of OE/HDO-10 lubricant for all temperature ranges where OE/HDO-10 is specified in the Key.

3. OIL CAN POINTS. Each 50 hours lubricate control linkage, pins and clevises, and all exposed adjusting threads with EO/HDO.

4. WHEEL BEARINGS. Each 1000 hours remove, clean, inspect, lubricate and assemble.

5. SCARIFIER LIFT HOUSING/SCARIFIER GEAR REDUCTION HOUSING. Check level each 50 hours. Change gear lubricant only when required by maintenance repair action, contamination by water, or other foreign material. After refill, operate for 5 minutes, check for leaks and bring oil level to fill plug opening.

6. LIFT HOUSING/LIFT GEAR REDUCTION HOUSING. Check level each 50 hours. Change gear lubricant only when required by maintenance repair action, contamination by water, or other foreign material. After refill, operate for 5 minutes, check for leaks and bring oil level to fill plug opening.

#### 7. FRONT WHEEL LEAN HOUSING.

Check level each 50 hours. Change gear lubricant only when required by maintenance repair action, contamination by water, or other foreign material. After refill, operate for five minutes, check for leaks and bring oil level to fill plug opening.

8. CIRCLE REVERSE HOUSING/CIRCLE REVERSE TRANSFER HOUSING. Check level each 50 hours. Change gear lubricant only when required by maintenance repair action, contamination by water, or other foreign material. After refill, operate for five minutes, check for leaks and bring oil level to fill plug opening. 9. LATERAL SHIFT HOUSING/POWER CONTROL BOX VERTICAL DRIVE HOUSING. Check level each 50 hours. Change gear lubricant only when required by maintenance repair action, contamination by water, or other foreign material. After refill, operate for 5 minutes, check for leaks and bring oil level to fill plug opening.

10. HYDRAULIC OIL FILTER. Each 500 hours, remove element, clean filter housing and install new element. After replacement, operate hydraulic system for 5 minutes, check for leaks, check level and bring to "FULL" mark.

11. LOWER TRANSMISSION/UPPER TRANSMISSION AND SHIFTER HOUSING. Check level each 50 hours. Change gear lubricant only when required by maintenance repair action, contamination by water, or other foreign material. After refill, operate for 5 minutes, check for leaks and bring oil level to fill plug opening.

12. ENGINE OIL LEVEL HOT OR COLD CHECK. Cold engine, oil level should be at high mark on dipstick. Hot engine, oil level must be between high and low marks on dipstick (allow to set 5 minutes before checking).

13. ENGINE OIL FILTER. Filter is to be replaced each time an engine oil change is directed by AOAP laboratory. After installing new filter element, fill crankcase, operate engine 5 minutes, check housing for leaks, check crankcase oil level and bring to full mark. When AOAP laboratory support is not available, install new filter element each 100 hours.

14. TANDEM DRIVES. Each 1000 hours drain tandems. Place tandems in uphill position and remove tandem level and drain plug.

15. ENGINE. Oil is to be changed each time an engine oil change is directed by

TA 220144

**CARD 9 OF 10** 

NOTES - CONTINUED:

AOAP laboratory. When AOAP laboratory support is not available, change oil each 100 hours.

16. CIRCLE FLANGE. Clean circle flange with a solution of OE/HDO and Diesel Fuel, mixed one quart (0.946 L) OE/HDO to one gallon (3.78 L) of Diesel Fuel. After cleaning, wipe dry and apply a light coat of GO with a clean rag or shop towel.

17. LUBRICANTS. The following is a list of lubricants with military symbols and applicable specification numbers.

OE/HDO	MIL-L-2104
GO	MIL-L-2105
GAA	MIL-G-10924
OEA	MIL-L-46167
BFS	MIL-B-46176
(SD), Type II	P-D-680

Copy of this Lubrication Order will remain with the equipment at all times, instructions contained herein are mandatory.

By order of the Secretary of the Army:

JOHN A. WICKHAM, JR. General, United States Army Chief of Staff

OFFICIAL:

ROBERT M. JOYCE Major General, United States Army The Adjutant General

DISTRIBUTION:

To be distributed in accordance with DA Form 12-25B, Operator and Organizational maintenance requirements for Graders.

☆ U.S. GOVERNMENT PRINTING OFFICE: 2000 O - 461-699 (10406)

LO 5-3805-237-12

This fine document...

Was brought to you by me:



# Liberated Manuals -- free army and government manuals

Why do I do it? I am tired of sleazy CD-ROM sellers, who take publicly available information, slap "watermarks" and other junk on it, and sell it. Those masters of search engine manipulation make sure that their sites that sell free information, come up first in search engines. They did not create it... They did not even scan it... Why should they get your money? Why are not letting you give those free manuals to your friends?

I am setting this document FREE. This document was made by the US Government and is NOT protected by Copyright. Feel free to share, republish, sell and so on.

I am not asking you for donations, fees or handouts. If you can, please provide a link to liberatedmanuals.com, so that free manuals come up first in search engines:

<A HREF=<u>http://www.liberatedmanuals.com/</u>>Free Military and Government Manuals</A>

Sincerely
 Igor Chudov
 http://igor.chudov.com/